



# **The Weblate Manual**

*Hedhje Në Qarkullim 4.16.4*

**Michal Čihař**

16 mar, 2023

<b>1</b>	<b>Dokumentime përdoruesi</b>	<b>1</b>
1.1	Gjëra elementare Weblate	1
1.2	Regjistrim dhe profil përdoruesi	1
1.3	Përkthim duke përdorur Weblate-in	10
1.4	Shkarkim dhe ngarkim përkthimesh	20
1.5	Fjalorth	23
1.6	Checks and fixups	26
1.7	Kërkim	58
1.8	Rrjedha pune përkthimi	63
1.9	Pyetje të Bëra Rëndom	67
1.10	Formate të mbuluar kartelash	75
1.11	Integrim kontrolli versioni	98
1.12	Weblate's REST API	105
1.13	Klient Weblate	154
1.14	API Python e Weblate-it	159
<b>2</b>	<b>Dokumentime përgjegjësi</b>	<b>161</b>
2.1	Udhëzime formësimi	161
2.2	Sendërtime Weblate	228
2.3	Upgrading Weblate	229
2.4	Kopjeruajtje dhe zhvendosje e Weblate	237
2.5	Mirëfilltësim	244
2.6	Kontroll hyrjesh	255
2.7	Projekte përkthimi	264
2.8	Language definitions	281
2.9	Përkthim në vazhdimësi	284
2.10	Licencim përkthimesh	293
2.11	Procesi i përkthimit	294
2.12	Checks and fixups	300
2.13	Configuring automatic suggestions	310
2.14	Shtesa	321
2.15	Kujtesë Përkthimesh	339
2.16	Formësim	341
2.17	Sample configuration	367
2.18	Management commands	383
2.19	Lajmërimi	394
2.20	Lista Përbërësish	397
2.21	Optional Weblate modules	398
2.22	Përshtatje e Weblate-it	403
2.23	Ndërfaqe administrimi	405
2.24	Getting support for Weblate	414

2.25	Dokumente ligjore . . . . .	417
<b>3</b>	<b>Dokumentime kontribuesi</b>	<b>419</b>
3.1	Dhënie ndihmese te Weblate . . . . .	419
3.2	Starting contributing code to Weblate . . . . .	421
3.3	Kod burim i Weblate-it . . . . .	425
3.4	Diagnostikim Weblate-i . . . . .	426
3.5	Gjërat e brendshme të Weblate-it . . . . .	428
3.6	Developing add-ons . . . . .	429
3.7	Pjesa e dukshme e Weblate-it . . . . .	431
3.8	Njoftim problemesh në Weblate . . . . .	432
3.9	Weblate testsuite and continuous integration . . . . .	432
3.10	Skema të dhënash . . . . .	434
3.11	Releasing Weblate . . . . .	438
3.12	Security and privacy . . . . .	439
3.13	Contributing to Weblate modules . . . . .	440
3.14	Rreth Weblate-it . . . . .	441
3.15	Licencë . . . . .	441
<b>4</b>	<b>Historik Ndryshimesh</b>	<b>442</b>
4.1	Weblate 4.16.4 . . . . .	442
4.2	Weblate 4.16.3 . . . . .	442
4.3	Weblate 4.16.2 . . . . .	442
4.4	Weblate 4.16.1 . . . . .	443
4.5	Weblate 4.16 . . . . .	443
4.6	Weblate 4.15.2 . . . . .	443
4.7	Weblate 4.15.1 . . . . .	443
4.8	Weblate 4.15 . . . . .	444
4.9	Weblate 4.14.2 . . . . .	444
4.10	Weblate 4.14.1 . . . . .	445
4.11	Weblate 4.14 . . . . .	445
4.12	Weblate 4.13.1 . . . . .	446
4.13	Weblate 4.13 . . . . .	446
4.14	Weblate 4.12.2 . . . . .	447
4.15	Weblate 4.12.1 . . . . .	447
4.16	Weblate 4.12 . . . . .	447
4.17	Weblate 4.11.2 . . . . .	448
4.18	Weblate 4.11.1 . . . . .	448
4.19	Weblate 4.11 . . . . .	448
4.20	Weblate 4.10.1 . . . . .	449
4.21	Weblate 4.10 . . . . .	449
4.22	Weblate 4.9.1 . . . . .	450
4.23	Weblate 4.9 . . . . .	450
4.24	Weblate 4.8.1 . . . . .	451
4.25	Weblate 4.8 . . . . .	451
4.26	Weblate 4.7.2 . . . . .	452
4.27	Weblate 4.7.1 . . . . .	452
4.28	Weblate 4.7 . . . . .	452
4.29	Weblate 4.6.2 . . . . .	453
4.30	Weblate 4.6.1 . . . . .	453
4.31	Weblate 4.6 . . . . .	453
4.32	Weblate 4.5.3 . . . . .	454
4.33	Weblate 4.5.2 . . . . .	454
4.34	Weblate 4.5.1 . . . . .	455
4.35	Weblate 4.5 . . . . .	455
4.36	Weblate 4.4.2 . . . . .	456
4.37	Weblate 4.4.1 . . . . .	456
4.38	Weblate 4.4 . . . . .	456

4.39	Weblate 4.3.2 . . . . .	457
4.40	Weblate 4.3.1 . . . . .	458
4.41	Weblate 4.3 . . . . .	458
4.42	Weblate 4.2.2 . . . . .	459
4.43	Weblate 4.2.1 . . . . .	459
4.44	Weblate 4.2 . . . . .	459
4.45	Weblate 4.1.1 . . . . .	460
4.46	Weblate 4.1 . . . . .	460
4.47	Weblate 4.0.4 . . . . .	462
4.48	Weblate 4.0.3 . . . . .	462
4.49	Weblate 4.0.2 . . . . .	462
4.50	Weblate 4.0.1 . . . . .	463
4.51	Weblate 4.0 . . . . .	463
4.52	Weblate 3.x series . . . . .	464
4.53	Weblate 2.x series . . . . .	475
4.54	Serial Weblate 1.x . . . . .	486
4.55	Weblate 0.x series . . . . .	490
<b>Tregues Modulesh Python</b>		<b>494</b>
<b>HTTP Routing Table</b>		<b>495</b>
<b>Tregues</b>		<b>498</b>

## 1.1 Gjëra elementare Weblate

### 1.1.1 Project and component structure

In Weblate translations are organized into projects and components. Each project can contain number of components and those contain translations into individual languages. The component corresponds to one translatable file (for example *GNU gettext* or *Burime vargjesë Android*). The projects are there to help you organize component into logical sets (for example to group all translations used within one application).

Internally, each project has translations to common strings propagated across other components within it by default. This lightens the burden of repetitive and multi version translation. The translation propagation can be disabled per *Component configuration* using *Lejo përhapje përkthimesh* in case the translations should diverge.

**Shihni edhe:**

`../devel/integration`

## 1.2 Regjistrim dhe profil përdoruesi

### 1.2.1 Regjistrim

Everybody can browse projects, view translations or suggest translations by default. Only registered users are allowed to actually save changes, and are credited for every translation made.

You can register by following a few simple steps:

1. Plotësoni formularin e regjistrimit me të dhënat tuaja.
2. Activate registration by following the link in the e-mail you receive.
3. Optionally adjust your profile to choose which languages you know.

## 1.2.2 Pult

When you sign in, you will see an overview of projects and components, as well as their respective translation progression.

Të reja në versionin 2.5.

Components of projects you are watching are shown by default, and cross-referenced with your preferred languages.

**Ndihmëz:** You can switch to different views using the navigation tabs.

The screenshot shows the Weblate web interface. At the top is a dark navigation bar with the Weblate logo and links to Dashboard, Projects, Languages, and Checks. Below this is a user profile section with a 'Your profile' link and a row of tabs: Languages, Preferences (active), Notifications, Account, Profile, Teams, Licenses, Audit log, and API access. The main content area is titled 'Preferences' and contains several settings:

- ☐ Hide completed translations on the dashboard
- Translation editor mode**: A dropdown menu set to 'Full editor'.
- Zen editor mode**: A dropdown menu set to 'Top to bottom'.
- Number of nearby strings**: A text input field containing '15'. Below it, a note says: 'Number of nearby strings to show in each direction in the full editor.'
- ☒ Show secondary translations in the Zen mode
- ☐ Hide source if a secondary translation exists
- Editor link**: A text input field. Below it, a note says: 'Enter a custom URL to be used as link to the source code. You can use {{branch}} for branch, {{filename}} and {{line}} as filename and line placeholders.'
- Special characters**: A text input field. Below it, a note says: 'You can specify additional special visual keyboard characters to be shown while translating. It can be useful for characters you use frequently, but are hard to type on your keyboard.'
- Default dashboard view**: Two radio buttons, with 'Watched translations' selected and 'Suggested translations' unselected.

At the bottom of the preferences section is a 'Save' button.

Powered by Weblate 4.16 About Weblate Legal Contact Documentation Donate to Weblate

Menuja ka këto mundësi:

- *Projects > Browse all projects* in the main menu showing translation status for each project on the Weblate instance.
- Selecting a language in the main menu *Languages* will show translation status of all projects, filtered by one of your primary languages.
- *Watched translations* in the Dashboard will show translation status of only those projects you are watching, filtered by your primary languages.

In addition, the drop-down can also show any number of *component lists*, sets of project components preconfigured by the Weblate administrator, see [Lista Përbërësish](#).

You can configure your personal default dashboard view in the *Preferences* section of your user profile settings.

---

**Shënim:** When Weblate is configured for a single project using `SINGLE_PROJECT` in the `settings.py` file (see *Formësim*), the dashboard will not be shown, as the user will be redirected to a single project or component instead.

---

### 1.2.3 Profil përdoruesi

The user profile is accessible by clicking your user icon in the top-right of the top menu, then the *Settings* menu.

The user profile contains your preferences. Name and e-mail address is used in VCS commits, so keep this info accurate.

---

**Shënim:** All language selections only offer currently translated languages.

---

---

**Ndihmëz:** Request or add other languages you want to translate by clicking the button to make them available too.

---

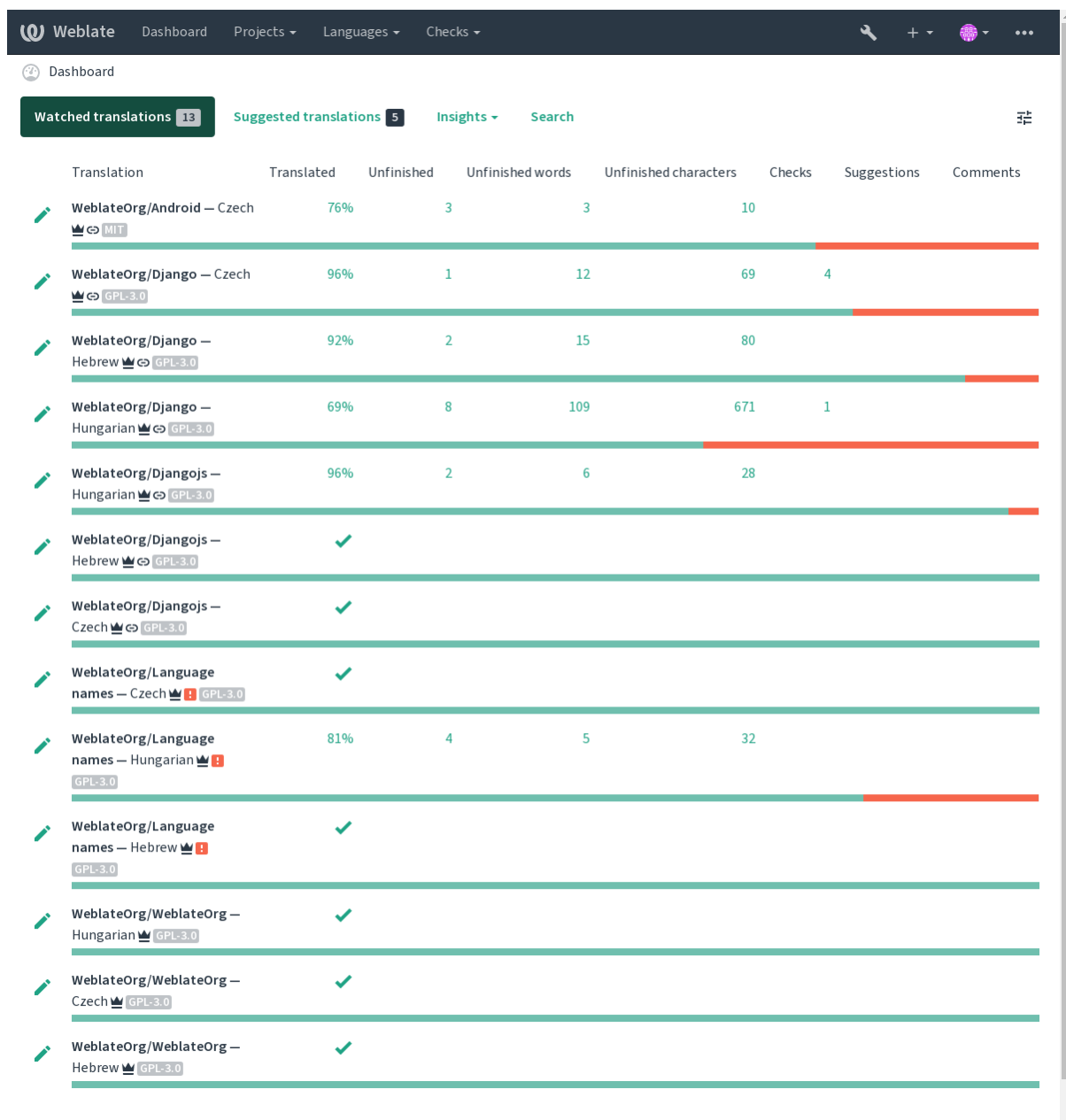
## Gjuhë

### 1.2.4 Interface language

Choose the language you want to display the UI in.

### Gjuhë të përkthyer

Choose which languages you prefer to translate, and they will be offered on the main page of watched projects, so that you have easier access to these all translations in each of those languages.



Translation	Translated	Unfinished	Unfinished words	Unfinished characters	Checks	Suggestions	Comments
WeblateOrg/Android — Czech  MIT	76%	3	3	10			
WeblateOrg/Django — Czech  GPL-3.0	96%	1	12	69	4		
WeblateOrg/Django — Hebrew  GPL-3.0	92%	2	15	80			
WeblateOrg/Django — Hungarian  GPL-3.0	69%	8	109	671	1		
WeblateOrg/Djangojs — Hungarian  GPL-3.0	96%	2	6	28			
WeblateOrg/Djangojs — Hebrew  GPL-3.0	✓						
WeblateOrg/Djangojs — Czech  GPL-3.0	✓						
WeblateOrg/Language names — Czech  GPL-3.0	✓						
WeblateOrg/Language names — Hungarian  GPL-3.0	81%	4	5	32			
WeblateOrg/Language names — Hebrew  GPL-3.0	✓						
WeblateOrg/WebplateOrg — Hungarian  GPL-3.0	✓						
WeblateOrg/WebplateOrg — Czech  GPL-3.0	✓						
WeblateOrg/WebplateOrg — Hebrew  GPL-3.0	✓						

## Gjuhë dytësore

You can define which secondary languages are shown to you as a guide while translating. An example can be seen in the following image, where the Hebrew language is shown as secondarily:



The screenshot shows the Weblate web interface. At the top, there's a navigation bar with 'Weblate', 'Dashboard', 'Projects', 'Languages', and 'Checks'. Below it, the breadcrumb 'WeblateOrg / Django / Czech / Translate' is visible. The main area is divided into a 'Translation' panel on the left and a sidebar on the right. The 'Translation' panel shows the source string 'קבצים' (Files) in Hebrew and the target string 'Soubory' in Czech. It includes buttons for 'Save and continue', 'Save and stay', 'Suggest', and 'Skip'. The sidebar contains a 'Glossary' section, 'String information' (including screenshot context, explanation, labels, flags, source string location, string age, and translation file), and a table of 'Nearby strings'.

Language	Target string
Hebrew	קבצים
Hungarian	Fájlok
English	Files

## 1.2.5 Parapëlqime

### Pamje parazgjedhje e pultit

On the *Preferences* tab, you can pick which of the available dashboard views to present by default. If you pick the *Component list*, you have to select which component list will be displayed from the *Default component list* drop-down.

#### Shihni edhe:

[Lista Përbërësish](#)

### Lidhje përpunuesi

A source code link is shown in the web-browser configured in the *Component configuration* by default.

**Ndihmëz:** By setting the *Editor link*, you use your local editor to open the VCS source code file of translated strings. You can use *Template markup*.

Usually something like `editor://open/?file={{filename}}&line={{line}}` is a good option.

#### Shihni edhe:

You can find more info on registering custom URL protocols for the editor in the [Nette documentation](#).

## 1.2. Regjistrim dhe profil përdoruesi

## Shenja speciale

Additional special characters to include in the *Tastierë pamore*.

### 1.2.6 Njoftime

Subscribe to various notifications from the *Notifications* tab. Notifications for selected events on watched or administered projects will be sent to you per e-mail.

Some of the notifications are sent only for events in your languages (for example about new strings to translate), while some trigger at component level (for example merge errors). These two groups of notifications are visually separated in the settings.

You can toggle notifications for watched projects and administered projects and it can be further tweaked (or muted) per project and component. Visit the component overview page and select appropriate choice from the *Watching* menu.

In case *Automatically watch projects on contribution* is enabled you will automatically start watching projects upon translating a string. The default value depends on *DEFAULT\_AUTO\_WATCH*.

---

**Shënim:** S'do të merrni njoftime për veprimet tuaja.

---

---

**Ndihmëz:** Sending out notifications is limited, you will not receive more than 1000 e-mails per day. Any further notifications for you will be discarded.

---

Web

late

Dashboard

Projects ▾

Languages ▾

Checks ▾

+

Your profile

Languages

Preferences

Notifications

Account

Profile

Teams

Licenses

Audit log

API access

Watched projects

☒ Automatically watch projects on contribution

Whenever you translate a string in a project, you will start watching it.

Watched projects

Search...

Available:

WeblateOrg

Chosen:

WeblateOrg

You can receive notifications for watched projects and they are shown on the dashboard by default.

Add all projects you want to translate to see them as watched projects on the dashboard.

Save

Notification settings

Other projects

Watched projects

Managed projects

Component wide notifications

You will receive a notification for every such event in your watched projects.

Repository failure

Do not notify

Repository operation

Do not notify

Component locking

Do not notify

Changed license

Do not notify

Parse error

Do not notify

Comment on own translation

Instant notification

Mentioned in comment

Instant notification

New language

Do not notify

New translation component

Do not notify

New announcement

Instant notification

New alert

Do not notify

Translation notifications

You will only receive these notifications for your translated languages in your watched projects.

New string

Do not notify

New contributor

Do not notify

New suggestion

Do not notify

New comment

Do not notify

Changed string

Do not notify

Translated string

Do not notify

Approved string

Do not notify

Pending suggestions

Do not notify

Unfinished strings

Do not notify

Save

Powered by [Weblate 4.16](#) [About Weblate](#) [Legal](#) [Contact](#) [Documentation](#) [Donate to Weblate](#)

## 1.2.7 Llogari

The *Account* tab lets you set up basic account details, connect various services you can use to sign in into Weblate, completely remove your account, or download your user data (see *Eksportim të dhënash përdoruesi në Weblate*).

---

**Shënim:** The list of services depends on your Weblate configuration, but can be made to include popular sites such as GitLab, GitHub, Google, Facebook, or Bitbucket or other OAuth 2.0 providers.

---

Weblate

Dashboard

Projects ▾

Languages ▾

Checks ▾

+

▾

▾

...

Your profile

Languages

Preferences

Notifications

Account

Profile

Teams

Licenses

Audit log

API access

Account

Username

testuser

Username may only contain letters, numbers or the following characters: @ . + - \_

Full name

Weblate Test

E-mail

weblate@example.org

You can add another e-mail address below.

Commit e-mail

Use account e-mail address

Save

Current user identities

Identity	User ID	Action
 Password	testuser	Change password
 E-mail	weblate@example.org	Disconnect
 Google	weblate@example.org	Disconnect
 GitHub	123456	Disconnect
 Bitbucket	weblate	Disconnect

Add new association

 E-mail

Removal

Account removal deletes all your private data.

Remove my account

User data

You can download all your private data.

Download user data

Powered by Weblate 4.16 About Weblate Legal Contact Documentation Donate to Weblate

### 1.2.8 Profil

Krejt fushat në këtë faqe janë opsionale dhe mund të fshihen kur të doni, dhe duke i plotësuar, na jepni pranimin për t'i ndarë këto të dhëna me të tjerë kudo ku shfaqet profili juaj i përdoruesit.

The private commit e-mail will be used instead of your account e-mail in version control commits. Use this to avoid leaking your real e-mail there. Be aware that using different e-mail can disconnect your contributions on other servers (for example your contributions will no longer link to your profile on GitHub). The private e-mail can be turned on site-wide using `PRIVATE_COMMIT_EMAIL_OPT_IN`.

Avatar can be shown for each user (depending on `ENABLE_AVATARS`). These images are obtained using <https://gravatar.com/>.

### 1.2.9 Licenca

#### 1.2.10 Përdorim API

You can get or reset your API access token here.

#### 1.2.11 Auditim regjistri

Audit log keeps track of the actions performed with your account. It logs IP address and browser for every important action with your account. The critical actions also trigger a notification to a primary e-mail address.

**Shihni edhe:**

*Running behind reverse proxy*

## 1.3 Përkthim duke përdorur Weblate-in

Thank you for interest in translating using Weblate. Projects can either be set up for direct translation, or by way of accepting suggestions made by users without accounts.

Përgjithësisht, ka dy mënyra përkthimi:

- Projekti pranon përkthime të drejtpërdrejta
- The project only accepts suggestions, which are automatically validated once a defined number of votes is reached

Please see *Rrjedha pune përkthimi* for more info on translation workflow.

Mundësi për dukshmëri projekti përkthimi:

- Publicly visible
- Visible only to a certain group of translators

**Shihni edhe:**

*Kontroll hyrjesh, Rrjedha pune përkthimi*

### 1.3.1 Projekte përkthimi

Translation projects hold related components; resources for the same software, book, or project.

The screenshot shows the Weblate dashboard for the 'WeblateOrg' project. The top navigation bar includes 'Dashboard', 'Projects', 'Languages', and 'Checks'. The main section is titled 'Components' and lists three components: 'Android' (79% translated, 30 unfinished words, 3 checks), 'Language names' (95% translated, 4 unfinished words, 5 checks), and 'Glossary' (100% translated, 0 unfinished words, 0 checks). Each component has a progress bar indicating the translation status. A button 'Add new translation component' is visible at the bottom. The footer mentions 'Powered by Weblate 4.16' and provides links for 'About Weblate', 'Legal', 'Contact', 'Documentation', and 'Donate to Weblate'.

Component	Translated	Unfinished	Unfinished words	Checks	Suggestions	Comments
Android	79%	30	30	3		
Language names	95%	4	5			
Glossary	100%	0	0	0		

### 1.3.2 Lidhje përkthimi

Having navigated to a component, a set of links lead to its actual translation. The translation is further divided into individual checks, like *Untranslated strings* or *Unfinished strings*. If the whole project is translated, without error, *All strings* is still available. Alternatively you can use the search field to find a specific string or term.

🔍 Weblate

Dashboard

Projects ▾

Languages ▾

Checks ▾

🔧

+

🌐

⋮

🏠 WeblateOrg

/ Django

/ Czech

translated 96%

Overview

Info

Search

Insights ▾

Files ▾

Tools ▾

Manage ▾

Share ▾

👁 Watching ▾

Translation status

26 Strings

96%

185 Words

93%

Browse

Translate

Strings status

26

All strings — 185 words

Browse

Translate

Zen

25

Translated strings — 173 words

Browse

Translate

Zen

1

Unfinished strings — 12 words

Browse

Translate

Zen

1

Untranslated strings — 12 words

Browse

Translate

Zen

1

Unfinished strings without suggestions — 12 words

Browse

Translate

Zen

3

Strings with any failing checks — 11 words

Browse

Translate

Zen

3

Translated strings with any failing checks — 11 words

Browse

Translate

Zen

1

Failing check: Unchanged translation — 4 words

Browse

Translate

Zen

1

Failing check: Mismatched full stop — 4 words

Browse

Translate

Zen

1

Failing check: Python format — 3 words

Browse

Translate

Zen

Other components

Component	Translated	Unfinished	Unfinished words	Unfinished characters	Checks	Suggestions	Comments
Android  MIT	76%	3	3	10			
Language names  GPL-3.0	✓						
Glossary WeblateOrg  GPL-3.0	✓						
Djangojs  GPL-3.0	✓						

Browse all components

Powered by Weblate 4.16

About Weblate

Legal

Contact

Documentation

Donate to Weblate

1.3.3 Sugjerime

**Shënim:** Actual permissions might vary depending on your Weblate configuration.

Anonymous users can only (by default) forward suggestions. Doing so is still available to signed-in users, in cases where uncertainty about the translation arises, prompting other translators to review it.

The suggestions are scanned on a daily basis to remove duplicates and suggestions matching the current translation.

12

Kapitulli 1. Dokumentime përdoruesi



### 1.3.4 Komente

Three types of comments can be posted: for translations, source strings, or to report source string bugs when this functionality is turned on using *Aktivizo shqyrtime burimi*. Choose the one suitable to topic you want to discuss. Source string comments are in any event good for providing feedback on the original string, for example that it should be rephrased or to ask questions about it.

You can use Markdown syntax in all comments and mention other users using `@mention`.

**Shihni edhe:**

report-source, *Shqyrtim vargresh burim*, *Aktivizo shqyrtime burimi*

### 1.3.5 Variante

Variants are used to group different length variants of the string. The frontend of your project can then use different strings depending on the screen or window size.

**Shihni edhe:**

variants, *Variante*

### 1.3.6 Etiketa

Labels are used to categorize strings within a project to further customize the localization workflow (for example to define categories of strings).

Following labels are used by Weblate:

**Përkthyer në mënyrë të automatizuar**

String was translated using *Përkthim i automatizuar*.

**Burimi lyp shqyrtim**

String was marked for review using *Shqyrtim vargresh burim*.

**Shihni edhe:**

labels

### 1.3.7 Translating

On the translation page, the source string and an editing area for its translation are shown. Should the translation be plural, multiple source strings and editing areas are shown, each described and labeled in the amount of plural forms the translated language has.

All special whitespace characters are underlined in red and indicated with grey symbols. More than one subsequent space is also underlined in red to alert the translator to a potential formatting issue.

Various bits of extra info can be shown on this page, most of which coming from the project source code (like context, comments or where the message is being used). Translation fields for any secondary languages translators select in the preferences will be shown (see *Gjuhë dytësore*) above the source string.

Below the translation, translators will find suggestion made by others, to be accepted (✓), accepted with changes (⇒), or deleted (🗑).

## Shumësa

Words changing form to account of their numeric designation are called plurals. Each language has its own definition of plurals. English, for example, supports one. In the singular definition of for example «car», implicitly one car is referenced, in the plural definition, «cars» two or more cars are referenced (or the concept of cars as a noun). Languages like for example Czech or Arabic have more plurals and also their rules for plurals are different.

Weblate has full support for each of these forms, in each respective language (by translating every plural separately). The number of fields and how it is in turn used in the translated application or project depends on the configured plural formula. Weblate shows the basic info, and the [Language Plural Rules](#) by the Unicode Consortium is a more detailed description.

### Shihni edhe:

#### Formulë shumësi

The screenshot displays the Weblate web interface for a project named 'Django' in the 'Czech' language. The main area shows the translation of a string with the English source '%(count)s word'. The Czech translation is shown for three plural forms: 'One' (slovo), 'Few' (slova), and 'Many' (slov). The plural formula is defined as  $(n==1) ? 0 : (n>2 \ \&\& \ n<=4) ? 1 : 2$ . The interface includes buttons for 'Save and continue', 'Save and stay', 'Suggest', and 'Skip'. The right sidebar provides additional context, including a 'Glossary' section and 'String information' such as 'Screenshot context', 'Explanation', 'Labels', 'Flags', 'Source string location', 'String age', 'Source string age', and 'Translation file'. At the bottom, there is a 'New comment' section for users to provide feedback or discuss the translation.

## Alternative translations

Të reja në versionin 4.13.

**Shënim:** This is currently only supported with *Multivalue CSV file*.

With some formats, it is possible to have more translations for a single string. You can add more alternative translations using the *Tools* menu. Any blank alternative translations will be automatically removed upon saving.

## Shkurtore tastiere

Ndryshuar në versionin 2.18: The keyboard shortcuts have been revamped in 2.18 to less likely collide with browser or system defaults.

Gjatë përkthimit mund të përdoren shkurtoret vijuese të tastierës:

Keyboard shortcut	Përshkrim
Alt+Home	Navigate to first translation in current search.
Alt+End	Navigate to last translation in current search.
Alt+PageUp or Ctrl+↑ or Alt+↑ or Cmd+↑	Navigate to previous translation in current search.
Alt+PageDown or Ctrl+↓ or Alt+↓ or Cmd+↓	Navigate to next translation in current search.
Ctrl+Enter or Cmd+Enter	Submit current form; this is same as pressing <i>Save and continue</i> while editing translation.
Ctrl+Shift+Enter or Cmd+Shift+Enter	Unmark translation as needing edit and submit it.
Alt+Enter or Option+Enter	Submit the string as a suggestion; this is same as pressing <i>Suggest</i> while editing translation.
Ctrl+E or Cmd+E	Fokuso përpunues përkthimesh.
Ctrl+U or Cmd+U	Fokuso përpunues komentesh.
Ctrl+M or Cmd+M	Shows <i>Automatic suggestions</i> tab, see <i>Sugjerime të automatizuara</i> .
Ctrl+1 to Ctrl+9 or Cmd+1 to Cmd+9	Copies placeable of given number from source string.
Ctrl+M+1 to 9 or Cmd+M+1 to 9	Copy the machine translation of given number to current translation.
Ctrl+I+1 to 9 or Cmd+I+1 to 9	Ignore one item in the list of failing checks.
Ctrl+J or Cmd+J	Shows the <i>Nearby strings</i> tab.
Ctrl+S or Cmd+S	Focus search field.
Ctrl+O or Cmd+O	Copy source string.
Ctrl+Y or Cmd+Y	Toggle the <i>Needs editing</i> checkbox.

## Tastierë pamore

A small visual keyboard row is shown just above the translation field. This can be useful to keep local punctuation in mind (as the row is local to each language), or have characters otherwise hard to type handy.

The shown symbols factor into three categories:

- User configured *Shenja speciale* defined in the *Profil përdoruesi*
- Per-language characters provided by Weblate (e.g. quotes or RTL specific characters)
- Characters configured using *SPECIAL\_CHARS*

The screenshot displays the Weblate web interface for translating a string from English to Hebrew. The top navigation bar includes links for Dashboard, Projects, Languages, and Checks. The breadcrumb trail indicates the current path: WeblateOrg / Django / Hebrew / Translate. The main translation area shows the 'Hebrew' language selected, with a visual keyboard row above the input field. The keyboard includes symbols for punctuation, formatting, and RTL/LTR toggles. Below the keyboard are buttons for 'Save and continue', 'Save and stay', 'Suggest', and 'Skip'. To the right, the 'Glossary' section shows no related strings found. The 'String information' sidebar provides details about the current string, including its location in the source code, its age, and the translation file. At the bottom, the 'Nearby strings' section shows a table of related strings for Czech, Hungarian, and English.

## Kontekst përkthimi

This contextual description provides related info about the current string.

### Atributë vargu

Things like message ID, context (`msgctxt`) or location in source code.

### Foto ekrani

Screenshots can be uploaded to Weblate to better inform translators of where and how the string is used, see *Visual context for strings*.

### Vargje atypari

Displays neighbouring messages from the translation file. These are usually also used in a similar context and prove useful in keeping the translation consistent.

**Hasje të tjera**

In case a message appears in multiple places (e.g. multiple components), this tab shows all of them if they are found to be inconsistent (see *Jo i njëtrajtshëm*). You can choose which one to use.

**Kujtesë përkthimesh**

Look at similar strings translated in past, see *Kujtesë Përkthimesh*.

**Fjalorth**

Displays terms from the project glossary used in the current message.

**Ndryshime së fundi**

List of people whom have changed this message recently using Weblate.

**Projekt**

Project info like instructions for translators, or a directory or link to the string in the version control system repository the project uses.

If you want direct links, the translation format has to support it.

**Historik përkthimi**

Every change is by default (unless turned off in component settings) saved in the database, and can be reverted. Optionally one can still also revert anything in the underlying version control system.

**Gjatësie vargu të përkthyer**

Weblate can limit the length of a translation in several ways to ensure the translated string is not too long:

- The default limitation for translation is ten times longer than the source string. This can be turned off by *LIMIT\_TRANSLATION\_LENGTH\_BY\_SOURCE\_LENGTH*. In case you are hitting this, it might be also caused by a monolingual translation erroneously set up as bilingual one, making Weblate mistaking the translation key for the actual source string. See *Formate dygjuhësh dhe njëgjuhësh* for more info.
- Maximal length in characters defined by translation file or flag, see *Gjatësi maksimum e përkthimit*.
- Maximal rendered size in pixels defined by flags, see *Madhësi maksimum e përkthimit*.

**1.3.8 Sugjerime të automatizuara**

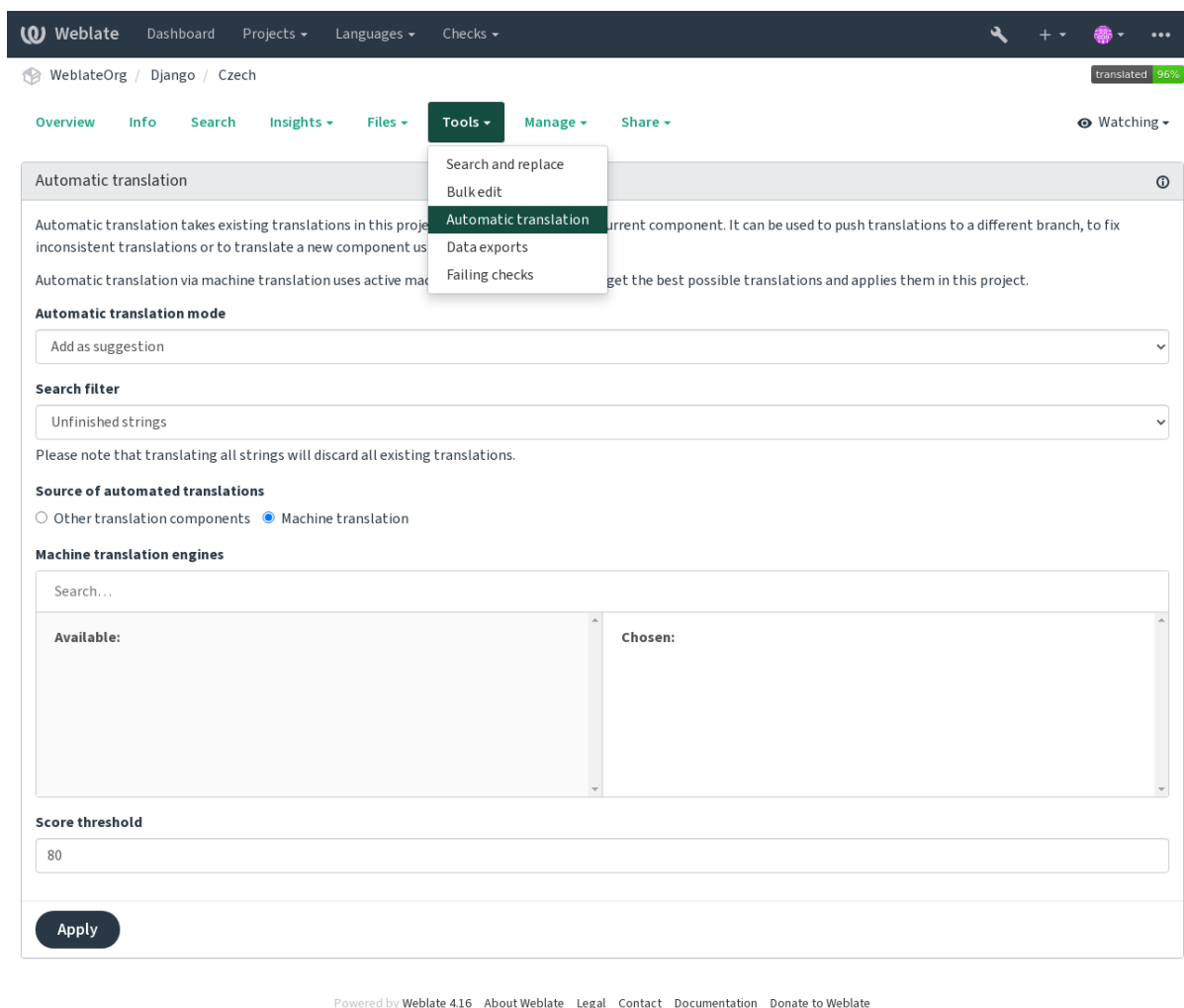
Based on configuration and your translated language, Weblate provides suggestions from several machine translation tools and *Kujtesë Përkthimesh*. All machine translations are available in a single tab of each translation page.

**Shihni edhe:**

You can find the list of supported tools in *Configuring automatic suggestions*.

**1.3.9 Përkthim i automatizuar**

You can use automatic translation to bootstrap translation based on external sources. This tool is called *Automatic translation* accessible in the *Tools* menu, once you have selected a component and a language:



Two modes of operation are possible:

- Using other Weblate components as a source for translations.
- Using selected machine translation services with translations above a certain quality threshold.

You can also choose which strings are to be auto-translated.

**Sinjalizim:** Be mindful that this will overwrite existing translations if employed with wide filters such as *All strings*.

Useful in several situations like consolidating translation between different components (for example the application and its website) or when bootstrapping a translation for a new component using existing translations (translation memory).

The automatically translated strings are labelled *Automatically translated*.

### Shihni edhe:

*Keeping translations same across components*

### 1.3.10 Rate limiting

To avoid abuse of the interface, rate limiting is applied to several operations like searching, sending contact forms or translating. If affected by it, you are blocked for a certain period until you can perform the operation again.

Default limits and fine-tuning is described in the administrative manual, see [Rate limiting](#).

### 1.3.11 Kërkoni dhe zëvendësoni

Change terminology effectively or perform bulk fixing of the strings using *Search and replace* in the *Tools* menu.

---

**Ndihmëz:** Mos u bëni merak për ngatërrim vargjesh. Ky është një proces me dy hapa, që shfaq një paraparje të vargjeve të përpunuara, përpara se të ripohohet ndryshimi faktik.

---

### 1.3.12 Përpunim në masë

Bulk editing allows performing one operation on number of strings. You define strings by searching for them and set up something to be done for matching ones. The following operations are supported:

- Changing string state (for example to approve all unreviewed strings).
- Adjust translation flags (see [Customizing behavior using flags](#))
- Adjust string labels (see labels)

---

**Ndihmëz:** This tool is called *Bulk edit* accessible in the *Tools* menu of each project, component or translation.

---

**Shihni edhe:**

[Bulk edit add-on](#)

### 1.3.13 Matrix View

To compare different languages efficiently you can use the matrix view. It is available on every component page under the *Tools* menu. First select all languages you want to compare and confirm your selection, after that you can click on any translation to open and edit it quickly.

The matrix view is also a very good starting point to find missing translations in different languages and quickly add them from one view.

### 1.3.14 Zen Mode

The Zen editor can be enabled by clicking the *Zen* button on the top right while translating a component. It simplifies the layout and removes additional UI elements such as *Nearby strings* or the *Glossary*.

You can select the Zen editor as your default editor using the [Parapëlqime](#) tab on your [Profil përdoruesi](#). Here you can also choose between having translations listed *Top to bottom* or *Side by side* depending on your personal preference.

## 1.4 Shkarkim dhe ngarkim përkthimesh

You can export files from a translation, make changes, and import them again. This allows working offline, and then merging changes back into the existing translation. This works even if it has been changed in the meantime.

---

**Shënim:** Available options might be limited by *access control* settings.

---

### 1.4.1 Shkarkim përkthimesh

From the project or component dashboard, translatable files can be downloaded in the *Files* menu.

The first option is to download the file in the original format as it is stored in the repository. In this case, any pending changes in the translation are getting committed and the up-to-date file is yield without any conversions.

You can also download the translation converted into one of the widely used localization formats. The converted files will be enriched with data provided in Weblate; such as additional context, comments or flags. Several file formats are available via the *Files* ↓ *Customize download* menu:

- PO gettext
- XLIFF me zgjerime gettext
- XLIFF 1.1
- TermBase eXchange
- Translation Memory eXchange
- gettext MO (only available when translation is using gettext PO)
- CSV
- Excel Open XML
- JSON (only available for monolingual translations)
- Android String Resource (only available for monolingual translations)
- iOS strings (only available for monolingual translations)

---

**Ndihmëz:** The content available in the converted files differs based on file format features, you can find overview in *Translation types capabilities*.

---



The screenshot shows the Weblate web interface for a project named 'Django' in the 'Czech' language. The 'Files' menu is open, showing options: 'Download translation', 'Customize download' (highlighted), and 'Upload translation'. Below the menu is a table of 'Quick downloads' with three rows. The first row is for 'File in original format as translated in the repository' (26 files), the second for 'All strings, converted files enriched with comments; suitable for offline translation' (26 files), and the third for 'Unfinished strings, converted files enriched with comments; suitable for offline translation' (1 file). Each row has links for different file formats: CSV, gettext MO, gettext PO, TBX, TMX, XLIFF 1.1 with gettext extensions, XLIFF 1.1, and XLSX. The 'Customize download' dialog is open, showing a search bar with 'All strings', a 'File format' section with radio buttons for 'gettext PO' (selected), 'XLIFF 1.1 with gettext extensions', 'XLIFF 1.1', 'TBX', 'TMX', 'gettext MO', 'CSV', and 'XLSX', and a 'Download' button.

Quick downloads

	CSV	gettext MO	gettext PO	TBX	TMX	XLIFF 1.1 with gettext extensions	XLIFF 1.1	XLSX
26 File in original format as translated in the repository								
26 All strings, converted files enriched with comments; suitable for offline translation								
1 Unfinished strings, converted files enriched with comments; suitable for offline translation								

Customize download

All strings

File format

☒ gettext PO ☐ XLIFF 1.1 with gettext extensions ☐ XLIFF 1.1 ☐ TBX ☐ TMX ☐ gettext MO ☐ CSV ☐ XLSX

Download

Powered by Weblate 4.16 About Weblate Legal Contact Documentation Donate to Weblate

**Shihni edhe:**

```
GET /api/translations/(string:project)/(string:component)/(string:language)/file/
```

**1.4.2 Ngarkim përkthimesh**

When you have made your changes, use *Upload translation* in the *Files* menu.

Upload

The uploaded file will be merged with the current file. Use the dropdown menu if you want to overwrite already translated strings.

File <sup>ⓘ</sup>

[Choose File](#) No file chosen

File upload mode <sup>ⓘ</sup>

☐ Add as translation

☐ Add as suggestion

☐ Add as translation needing edit

☐ Replace existing translation file

Processing of "Needs editing" strings <sup>ⓘ</sup>

Do not import

Conflict handling <sup>ⓘ</sup>

Change translated strings

Whether to overwrite existing translations if the string is already translated.

Author name <sup>ⓘ</sup>

Weblate Test

Author e-mail <sup>ⓘ</sup>

weblate@example.org

Upload

Powered by Weblate 4.16 [About Weblate](#) [Legal](#) [Contact](#) [Documentation](#) [Donate to Weblate](#)

## Formate të mbuluar kartelash

Any file in a supported file format can be uploaded, but it is still recommended to use the same file format as the one used for translation, otherwise some features might not be translated properly.

### Shihni edhe:

*Formate të mbuluar kartelash, Shkarkim dhe ngarkim përkthimesh*

## Import methods

These are the choices presented when uploading translation files:

### Shtojë si përkthim (translate)

Imported strings are added as translations to existing strings. This is the most common usecase, and the default behavior.

Only translations are used from the uploaded file and no additional content.

### Shtojë si sugjerim (suggest)

Imported strings are added as suggestions, do this when you want to have your uploaded strings reviewed.

Only translations are used from the uploaded file and no additional content.

### Shtojë si përkthim që lyp përpunim (fuzzy)

Imported strings are added as translations needing edit. This can be useful when you want translations to be used, but also reviewed.

Only translations are used from the uploaded file and no additional content.

**Zëvendëso kartelë ekzistuese përkthimi (replace)**

Existing file is replaced with new content. This can lead to loss of existing translations, use with caution.

**Përditëso vargje burim (source)**

Updates source strings in bilingual translation file. This is similar to what *Përditësoni kartela PO, që të përputhen me POT (msgmerge)* does.

This option is supported only for some file formats.

**Add new strings (add)**

Adds new strings to the translation. It skips the one which already exist.

In case you want to both add new strings and update existing translations, upload the file second time with *Add as translation*.

This option is available only with *Administroni vargje* turned on.

Only source, translation and key (context) are used from the uploaded file.

**Shihni edhe:**

```
POST /api/translations/(string:project)/(string:component)/(string:language)/file/
```

**Trajtim përplasje**

Defines how to deal with uploaded strings which are already translated.

**Vargje që lypin përpunim**

There is also an option for how to handle strings needing edit in the imported file. Such strings can be handle in one of the three following ways: «Do not import», «Import as string needing edit», or «Import as translated».

**Overriding authorship**

With admin permissions, you can also specify authorship of uploaded file. This can be useful in case you've received the file in another way and want to merge it into existing translations while properly crediting the actual author.

## 1.5 Fjalorth

Each project can include one or more glossaries as a shorthand for storing terminology. Glossary easify maintaining consistency of the translation.

A glossary for each language can be managed on its own, but they are stored together as a single component which helps project admins and multilingual translators to maintain some cross-language consistency as well. Terms from the glossary containing words from the currently translated string are displayed in the sidebar of the translation editor.

### 1.5.1 Administrim fjalorthësh

Ndryshuar në versionin 4.5: Glossaries are now regular translation components and you can use all Weblate features on them — commenting, storing in a remote repository, or adding explanations.

Use any component as a glossary by turning on *Përdore si fjalorth*. You can create multiple glossaries for one project.

An empty glossary for a given project is automatically created with the project. Glossaries are shared among all components of the same project, and optionally with other projects using *Ndaje te projekte* from the respective glossary component.

The glossary component looks like any other component in Weblate with added colored label:

Translation status

2 Strings 100%

3 Words 100%

Add new glossary term Browse Translate

Strings status

2 All strings — 3 words Browse Translate Zen

2 Translated strings — 3 words Browse Translate Zen

Other components

Component	Translated	Unfinished	Unfinished words	Checks	Suggestions	Comments
Django	96%	1	12	3		
Language names	✓					

Browse all components

Powered by Weblate 4.16 About Weblate Legal Contact Documentation Donate to Weblate

You can browse all glossary terms:

Powered by Weblate 4.16 About Weblate Legal Contact Documentation Donate to Weblate

or edit them as any translations.

## 1.5.2 Glossary terms

Glossary terms are translated the same way regular strings are. You can toggle additional features using the *Tools* menu for each term.

The screenshot shows the Weblate web interface. At the top, there's a navigation bar with 'Weblate', 'Dashboard', 'Projects', 'Languages', and 'Checks'. Below this, the breadcrumb trail reads 'WeblateOrg / Glossary WeblateOrg / Czech / Translate'. A 'translated 100%' badge is visible. The main area is the 'Glossary term' editor for the term 'project'. It shows the English source string 'project' and the Czech translation 'projekt'. There are buttons for 'Save and continue', 'Save and stay', 'Suggest', 'Skip', and 'Tools'. A dropdown menu is open from the 'Tools' button, showing options: 'Delete string', 'Mark as untranslatable', 'Mark as forbidden translation', 'Mark as terminology', and 'Add variant of this string'. To the right, there's a 'Glossary' sidebar showing the term 'project' with its Czech translation 'projekt' and a 'webateOrg' tag. Below that, a 'String information' panel shows 'String age' and 'Source string age' as 'a second ago', and a 'Translation file' section showing 'cs.tbx, string 1' with a 'pending' status. At the bottom, there's a 'Nearby strings' section showing a list of strings in English and Czech, including 'machine translation' and 'project'.

Powered by Weblate 4.16 About Weblate Legal Contact Documentation Donate to Weblate

## Untranslatable terms

Të reja në versionin 4.5.

Flagging certain glossary term translations `read-only` by bulk-editing, typing in the flag, or by using *Tools* ↓ *Mark as untranslatable* means they can not be translated. Use this for brand names or other terms that should not be changed in other languages. Such terms are visually highlighted in the glossary sidebar.

### Shihni edhe:

*Customizing behavior using flags*

## Forbidden translations

Të reja në versionin 4.5.

Flagging certain glossary term translations as `forbidden`, by bulk-editing, typing in the flag, or by using *Tools* ↓ *Mark as forbidden translation* means they are **not** to be used. Use this to clarify translation when some words are ambiguous or could have unexpected meanings.

### Shihni edhe:

*Customizing behavior using flags*

### Terminologji

Të reja në versionin 4.5.

Flagging certain glossary terms as `terminology` by bulk-editing, typing in the flag, or by using *Tools* ↓ *Mark as terminology* adds entries for them to all languages in the glossary. Use this for important terms that should be well thought out, and retain a consistent meaning across all languages.

#### Shihni edhe:

*Customizing behavior using flags*

### Variante

Variants are a generic way to group strings together. All term variants are listed in the glossary sidebar when translating.

---

**Ndihmëz:** You can use this to add abbreviations or shorter expressions for a term.

---

#### Shihni edhe:

variants

## 1.6 Checks and fixups

The quality checks help catch common translator errors, ensuring the translation is in good shape. The checks can be ignored in case of false positives.

Once submitting a translation with a failing check, this is immediately shown to the user:



## 1.6.1 Automatic fixups

In addition to *Kontrolle cilësie*, Weblate can fix some common errors in translated strings automatically. Use it with caution to not have it add errors.

**Shihni edhe:**

*AUTOFIX\_LIST*

## 1.6.2 Kontrolle cilësie

Weblate employs a wide range of quality checks on strings. The following section describes them all in further detail. There are also language specific checks. Please file a bug if anything is reported in error.

**Shihni edhe:**

*CHECK\_LIST*, *Customizing behavior using flags*

## 1.6.3 Kontrolle përkthimi

Executed upon every translation change, helping translators maintain good quality translations.

### Markup BBCode

**Summary**

BBCode te përkthimi s'përputhet me burimin

**Fokus**

translated strings

**Check class**

`weblate.checks.markup.BBCodeCheck`

**Check identifier**

`bbcode`

**Flag to ignore**

`ignore-bbcode`

BBCode represents simple markup, like for example highlighting important parts of a message in bold font, or italics.

This check ensures they are also found in translation.

---

**Shënim:** The method for detecting BBCode is currently quite simple so this check might produce false positives.

---

### Fjalë të njëpasnjëshme të përsëdytura

Të reja në versionin 4.1.

**Summary**

Teksti përmban të njëjtin fjalë dy herë, njëra pas tjetrës:

**Fokus**

translated strings

**Check class**

`weblate.checks.duplicate.DuplicateCheck`

**Check identifier**

`duplicate`



**Flag to ignore**

ignore-duplicate

Checks that no consecutive duplicate words occur in a translation. This usually indicates a mistake in the translation.

---

**Ndihmëz:** This check includes language specific rules to avoid false positives. In case it triggers falsely in your case, let us know. See [Njoftim problemesh në Weblate](#).

---

**S'ndjek fjalorthin**

Të reja në versionin 4.5.

**Summary**

Përkthimi s'ndjek zërat e përcaktuar në fjalorth.

**Fokus**

translated strings

**Check class**

`weblate.checks.glossary.GlossaryCheck`

**Check identifier**

`check_glossary`

**Flag to enable**

`check-glossary`

**Flag to ignore**

`ignore-check-glossary`

This check has to be turned on using `check-glossary` flag (see [Customizing behavior using flags](#)). Please consider following prior to enabling it:

- It does exact string matching, the glossary is expected to contain terms in all variants.
- Checking each string against glossary is expensive, it will slow down any operation in Weblate which involves running checks like importing strings or translating.

**Shihni edhe:**

[Fjalorth](#), [Customizing behavior using flags](#), [Flamurka përkthimi](#)

**Hapësirë dyshe****Summary**

Përkthimi përmban hapësira dyshe

**Fokus**

translated strings

**Check class**

`weblate.checks.chars.DoubleSpaceCheck`

**Check identifier**

`double_space`

**Flag to ignore**

`ignore-double-space`

Checks that double space is present in translation to avoid false positives on other space-related checks.

Check is false when double space is found in source meaning double space is intentional.

## Vargje të formatuar

Checks that formatting in strings are replicated between both source and translation. Omitting format strings in translation usually causes severe problems, so the formatting in strings should usually match the source.

Weblate supports checking format strings in several languages. The check is not enabled automatically, only if a string is flagged appropriately (e.g. *c-format* for C format). Gettext adds this automatically, but you will probably have to add it manually for other file formats or if your PO files are not generated by **xgettext**.

This can be done per unit (see [Additional info on source strings](#)) or in [Component configuration](#). Having it defined per component is simpler, but can lead to false positives in case the string is not interpreted as a formatting string, but format string syntax happens to be used.

**Ndihmëz:** In case specific format check is not available in Weblate, you can use generic [Vendmbajtëse](#).

Besides checking, this will also highlight the formatting strings to easily insert them into translated strings:

The screenshot displays the Weblate web interface for a translation project. The top navigation bar includes links for Dashboard, Projects, Languages, and Checks. The main area shows a translation unit for the string '%(count)s word' from English to Czech. The English source string is shown with its singular and plural forms. The Czech translations are currently empty. A sidebar on the right provides additional information, including a glossary, string information, and source string location. At the bottom, there's a 'Nearby strings' section showing a list of strings with their status and a 'Browse all string changes' link.

## Varg ndërshtënie AngularJS

### Summary

Vargu i ndërshtënies AngularJS s'përputhet me burimin

### Fokus

translated strings

### Check class

`weblate.checks.angularjs.AngularJSInterpolationCheck`

### Check identifier

`angularjs_format`

### Flag to enable

`angularjs-format`

### Flag to ignore

`ignore-angularjs-format`

### Named format string example

Your balance is `{{amount}}` `{{ currency }}`

### Shihni edhe:

*Vargje të formatuar*, AngularJS text interpolation

## Format C

### Summary

Vargu në format C nuk përputhet me burimin

### Fokus

translated strings

### Check class

`weblate.checks.format.CFormatCheck`

### Check identifier

`c_format`

### Flag to enable

`c-format`

### Flag to ignore

`ignore-c-format`

### Simple format string example

Ka `%d` mollë

### Position format string example

Your balance is `%1$d` `%2$s`

### Shihni edhe:

*Vargje të formatuar*,

C format strings, C printf format

## Format C#

### Summary

Vargu në format C# nuk përputhet me burimin

### Fokus

translated strings

### Check class

`weblate.checks.format.CSharpFormatCheck`

### Check identifier

`c_sharp_format`

### Flag to enable

`c-sharp-format`

### Flag to ignore

`ignore-c-sharp-format`

### Position format string example

Ka {0} mollë

### Shihni edhe:

*Vargje të formatuar, C# String Format*

## ECMAScript template literals

### Summary

ECMAScript template literals do not match source

### Fokus

translated strings

### Check class

`weblate.checks.format.ESTemplateLiteralsCheck`

### Check identifier

`es_format`

### Flag to enable

`es-format`

### Flag to ignore

`ignore-es-format`

### Interpolation example

Ka \${number} mollë

### Shihni edhe:

*Vargje të formatuar, Template literals*

## Ndërshtënie i18next

Të reja në versionin 4.0.

### Summary

Ndërshtënia i18next nuk përputhen me burimin

### Fokus

translated strings

### Check class

`weblate.checks.format.I18NextInterpolationCheck`

### Check identifier

`i18next_interpolation`

### Flag to enable

`i18next-interpolation`

### Flag to ignore

`ignore-i18next-interpolation`

### Interpolation example

Ka `{{number}}` mollë

### Nesting example

Ka `$t(number)` mollë

**Shihni edhe:**

*Vargje të formatuar, i18next interpolation*

## ICU MessageFormat

Të reja në versionin 4.9.

### Summary

Gabime sintakse dhe/ose mospërputhje vendmbajtësesh në vargje ICU MessageFormat.

### Fokus

translated strings

### Check class

`weblate.checks.icu.ICUMessageFormatCheck`

### Check identifier

`icu_message_format`

### Flag to enable

`icu-message-format`

### Flag to ignore

`ignore-icu-message-format`

### Interpolation example

There `{number, plural, one {is one apple} other {are # apples}}`.

This check has support for both pure ICU MessageFormat messages as well as ICU with simple XML tags. You can configure the behavior of this check by using `icu-flags:*`, either by opting into XML support or by disabling certain sub-checks. For example, the following flag enables XML support while disabling validation of plural sub-messages:

```
icu-message-format, icu-flags:xml:-plural_selectors
```

<code>xml</code>	Enable support for simple XML tags. By default, XML tags are parsed loosely. Stray < characters are ignored if they are not reasonably part of a tag.
<code>strict-xml</code>	Enable support for strict XML tags. All < characters must be escaped if they are not part of a tag.
<code>-highlight</code>	Disable highlighting placeholders in the editor.
<code>-require_other</code>	Disable requiring sub-messages to have an <code>other</code> selector.
<code>-submessage_se</code>	Skip checking that sub-message selectors match the source.
<code>-types</code>	Skip checking that placeholder types match the source.
<code>-extra</code>	Skip checking that no placeholders are present that were not present in the source string.
<code>-missing</code>	Skip checking that no placeholders are missing that were present in the source string.

Additionally, when `strict-xml` is not enabled but `xml` is enabled, you can use the `icu-tag-prefix:PREFIX` flag to require that all XML tags start with a specific string. For example, the following flag will only allow XML tags to be matched if they start with `<x::`:

```
icu-message-format, icu-flags:xml, icu-tag-prefix:"x:"
```

This would match `<x:link>click here</x:link>` but not `<strong>this</strong>`.

#### Shihni edhe:

*Sintaksë ICU MessageFormat*, *Vargje të formatuar*, *ICU: Formatting Messages*, *Format.JS: Message Syntax*

## Format Java

### Summary

Vargu në format Java nuk përputhet me burimin

### Fokus

translated strings

### Check class

`weblate.checks.format.JavaFormatCheck`

### Check identifier

`java_printf_format`

### Flag to enable

`java-printf-format`

### Flag to ignore

`ignore-java-printf-format`

### Simple format string example

`Ka %d mollë`

### Position format string example

`Your balance is %1$d %2$s`

Ndryshuar në versionin 4.14: This used to be toggled by `java-format` flag, it was changed for consistency with GNU gettext.

#### Shihni edhe:

*Vargje të formatuar*, *Java Format Strings*

## Java MessageFormat

### Summary

Vargu në format Java MessageFormat nuk përputhet me burimin

### Fokus

translated strings

### Check class

`weblate.checks.format.JavaMessageFormatCheck`

### Check identifier

`java_format`

### Flag to enable unconditionally

`java-format`

### Flag to enable autodetection

`auto-java-messageformat` enables check only if there is a format string in the source

### Flag to ignore

`ignore-java-format`

### Position format string example

`Ka {0} mollë`

Ndryshuar në versionin 4.14: This used to be toggled by `java-messageformat` flag, it was changed for consistency with GNU gettext.

This check validates that format string is valid for the Java MessageFormat class. Besides matching format strings in the curly braces, it also verifies single quotes as they have a special meaning. Whenever writing single quote, it should be written as `' '`. When not paired, it is treated as beginning of quoting and will not be shown when rendering the string.

### Shihni edhe:

*Vargje të formatuar, Java MessageFormat*

## Format JavaScript

### Summary

Vargu në format JavaScript nuk përputhet me burimin

### Fokus

translated strings

### Check class

`weblate.checks.format.JavaScriptFormatCheck`

### Check identifier

`javascript_format`

### Flag to enable

`javascript-format`

### Flag to ignore

`ignore-javascript-format`

### Simple format string example

`Ka %d mollë`

### Shihni edhe:

*Vargje të formatuar, JavaScript formatting strings*

## Format Lua

### Summary

Vargu në format Lua s'përputhet me burimin

### Fokus

translated strings

### Check class

`weblate.checks.format.LuaFormatCheck`

### Check identifier

`lua_format`

### Flag to enable

`lua-format`

### Flag to ignore

`ignore-lua-format`

### Simple format string example

`Ka %d mollë`

### Shihni edhe:

*Vargje të formatuar*, *Lua formatting strings*

## Format Objektesh Pascal

### Summary

Vargu në format objekti Pascal nuk përputhet me burimin

### Fokus

translated strings

### Check class

`weblate.checks.format.ObjectPascalFormatCheck`

### Check identifier

`object_pascal_format`

### Flag to enable

`object-pascal-format`

### Flag to ignore

`ignore-object-pascal-format`

### Simple format string example

`Ka %d mollë`

### Shihni edhe:

*Vargje të formatuar*, *Object Pascal formatting strings*, *Free Pascal formatting strings* *Delphi formatting strings*



## Vendmbajtëse përqindjeje

Të reja në versionin 4.0.

### Summary

Vendmbajtëset përqindje s'përputhen me burimin

### Fokus

translated strings

### Check class

`weblate.checks.format.PercentPlaceholdersCheck`

### Check identifier

`percent_placeholders`

### Flag to enable

`percent-placeholders`

### Flag to ignore

`ignore-percent-placeholders`

### Simple format string example

Ka %number% mollë

Shihni edhe:

*Vargje të formatuar,*

## Format Perl

### Summary

Vargu në format Perl nuk përputhet me burimin

### Fokus

translated strings

### Check class

`weblate.checks.format.PerlFormatCheck`

### Check identifier

`perl_format`

### Flag to enable

`perl-format`

### Flag to ignore

`ignore-perl-format`

### Simple format string example

Ka %d mollë

### Position format string example

Your balance is %1\$d %2\$s

Shihni edhe:

*Vargje të formatuar, Perl sprintf, Perl Format Strings*

## Format PHP

### Summary

Vargu në format PHP nuk përputhet me burimin

### Fokus

translated strings

### Check class

`weblate.checks.format.PHPFormatCheck`

### Check identifier

`php_format`

### Flag to enable

`php-format`

### Flag to ignore

`ignore-php-format`

### Simple format string example

`Ka %d mollë`

### Position format string example

`Your balance is %1$d %2$s`

### Shihni edhe:

*Vargje të formatuar*, [PHP sprintf documentation](#), [PHP Format Strings](#)

## Format kllapash Python

### Summary

Vargu në format kllapash Python nuk përputhet me burimin

### Fokus

translated strings

### Check class

`weblate.checks.format.PythonBraceFormatCheck`

### Check identifier

`python_brace_format`

### Flag to enable

`python-brace-format`

### Flag to ignore

`ignore-python-brace-format`

### Simple format string

`“Ka {} mollë`

### Named format string example

`Your balance is {amount} {currency}`

### Shihni edhe:

*Vargje të formatuar*, [Python brace format](#), [Python Format Strings](#)

## Format Python

### Summary

Vargu në format Python nuk përputhet me burimin

### Fokus

translated strings

### Check class

`weblate.checks.format.PythonFormatCheck`

### Check identifier

`python_format`

### Flag to enable

`python-format`

### Flag to ignore

`ignore-python-format`

### Simple format string

Ka %d mollë

### Named format string example

Your balance is %(amount)d %(currency)s

### Shihni edhe:

*Vargje të formatuar*, *Python string formatting*, *Python Format Strings*

## Format Qt

### Summary

Varg në format Qt nuk përputhet me burimin

### Fokus

translated strings

### Check class

`weblate.checks.qt.QtFormatCheck`

### Check identifier

`qt_format`

### Flag to enable

`qt-format`

### Flag to ignore

`ignore-qt-format`

### Position format string example

Ka %1 mollë

### Shihni edhe:

*Vargje të formatuar*, *Qt QString::arg()*

## Format shumësi Qt

### Summary

Varg në format shumësi Qt nuk përputhet me burimin

### Fokus

translated strings

### Check class

`weblate.checks.qt.QtPluralCheck`

### Check identifier

`qt_plural_format`

### Flag to enable

`qt-plural-format`

### Flag to ignore

`ignore-qt-plural-format`

### Plural format string example

`Ka %Ln kumbull(a)`

### Shihni edhe:

*Vargje të formatuar*, [Qt i18n guide](#)

## Format Ruby

### Summary

Varg në format Ruby nuk përputhet me burimin

### Fokus

translated strings

### Check class

`weblate.checks.ruby.RubyFormatCheck`

### Check identifier

`ruby_format`

### Flag to enable

`ruby-format`

### Flag to ignore

`ignore-ruby-format`

### Simple format string example

`Ka %d mollë`

### Position format string example

`Your balance is %1$f %2$s`

### Named format string example

`Your balance is %+.2<amount>f %<currency>s`

### Named template string

`Your balance is %{amount} %{currency}`

### Shihni edhe:

*Vargje të formatuar*, [Ruby Kernel#sprintf](#)

## Format Schema

### Summary

Vargu në format Schema nuk përputhet me burimin

### Fokus

translated strings

### Check class

`weblate.checks.format.SchemeFormatCheck`

### Check identifier

`scheme_format`

### Flag to enable

`scheme-format`

### Flag to ignore

`ignore-scheme-format`

### Simple format string example

There are ~d apples

### Shihni edhe:

*Vargje të formatuar*, *Srfi 28*, *Chicken Scheme format*, *Guile Scheme formatted output*

## Formatim i18n Vue

### Summary

Fomatimi i18n Vue nuk përputhet me burimin

### Fokus

translated strings

### Check class

`weblate.checks.format.VueFormattingCheck`

### Check identifier

`vue_format`

### Flag to enable

`vue-format`

### Flag to ignore

`ignore-vue-format`

### Named formatting

Ka {count} mollë

### Formatim i18n Rails

Ka %{count} mollë

### Linked locale messages

`@:message.dio @:message.the_world!`

### Shihni edhe:

*Vargje të formatuar*, *Vue I18n Formatting*, *Vue I18n Linked locale messages*

### Është përkthyer

**Summary**

Ky varg është përkthyer në të kaluarën

**Fokus**

all strings

**Check class**

`weblate.checks.consistency.TranslatedCheck`

**Check identifier**

`translated`

**Flag to ignore**

`ignore-translated`

Means a string has been translated already. This can happen when the translations have been reverted in VCS or lost otherwise.

### Jo i njëtrajtshëm

**Summary**

Ky varg ka më shumë se një përkthim në këtë projekt, ose është i papërkthyer në disa përbërës.

**Fokus**

all strings

**Check class**

`weblate.checks.consistency.ConsistencyCheck`

**Check identifier**

`inconsistent`

**Flag to ignore**

`ignore-inconsistent`

Weblate checks translations of the same string across all translation within a project to help you keep consistent translations.

The check fails on differing translations of one string within a project. This can also lead to inconsistencies in displayed checks. You can find other translations of this string on the *Other occurrences* tab.

This check applies to all components in a project that have *Lejo përhapje përkthimesh* turned on.

---

**Ndihmëz:** For performance reasons, the check might not find all inconsistencies, it limits number of matches.

---

---

**Shënim:** This check also fires in case the string is translated in one component and not in another. It can be used as a quick way to manually handle strings which are untranslated in some components just by clicking on the *Use this translation* button displayed on each line in the *Other occurrences* tab.

You can use *Përkthim i automatizuar* add-on to automate translating of newly added strings which are already translated in another component.

---

**Shihni edhe:**

*Keeping translations same across components*

## Është përdorur shkronjë Kashida

Të reja në versionin 3.5.

**Summary**

S'duhen përdorur shkronja zbukuruese kashida

**Fokus**

translated strings

**Check class**

`weblate.checks.chars.KashidaCheck`

**Check identifier**

`kashida`

**Flag to ignore**

`ignore-kashida`

The decorative Kashida letters should not be used in translation. These are also known as Tatweel.

**Shihni edhe:**

[Kashida on Wikipedia](#)

## Lidhje Markdown

Të reja në versionin 3.5.

**Summary**

Lidhje Markdown nuk përputhen me burimin

**Fokus**

translated strings

**Check class**

`weblate.checks.markup.MarkdownLinkCheck`

**Check identifier**

`md-link`

**Flag to enable**

`md-text`

**Flag to ignore**

`ignore-md-link`

Lidhje Markdown s'përputhen me burimin.

**Shihni edhe:**

[Markdown links](#)

## Referenca Markdown

Të reja në versionin 3.5.

**Summary**

Referenca lidhjesh Markdown nuk përputhen me burimin

**Fokus**

translated strings

**Check class**

`weblate.checks.markup.MarkdownRefLinkCheck`

**Check identifier**

md-reflink

**Flag to enable**

md-text

**Flag to ignore**

ignore-md-reflink

Referenca lidhjesh Markdown s'përputhen me burimin.

**Shihni edhe:**

[Markdown links](#)

## Sintaksë Markdown

Të reja në versionin 3.5.

**Summary**

Sintaksë Markdown nuk përputhet me burimin

**Fokus**

translated strings

**Check class**

`weblate.checks.markup.MarkdownSyntaxCheck`

**Check identifier**

md-syntax

**Flag to enable**

md-text

**Flag to ignore**

ignore-md-syntax

Sintaksë Markdown nuk përputhet me burimin

**Shihni edhe:**

[Markdown span elements](#)

## Gjatësi maksimum e përkthimit

**Summary**

Përkthimi s'duhet të tejkalojë gjatësinë e dhënë

**Fokus**

translated strings

**Check class**

`weblate.checks.chars.MaxLengthCheck`

**Check identifier**

max-length

**Flag to enable**

max-length

**Flag to ignore**

ignore-max-length

Checks that translations are of acceptable length to fit available space. This only checks for the length of translation characters.

Unlike the other checks, the flag should be set as a `key:value` pair like `max-length:100`.



**Ndihmëz:** This check looks at number of chars, what might not be the best metric when using proportional fonts to render the text. The *Madhësi maksimum e përkthimit* check does check actual rendering of the text.

The `replacements:` flag might be also useful to expand placeables before checking the string.

When `xml-text` flag is also used, the length calculation ignores XML tags.

---

## Madhësi maksimum e përkthimit

### Summary

Teksti i shfaqur për përkthimin s'duhet të kalojë madhësinë e dhënë

### Fokus

translated strings

### Check class

`weblate.checks.render.MaxSizeCheck`

### Check identifier

`max-size`

### Flag to enable

`max-size`

### Flag to ignore

`ignore-max-size`

Të reja në versionin 3.7.

Translation rendered text should not exceed given size. It renders the text with line wrapping and checks if it fits into given boundaries.

This check needs one or two parameters - maximal width and maximal number of lines. In case the number of lines is not provided, one line text is considered.

You can also configure used font by `font-*` directives (see *Customizing behavior using flags*), for example following translation flags say that the text rendered with ubuntu font size 22 should fit into two lines and 500 pixels:

```
max-size:500:2, font-family:ubuntu, font-size:22
```

---

**Ndihmëz:** You might want to set `font-*` directives in *Component configuration* to have the same font configured for all strings within a component. You can override those values per string in case you need to customize it per string.

The `replacements:` flag might be also useful to expand placeables before checking the string.

When `xml-text` flag is also used, the length calculation ignores XML tags.

---

### Shihni edhe:

*Administrim shkronjash*, *Customizing behavior using flags*, *Gjatësi maksimum e përkthimit*

## Mospërputhje n

### Summary

Number of \n literals in translation does not match source

### Fokus

translated strings

### Check class

`weblate.checks.chars.EscapedNewlineCountingCheck`

### Check identifier

`escaped_newline`

### Flag to ignore

`ignore-escaped-newline`

Usually escaped newlines are important for formatting program output. Check fails if the number of \n literals in translation does not match the source.

## Mospërputhje dy pikash

### Summary

Origjinali dhe përkthimi nuk mbarojnë që të dy me dy pika

### Fokus

translated strings

### Check class

`weblate.checks.chars.EndColonCheck`

### Check identifier

`end_colon`

### Flag to ignore

`ignore-end-colon`

Checks that colons are replicated between both source and translation. The presence of colons is also checked for various languages where they do not belong (Chinese or Japanese).

### Shihni edhe:

[Colon on Wikipedia](#)

## Mospërputhje tre pikash

### Summary

Origjinali dhe përkthimi nuk mbarojnë që të dy me shumëpikësh

### Fokus

translated strings

### Check class

`weblate.checks.chars.EndEllipsisCheck`

### Check identifier

`end_ellipsis`

### Flag to ignore

`ignore-end-ellipsis`

Checks that trailing ellipses are replicated between both source and translation. This only checks for real ellipsis (...) not for three dots (. . .).

An ellipsis is usually rendered nicer than three dots in print, and sounds better with text-to-speech.

**Shihni edhe:**

[Ellipsis on Wikipedia](#)

**Mospërputhje pikëçuditjesh****Summary**

Origjinali dhe përkthimi nuk mbarojnë që të dy me pikëçuditje

**Fokus**

translated strings

**Check class**

`weblate.checks.chars.EndExclamationCheck`

**Check identifier**

`end_exclamation`

**Flag to ignore**

`ignore-end-exclamation`

Checks that exclamations are replicated between both source and translation. The presence of exclamation marks is also checked for various languages where they do not belong (Chinese, Japanese, Korean, Armenian, Limbu, Myanmar or Nko).

**Shihni edhe:**

[Exclamation mark on Wikipedia](#)

**Mospërputhje pike****Summary**

Origjinali dhe përkthimi nuk mbarojnë që të dy me pikë

**Fokus**

translated strings

**Check class**

`weblate.checks.chars.EndStopCheck`

**Check identifier**

`end_stop`

**Flag to ignore**

`ignore-end-stop`

Checks that full stops are replicated between both source and translation. The presence of full stops is checked for various languages where they do not belong (Chinese, Japanese, Devanagari or Urdu).

**Shihni edhe:**

[Full stop on Wikipedia](#)

## Mospërputhje pikëpyetjesh

### Summary

Origjinali dhe përkthimi nuk mbarojnë që të dy me pikëpyetje

### Fokus

translated strings

### Check class

`weblate.checks.chars.EndQuestionCheck`

### Check identifier

`end_question`

### Flag to ignore

`ignore-end-question`

Checks that question marks are replicated between both source and translation. The presence of question marks is also checked for various languages where they do not belong (Armenian, Arabic, Chinese, Korean, Japanese, Ethiopic, Vai or Coptic).

### Shihni edhe:

[Question mark on Wikipedia](#)

## Mospërputhje pikëpresjesh

### Summary

Origjinali dhe përkthimi nuk mbarojnë që të dy me pikëpresje

### Fokus

translated strings

### Check class

`weblate.checks.chars.EndSemicolonCheck`

### Check identifier

`end_semicolon`

### Flag to ignore

`ignore-end-semicolon`

Checks that semicolons at the end of sentences are replicated between both source and translation.

### Shihni edhe:

[Semicolon on Wikipedia](#)

## Mospërputhje ndërprerjesh rreshti

### Summary

Numri i shenjave për rresht të ri te përkthimi nuk përputhet me atë të burimit

### Fokus

translated strings

### Check class

`weblate.checks.chars.NewLineCountCheck`

### Check identifier

`newline-count`

### Flag to ignore

`ignore-newline-count`

Usually newlines are important for formatting program output. Check fails if the number of new lines in translation does not match the source.

## Mungon shumë

### Summary

Disa forma shumësi janë të papërkthyer

### Fokus

translated strings

### Check class

`weblate.checks.consistency.PluralsCheck`

### Check identifier

plurals

### Flag to ignore

`ignore-plurals`

Checks that all plural forms of a source string have been translated. Specifics on how each plural form is used can be found in the string definition.

Failing to fill in plural forms will in some cases lead to displaying nothing when the plural form is in use.

## Vendmbajtëse

Të reja në versionin 3.9.

### Summary

Përkthimit i mungonjë disa vendmbajtëse

### Fokus

translated strings

### Check class

`weblate.checks.placeholders.PlaceholderCheck`

### Check identifier

placeholders

### Flag to enable

placeholders

### Flag to ignore

`ignore-placeholders`

Ndryshuar në versionin 4.3: Mund të përdorni shprehje të rregullt si vendmbajtëse.

Ndryshuar në versionin 4.13: With the `case-insensitive` flag, the placeholders are not case-sensitive.

Translation is missing some placeholders. These are either extracted from the translation file or defined manually using `placeholders` flag, more can be separated with colon, strings with space can be quoted:

```
placeholders:$URL$: $TARGET$: "some long text"
```

In case you have some syntax for placeholders, you can use a regular expression:

```
placeholders:r"%[^\% ]%"
```

You can also have case insensitive placeholders:

```
placeholders:$URL$: $TARGET$, case-insensitive
```

### Shihni edhe:

*Customizing behavior using flags*

## Hapësirë pikësimi

Të reja në versionin 3.9.

### Summary

Mungon shenjë hapësire të pandërprerë përpara shenje të dyfishtë pikësimi

### Fokus

translated strings

### Check class

`weblate.checks.chars.PunctuationSpacingCheck`

### Check identifier

`punctuation_spacing`

### Flag to ignore

`ignore-punctuation-spacing`

Checks that there is non breakable space before double punctuation sign (exclamation mark, question mark, semicolon and colon). This rule is used only in a few selected languages like French or Breton, where space before double punctuation sign is a typographic rule.

### Shihni edhe:

[French and English spacing on Wikipedia](#)

## Shprehje e rregullt

Të reja në versionin 3.9.

### Summary

Një shprehje e rregullt te përkthimi s'përputhet me origjinalin

### Fokus

translated strings

### Check class

`weblate.checks.placeholders.RegexCheck`

### Check identifier

`regex`

### Flag to enable

`regex`

### Flag to ignore

`ignore-regex`

Translation does not match regular expression. The expression is either extracted from the translation file or defined manually using `regex` flag:

```
regex: ^foo|bar$
```

## Shumës i njëjtë

### Summary

Disa forma shumësi janë përkthyer në të njëjtën mënyrë

### Fokus

translated strings

### Check class

`weblate.checks.consistency.SamePluralsCheck`

### Check identifier

`same-plurals`

### Flag to ignore

`ignore-same-plurals`

Check that fails if some plural forms are duplicated in the translation. In most languages they have to be different.

## Shenjë rresht i ri në fillim

### Summary

Origjinali dhe përkthimi nuk fillojnë që të dy me simbol rreshti të ri

### Fokus

translated strings

### Check class

`weblate.checks.chars.BeginNewlineCheck`

### Check identifier

`begin_newline`

### Flag to ignore

`ignore-begin-newline`

Newlines usually appear in source strings for good reason, omissions or additions can lead to formatting problems when the translated text is put to use.

### Shihni edhe:

*[Shenjë rresht i ri në fund](#)*

## Hapësira fillimi

### Summary

Burimi dhe përkthimi nuk fillojnë që të dy me të njëjtën numër hapësirash

### Fokus

translated strings

### Check class

`weblate.checks.chars.BeginSpaceCheck`

### Check identifier

`begin_space`

### Flag to ignore

`ignore-begin-space`

A space in the beginning of a string is usually used for indentation in the interface and thus important to keep.

## Shenjë rresht i ri në fund

### Summary

Origjinali dhe përkthimi nuk mbarojnë që të dy me simbol rreshti të ri

### Fokus

translated strings

### Check class

`weblate.checks.chars.EndNewlineCheck`

### Check identifier

`end_newline`

### Flag to ignore

`ignore-end-newline`

Newlines usually appear in source strings for good reason, omissions or additions can lead to formatting problems when the translated text is put to use.

### Shihni edhe:

*Shenjë rresht i ri në fillim*

## Hapësirë në fund

### Summary

Origjinali dhe përkthimi nuk mbarojnë që të dy me hapësirë

### Fokus

translated strings

### Check class

`weblate.checks.chars.EndSpaceCheck`

### Check identifier

`end_space`

### Flag to ignore

`ignore-end-space`

Checks that trailing spaces are replicated between both source and translation.

Trailing space is usually utilized to space out neighbouring elements, so removing it might break layout.

## Përkthim i pandryshuar

### Summary

Burimi dhe përkthimi janë identikë

### Fokus

translated strings

### Check class

`weblate.checks.same.SameCheck`

### Check identifier

`same`

### Flag to ignore

`ignore-same`

Happens if the source and corresponding translation strings is identical, down to at least one of the plural forms. Some strings commonly found across all languages are ignored, and various markup is stripped. This reduces the number of false positives.



This check can help find strings mistakenly untranslated.

The default behavior of this check is to exclude words from the built-in blacklist from the checking. These are words which are frequently not being translated. This is useful to avoid false positives on short strings, which consist only of single word which is same in several languages. This blacklist can be disabled by adding `strict-same` flag to string or component.

**Shihni edhe:**

*Component configuration, Customizing behavior using flags*

## HTML jo e parrezik

Të reja në versionin 3.9.

**Summary**

Përkthimi përdor elementë HTML jo të parrezik

**Fokus**

translated strings

**Check class**

`weblate.checks.markup.SafeHTMLCheck`

**Check identifier**

`safe-html`

**Flag to enable**

`safe-html`

**Flag to ignore**

`ignore-safe-html`

The translation uses unsafe HTML markup. This check has to be enabled using `safe-html` flag (see *Customizing behavior using flags*). There is also accompanied autofixer which can automatically sanitize the markup.

---

**Ndihmëz:** When `md-text` flag is also used, the Markdown style links are also allowed.

---

**Shihni edhe:**

The HTML check is performed by the [Ammonia](#) library.

## URL

Të reja në versionin 3.5.

**Summary**

Përkthimi s'përmban URL

**Fokus**

translated strings

**Check class**

`weblate.checks.markup.URLCheck`

**Check identifier**

`url`

**Flag to enable**

`url`

**Flag to ignore**

`ignore-url`

The translation does not contain an URL. This is triggered only in case the unit is marked as containing URL. In that case the translation has to be a valid URL.

### Markup XML

**Summary**

Etiketa XML te përkthimi nuk përputhen me burimin

**Fokus**

translated strings

**Check class**

`weblate.checks.markup.XMLTagsCheck`

**Check identifier**

`xml-tags`

**Flag to ignore**

`ignore-xml-tags`

This usually means the resulting output will look different. In most cases this is not a desired result from changing the translation, but occasionally it is.

Checks that XML tags are replicated between both source and translation.

The check is automatically enabled for XML like strings. You might need to add `xml-text` flag in some cases to force turning it on.

---

**Shënim:** This check is disabled by the `safe-html` flag as the HTML cleanup done by it can produce HTML markup which is not valid XML.

---

### Sintaksë XML

Të reja në versionin 2.8.

**Summary**

Përkthimi s'është XML e vlefshme

**Fokus**

translated strings

**Check class**

`weblate.checks.markup.XMLValidityCheck`

**Check identifier**

`xml-invalid`

**Flag to ignore**

`ignore-xml-invalid`

Ka elementë të pavlefshëm shkrimi XML.

The check is automatically enabled for XML like strings. You might need to add `xml-text` flag in some cases to force turning it on.

---

**Shënim:** This check is disabled by the `safe-html` flag as the HTML cleanup done by it can produce HTML markup which is not valid XML.

---

## Hapësirë me gjerësi zero

### Summary

Përkthimi përmban shenjë ekstra hapësire me gjerësi zero

### Fokus

translated strings

### Check class

`weblate.checks.chars.ZeroWidthSpaceCheck`

### Check identifier

`zero-width-space`

### Flag to ignore

`ignore-zero-width-space`

Zero-width space (<U+200B>) characters are used to break messages within words (word wrapping).

As they are usually inserted by mistake, this check is triggered once they are present in translation. Some programs might have problems when this character is used.

### Shihni edhe:

[Zero width space on Wikipedia](#)

## 1.6.4 Kontrolle burimi

Source checks can help developers improve the quality of source strings.

### Tre pika

#### Summary

Vargu përdor tre pika (...) në vend të shenjës shumëpikësh (...)

#### Fokus

Vargje të burimit

#### Check class

`weblate.checks.source.EllipsisCheck`

#### Check identifier

`ellipsis`

#### Flag to ignore

`ignore-ellipsis`

This fails when the string uses three dots (. . .) when it should use an ellipsis character (...).

Using the Unicode character is in most cases the better approach and looks better rendered, and may sound better with text-to-speech.

### Shihni edhe:

[Ellipsis on Wikipedia](#)

## Sintaksë ICU MessageFormat

Të reja në versionin 4.9.

### Summary

Gabime sintakse te vargje ICU MessageFormat.

### Fokus

Vargje të burimit

### Check class

`weblate.checks.icu.ICUSourceCheck`

### Check identifier

`icu_message_format_syntax`

### Flag to enable

`icu-message-format`

### Flag to ignore

`ignore-icu-message-format`

Shihni edhe:

*ICU MessageFormat*

## I papërkthyer prej kohësh

Të reja në versionin 4.1.

### Summary

Ky varg s'është përkthyer prej kohësh

### Fokus

Vargje të burimit

### Check class

`weblate.checks.source.LongUntranslatedCheck`

### Check identifier

`long_untranslated`

### Flag to ignore

`ignore-long-untranslated`

When the string has not been translated for a long time, it can indicate a problem in a source string making it hard to translate.

## Dështime të shumta kontrollesh

### Summary

Përkthimet në disa nga gjuhët kanë dështime kontrollesh

### Fokus

Vargje të burimit

### Check class

`weblate.checks.source.MultipleFailingCheck`

### Check identifier

`multiple_failures`

### Flag to ignore

`ignore-multiple-failures`

Numerous translations of this string have failing quality checks. This is usually an indication that something could be done to improve the source string.

This check failing can quite often be caused by a missing full stop at the end of a sentence, or similar minor issues which translators tend to fix in translation, while it would be better to fix it in the source string.

## Ndryshore të shumta të paemërtuara

Të reja në versionin 4.1.

### Summary

Te vargu ka ndryshore të shumta të paemërtuara, duke e bërë të pamundur renditjen e tyre nga përkthyesit

### Fokus

Vargje të burimit

### Check class

`weblate.checks.format.MultipleUnnamedFormatsCheck`

### Check identifier

`unnamed_format`

### Flag to ignore

`ignore-unnamed-format`

Te vargu ka ndryshore të shumta të paemërtuara, duke e bërë të pamundur renditjen e tyre nga përkthyesit.

Consider using named variables instead to allow translators to reorder them.

## Pa forma shumësi

### Summary

Vargu është përdorur si shumës, por nuk përdoren forma shumësi

### Fokus

Vargje të burimit

### Check class

`weblate.checks.source.OptionalPluralCheck`

### Check identifier

`optional_plural`

### Flag to ignore

`ignore-optional-plural`

The string is used as a plural, but does not use plural forms. In case your translation system supports this, you should use the plural aware variant of it.

Për shembull, me Gettext në Python do të ishte:

```
from gettext import ngettext

print(ngettext("Selected %d file", "Selected %d files", files) % files)
```

## 1.7 Kërkim

Të reja në versionin 3.9.

Advanced queries using boolean operations, parentheses, or field specific lookup can be used to find the strings you want.

When no field is defined, the lookup happens on source, target, and context strings.

The screenshot displays the Weblate search interface. At the top, there's a navigation bar with 'Weblate', 'Dashboard', 'Projects', 'Languages', and 'Checks'. Below this, a 'Dashboard' section shows 'Watched translations' (0), 'Suggested translations' (0), and 'Insights'. A 'Search' button is visible. The main search area includes a search bar with 'All strings' selected, a 'Sort By' dropdown, and an 'Advanced query builder' section. The advanced query builder has fields for 'Source strings', 'Search for...', 'Exact' checkbox, 'Add' button, 'Strings with suggestions', and 'Add' button. Below this, there's a 'String changed after' field with a date format 'mm/dd/yyyy' and an 'Add' button. A 'Query examples' section lists several queries with their corresponding Weblate query syntax and an 'Add' button for each. The queries are: 'Review strings changed by other users' (changed:>=2023-01-29 AND NOT changed\_by:testuser), 'Translated strings' (state:>=translated), 'Strings with comments' (has:comment), 'Strings with any failing checks' (has:check), 'Strings with suggestions from others' (has:suggestion AND NOT suggestion\_author:testuser), 'Approved strings with suggestions' (state:approved AND has:suggestion), 'All untranslated strings added the past month' (added:>=2023-01-29 AND state:<=needs-editing), and 'Translated strings in a certain language' (is:translated AND language:cs). A 'Search' button is at the bottom of the search area.

Query examples	Query syntax	Action
Review strings changed by other users	changed:>=2023-01-29 AND NOT changed_by:testuser	Add
Translated strings	state:>=translated	Add
Strings with comments	has:comment	Add
Strings with any failing checks	has:check	Add
Strings with suggestions from others	has:suggestion AND NOT suggestion_author:testuser	Add
Approved strings with suggestions	state:approved AND has:suggestion	Add
All untranslated strings added the past month	added:>=2023-01-29 AND state:<=needs-editing	Add
Translated strings in a certain language	is:translated AND language:cs	Add

### 1.7.1 Kërkim i thjeshtë

Any phrase typed into the search box is split into words. Strings containing any of them are shown. To look for an exact phrase, put «the searchphrase» into quotes (both single (>) and double (») quotes will work): "this is a quoted string" or 'another quoted string'.

### 1.7.2 Fusha

**source:TEXT**

Source string case-insensitive search.

**target:TEXT**

Target string case-insensitive search.

**context:TEXT**

Context string case-insensitive search.

**key:TEXT**

Key string case-insensitive search.

**note:TEXT**

Source string description case-insensitive search.

**location:TEXT**

Location string case-insensitive search.

**priority:NUMBER**

Përparësi vargu.

**id:NUMBER**

String unique identifier.

**added:DATETIME**

Timestamp for when the string was added to Weblate.

**state:TEXT**

Search for string states (approved, translated, needs-editing, empty, read-only), supports *Operatorë fushash*.

**pending:BOOLEAN**

String pending for flushing to VCS.

**has:TEXT**

Search for string having attributes - plural, context, suggestion, comment, check, dismissed-check, translation, variant, screenshot, flags, explanation, glossary, note, label.

**is:TEXT**

Search for pending translations (pending). Can also search for all string states (approved, translated, untranslated, needs-editing, read-only).

**language:TEXT**

String target language.

**component:TEXT**

Component slug or name case-insensitive search, see *Component slug* and *Emër përbërësi*.

**project:TEXT**

Identifikues projekti, shihni *Identifikues URL-je*.

**changed\_by:TEXT**

String was changed by author with given username.

**changed:DATETIME**

String content was changed on date, supports *Operatorë fushash*.

**change\_time:DATETIME**

String was changed on date, supports *Operatorë fushash*, unlike `changed` this includes event which don't change content and you can apply custom action filtering using `change_action`.

**change\_action:TEXT**

Filters on change action, useful together with `change_time`. Accepts English name of the change action, either quoted and with spaces or lowercase and spaces replaced by a hyphen. See *Searching for changes* for examples.

**check:TEXT**

String has failing check, see *Checks and fixups* for check identifiers.

**dismissed\_check:TEXT**

String has dismissed check, see *Checks and fixups* for check identifiers.

**comment:TEXT**

Kërko te komente përdoruesi.

**resolved\_comment:TEXT**

Search in resolved comments.

**comment\_author:TEXT**

Filtrojini sipas autori komentesh.

**suggestion:TEXT**

Kërko te sugjerime.

**suggestion\_author:TEXT**

Filtroji sipas autori sugjerimesh.

**explanation:TEXT**

Search in explanations.

**label:TEXT**

Search in labels.

**screenshot:TEXT**

Search in screenshots.

### 1.7.3 Operatorë buelanë

You can combine lookups using AND, OR, NOT and parentheses to form complex queries. For example:  
`state:translated AND (source:hello OR source:bar)`

### 1.7.4 Operatorë fushash

You can specify operators, ranges or partial lookups for date or numeric searches:

**state:>=translated**

State is `translated` or better (approved).

**ndryshuar më: 2019**

Ndryshuar në vitin 2019.

**changed:[2019-03-01 to 2019-04-01]**

Changed between two given dates.



### 1.7.5 Exact operators

You can do an exact match query on different string fields using `=` operator. For example, to search for all source strings exactly matching `hello world`, use: `source:="hello world"`. For searching single word expressions, you can skip quotes. For example, to search for all source strings matching `hello`, you can use: `source:=hello`.

### 1.7.6 Searching for changes

Të reja në versionin 4.4.

Searching for history events can be done using `change_action` and `change_time` operators.

For example, searching for strings marked for edit in 2018 can be entered as `change_time:2018 AND change_action:marked-for-edit` or `change_time:2018 AND change_action:"Marked for edit"`.

### 1.7.7 Shprehje të rregullta

Anywhere text is accepted you can also specify a regular expression as `r"regexp"`.

For example, to search for all source strings which contain any digit between 2 and 5, use `source:r"[2-5]"`.

### 1.7.8 Predefined queries

You can select out of predefined queries on the search page, this allows you to quickly access the most frequent searches:

Weblate
Dashboard
Projects
Languages
Checks

WeblateOrg / Django / Czech / Translate
translated 96%

1 / 1

Custom search '%(count)s word'
Position and priority

Translation

English
Singular
%(count)s word
Plural
%(count)s words
Czech, One
%(count)s slovo
Czech, Few
%(count)s slova
Czech, Many
%(count)s slov

Untranslated strings • state:empty
Unfinished strings • state:<translated
Translated strings • state:>=translated
Strings marked for edit • state:needs-editing
Strings with suggestions • has:suggestion
Strings with variants • has:variant
Strings with screenshots • has:screenshot
Strings with labels • has:label
Strings with context • has:context
Unfinished strings without suggestions • state:<translated AND NOT has:suggestion
Strings with comments • has:comment
Strings with any failing checks • has:check
Approved strings • state:approved
Strings waiting for review • state:translated

Plural formula: (n==1) ? 0 : (n>2 && n<=4) ? 1 : 2
14/140 · 15

☐ Needs editing

Save and continue
Save and stay
Suggest
Skip

Nearby strings 20
Comments
Automatic suggestions
Other languages 3
History

New comment

Comment on this string for fellow translators and developers to read.

Scope
Translation comment, discussions with other translators

Is your comment specific to this translation, or generic for all of them?

New comment

You can use Markdown and mention users by @username.

Save

Glossary
English Czech
No related strings found in the glossary.
Add term to glossary

String information

Screenshot context
No screenshot currently associated.
Add screenshot

Explanation
No explanation currently provided.

Labels
No labels currently set.

Flags
python-format

Source string location
weblate/templates/translation.html:149

String age
6 seconds ago

Source string age
6 seconds ago

Translation file
weblate/locale/cs/LC\_MESSAGES/django.p
o, string 5

Powered by Weblate 4.16 · [About Weblate](#) · [Legal](#) · [Contact](#) · [Documentation](#) · [Donate to Weblate](#)

## 1.7.9 Renditje përfundimesh

There are many options to order the strings according to your needs:

62

Kapitulli 1. Dokumentime përdoruesi

The screenshot displays the Weblate web interface. At the top, there's a navigation bar with links to Dashboard, Projects, Languages, and Checks. Below this, the breadcrumb trail shows 'WeblateOrg / Django / Czech / Translate'. A progress indicator shows 'translated 96%'. The main area features a 'Translation' section with input fields for 'English' and 'Czech'. The English field contains the text 'The string uses three dots (...) instead of an ellipsis character (...)'. The Czech field is empty. Below the input fields are buttons for 'Save and continue', 'Save and stay', 'Suggest', and 'Skip'. A dropdown menu is open, showing options like 'Position and priority', 'Position', 'Priority', 'Labels', 'Source string', 'Target string', 'String age', 'Number of words', 'Number of comments', 'Number of failing checks', 'Key', and 'String location'. To the right, there's a 'Glossary' section and a 'String information' section with details like 'Screenshot context', 'Explanation', 'Labels', 'Flags', 'Source string location', 'String age', 'Source string age', and 'Translation file'. At the bottom, there's a 'New comment' section with a text area and a 'Save' button.

Powered by Weblate 4.16 · [About Weblate](#) · [Legal](#) · [Contact](#) · [Documentation](#) · [Donate to Weblate](#)

## 1.8 Rrjedha pune përkthimi

Using Weblate is a process that brings your users closer to you, by bringing you closer to your translators. It is up to you to decide how many of its features you want to make use of.

The following is not a complete list of ways to configure Weblate. You can base other workflows on the most usual examples listed here.

### 1.8.1 Hyrje për përkthim

The *access control* is not discussed in detail as a whole in the workflows, as most of its options can be applied to any workflow. Please consult the respective documentation on how to manage access to translations.

In the following chapters, *any user* means a user who has access to the translation. It can be any authenticated user if the project is public, or a user that has a *Translate* permission for the project.

## 1.8.2 Translation states

Each translated string can be in one of following states:

### Të papërkthyer

Translation is empty, it might or not be stored in the file, depending on the file format.

### Lyp përpunim

Translation needs editing, this is usually the result of a source string change, fuzzy matching or translator action. The translation is stored in the file, depending on the file format it might be marked as needing edit (for example as it gets a `fuzzy` flag in the Gettext file).

### Në pritje të shqyrtimit

Translation is made, but not reviewed. It is stored in the file as a valid translation.

### I miratuar

Translation has been approved in the review. It can no longer be changed by translators, but only by reviewers. Translators can only add suggestions to it.

This state is only available when reviews are enabled.

### Sugjerime

Suggestions are stored in Weblate only and not in the translation file.

The states are represented in the translation files when possible.

---

**Ndihmëz:** In case file format you use does not support storing states, you might want to use *Vëru shenjë përkthimeve të pandryshuara si “Lyp përditësim”* add-on to flag unchanged strings as needing editing.

---

### Shihni edhe:

*Translation types capabilities, Rrjedha pune përkthimi*

## 1.8.3 Përkthim i drejtpërdrejtë

This is most usual setup for smaller teams, anybody can directly translate. This is also the default setup in Weblate.

- Përkthime mund të përpunojë *cilido përdorues*.
- Suggestions are optional ways to suggest changes, when translators are not sure about the change.

Setting	Vlerë	Shënim
Aktivizoni shqyrtime	off	Formësuar në shkallë projekti.
Enable suggestions	on	It is useful for users to be able to suggest when they are not sure.
Votim sugjerimesh	off	
Vetëprano sugjerime	0	
Grup përkthyesish	<i>Përdorues</i>	Or <i>Translate</i> with <i>per-project access control</i> .
Grup shqyrtuesish	N/A	Not used.

### 1.8.4 Peer review

With this workflow, anybody can add suggestions, and need approval from additional member(s) before it is accepted as a translation.

- Sugjerime mund të shtojë *cilido përdorues*.
- Për sugjerime mund të votojë *cilido përdorues*.
- Suggestions become translations when given a predetermined number of votes.

Setting	Vlerë	Shënim
Aktivizoni shqyrtime	off	Formësuar në shkallë projekti.
Enable suggestions	on	
Votim sugjerimesh	off	
Vetëprano sugjerime	1	You can set higher value to require more peer reviews.
Grup përkthyesish	<i>Përdorues</i>	Or <i>Translate</i> with <a href="#">per-project access control</a> .
Grup shqyrtuesish	N/A	Not used, all translators review.

### 1.8.5 Shqyrtues enkas

Të reja në versionin 2.18: The proper review workflow is supported since Weblate 2.18.

With dedicated reviewers you have two groups of users, one able to submit translations, and one able to review them to ensure translations are consistent and that the quality is good.

- *Any user* can edit unapproved translations.
- *Shqyrtuesi* mund të miratojë / shmtratojë vargje.
- *Reviewer* can edit all translations (including approved ones).
- Suggestions can also be used to suggest changes for approved strings.

Setting	Vlerë	Shënim
Aktivizoni shqyrtime	on	Formësuar në shkallë projekti.
Enable suggestions	off	It is useful for users to be able to suggest when they are not sure.
Votim sugjerimesh	off	
Vetëprano sugjerime	0	
Grup përkthyesish	<i>Përdorues</i>	Or <i>Translate</i> with <a href="#">per-project access control</a> .
Grup shqyrtuesish	<i>Shqyrtues</i>	Or <i>Review</i> with <a href="#">per-project access control</a> .

### 1.8.6 Turning on reviews

Reviews can be turned on in the project configuration, from the *Workflow* subpage of project settings (to be found in the *Manage* → *Settings* menu):

Weblate
Dashboard
Projects
Languages
Checks

WeblateOrg / Settings

Basic
Access
Workflow
Components

☒
Set "Language-Team" header

Lets Weblate update the "Language-Team" file header of your project.

☒
Use shared translation memory

Uses the pool of shared translations between projects.

☒
Contribute to shared translation memory

Contributes to the pool of shared translations between projects.

☒
Enable hooks

Whether to allow updating this repository by remote hooks.

Language aliases

Comma-separated list of language code mappings, for example: en\_GB:en,en\_US:en

☐
Enable reviews

Requires dedicated reviewers to approve translations.

☐
Enable source reviews

Requires dedicated reviewers to approve source strings.

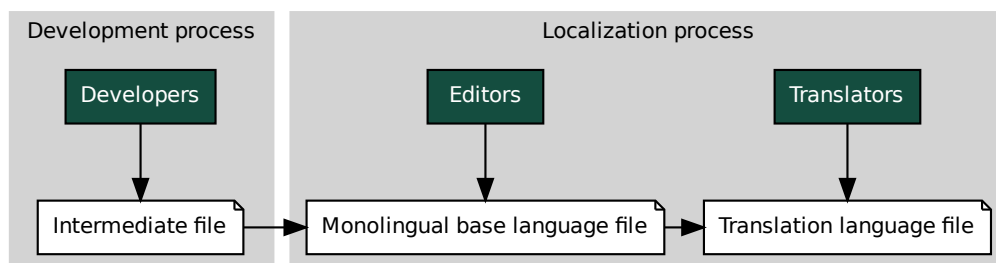
Save

Powered by Weblate 4.16
About Weblate
Legal
Contact
Documentation
Donate to Weblate

## 1.8.7 Quality gateway for the source strings

In many cases the original source language strings are coming from developers, because they write the code and provide initial strings. However developers are often not a native speakers in the source language and do not provide desired quality of the source strings. The intermediate translation can help you in addressing this - there is additional quality gateway for the strings between developers and translators and users.

By setting *Kartelë gjuhe ndërmjetëse*, this file will be used as source for the strings, but it will be edited to source language to polish it. Once the string is ready in the source language, it will be also available for translators to translate into additional languages.



Shihni edhe:

*Kartelë gjuhe ndërmjetëse, Kartelë njëgjuhëshe gjuhe bazë, Formate dygjuhësh dhe njëgjuhësh*

### 1.8.8 Shqyrtim vargësh burim

With *Aktivizo shqyrtime burimi* enabled, the review process can be applied on the source strings. Once enabled, users can report issues in the source strings. The actual process depends on whether you use bilingual or monolingual formats.

For monolingual formats, the source string review behaves similarly as with *Shqyrtues enkas* - once issue is reported on the source string, it is marked as *Needs editing*.

The bilingual formats do not allow direct editing of the source strings (these are typically extracted directly from the source code). In this case *Source needs review* label is attached to strings reported by translators. You should review such strings and either edit them in the source or remove the label.

**Shihni edhe:**

*Formate dygjuhësh dhe njëgjuhësh, Shqyrtues enkas, labels, Komentë*

## 1.9 Pyetje të Bëra Rëndom

### 1.9.1 Formësim

#### Si të krijohet një rrjedhë pune e automatizuar?

Weblate can handle all the translation things semi-automatically for you. If you give it push access to your repository, the translations can happen without interaction, unless some merge conflict occurs.

1. Set up your Git repository to tell Weblate when there is any change, see *Hook-e njoftimesh* for info on how to do it.
2. Set a push URL at your *Component configuration* in Weblate, this allows Weblate to push changes to your repository.
3. Turn on *Push on commit* on your *Component configuration* in Weblate, this will make Weblate push changes to your repository whenever they happen at Weblate.

**Shihni edhe:**

*Përkthim në vazhdimësi, Shmangie përplasjesh përzierje*

#### How to access repositories over SSH?

Please see *Hyrje në depo* for info on setting up SSH keys.

#### How to fix merge conflicts in translations?

Merge conflicts happen from time to time when the translation file is changed in both Weblate and the upstream repository concurrently. You can usually avoid this by merging Weblate translations prior to making changes in the translation files (e.g. before running `msgmerge`). Just tell Weblate to commit all pending translations (you can do it in *Repository maintenance* in the *Manage* menu) and merge the repository (if automatic push is not on).

If you've already encountered a merge conflict, the easiest way to solve all conflicts locally on your machine, is to add Weblate as a remote repository, merge it into upstream and fix any conflicts. Once you push changes back, Weblate will be able to use the merged version without any other special actions.

---

**Shënim:** Depending on your setup, access to the Weblate repository might require authentication. When using the built-in *Git exporter* in Weblate, you authenticate with your username and the API key.

---

```
# Commit all pending changes in Weblate, you can do this in the UI as well:
wlc commit
# Lock the translation in Weblate, again this can be done in the UI as well:
wlc lock
# Add Weblate as remote:
git remote add weblate https://hosted.weblate.org/git/project/component/
# You might need to include credentials in some cases:
git remote add weblate https://username:APIKEY@hosted.weblate.org/git/project/
↪component/

# Update weblate remote:
git remote update weblate

# Merge Weblate changes:
git merge weblate/main

# Resolve conflicts:
edit ...
git add ...
...
git commit

# Rebase changes (if Weblate is configured to do rebases)
git rebase origin/main

# Push changes to upstream repository, Weblate will fetch merge from there:
git push

# Open Weblate for translation:
wlc unlock
```

If you're using multiple branches in Weblate, you can do the same to all of them:

```
# Add and update Weblate remotes
git remote add weblate-one https://hosted.weblate.org/git/project/one/
git remote add weblate-second https://hosted.weblate.org/git/project/second/
git remote update weblate-one weblate-second

# Merge QA_4_7 branch:
git checkout QA_4_7
git merge weblate-one/QA_4_7
... # Resolve conflicts
git commit

# Merge main branch:
git checkout main
git merge weblate-second/main
... # Resolve conflicts
git commit

# Push changes to the upstream repository, Weblate will fetch the merge from there:
git push
```

In case of gettext PO files, there is a way to merge conflicts in a semi-automatic way:

Fetch and keep a local clone of the Weblate Git repository. Also get a second fresh local clone of the upstream Git repository (i. e. you need two copies of the upstream Git repository: An intact and a working copy):

```
# Add remote:
git remote add weblate /path/to/weblate/snapshot/

# Update Weblate remote:
```

(vazhdon në faqen pasuese)



(vazhduar nga faqja e mëparshme)

```
git remote update weblate

# Merge Weblate changes:
git merge weblate/main

# Resolve conflicts in the PO files:
for PO in `find . -name '*.po'` ; do
    msgcat --use-first /path/to/weblate/snapshot/$PO\
                /path/to/upstream/snapshot/$PO -o $PO.merge
    msgmerge --previous --lang=${PO%.po} $PO.merge domain.pot -o $PO
    rm $PO.merge
    git add $PO
done
git commit

# Push changes to the upstream repository, Weblate will fetch merge from there:
git push
```

**Shihni edhe:**

*How to export the Git repository that Weblate uses?, Përkthim në vazhdimësi, Shmangie përplasjesh përzjerjeje, Klient Weblate*

**How do I translate several branches at once?**

Weblate supports pushing translation changes within one *Project configuration*. For every *Component configuration* which has it turned on (the default behavior), the change made is automatically propagated to others. This way translations are kept synchronized even if the branches themselves have already diverged quite a lot, and it is not possible to simply merge translation changes between them.

Once you merge changes from Weblate, you might have to merge these branches (depending on your development workflow) discarding differences:

```
git merge -s ours origin/maintenance
```

**Shihni edhe:**

*Keeping translations same across components*

**How to translate multi-platform projects?**

Weblate supports a wide range of file formats (see *Formate të mbuluar kartelash*) and the easiest approach is to use the native format for each platform.

Once you have added all platform translation files as components in one project (see *Adding translation projects and components*), you can utilize the translation propagation feature (turned on by default, and can be turned off in the *Component configuration*) to translate strings for all platforms at once.

**Shihni edhe:**

*Keeping translations same across components*

## How to export the Git repository that Weblate uses?

There is nothing special about the repository, it lives under the `DATA_DIR` directory and is named `vcs/<project>/<component>/`. If you have SSH access to this machine, you can use the repository directly.

For anonymous access, you might want to run a Git server and let it serve the repository to the outside world.

Alternatively, you can use *Git exporter* inside Weblate to automate this.

## What are the options for pushing changes back upstream?

This heavily depends on your setup, Weblate is quite flexible in this area. Here are examples of some workflows used with Weblate:

- Weblate automatically pushes and merges changes (see *Si të krijohet një rrjedhë pune e automatizuar?*).
- You manually tell Weblate to push (it needs push access to the upstream repository).
- Somebody manually merges changes from the Weblate git repository into the upstream repository.
- Somebody rewrites history produced by Weblate (e.g. by eliminating merge commits), merges changes, and tells Weblate to reset the content in the upstream repository.

Of course you are free to mix all of these as you wish.

## How can I limit Weblate access to only translations, without exposing source code to it?

You can use `git submodule` for separating translations from source code while still having them under version control.

1. Krijoni një depo me kartelat tuaja të përkthimit.
2. Shtoni te kodi juaj këtë si një nënmodul:

```
git submodule add git@example.com:project-translations.git path/to/translations
```

3. Link Weblate to this repository, it no longer needs access to the repository containing your source code.
4. You can update the main repository with translations from Weblate by:

```
git submodule update --remote path/to/translations
```

Please consult the `git submodule` documentation for more details.

## How can I check whether my Weblate is set up properly?

Weblate includes a set of configuration checks which you can see in the admin interface, just follow the *Performance report* link in the admin interface, or open the `/manage/performance/` URL directly.

### Shihni edhe:

*Monitoring Weblate, Monitoring Celery status*

### Why are all commits committed by Weblate <noreply@weblate.org>?

This is the default committer name, configured by `DEFAULT_COMMITTER_EMAIL` and `DEFAULT_COMMITTER_NAME`.

The author of every commit (if the underlying VCS supports it) is still recorded correctly as the user that made the translation.

For commits where no authorship is known (for example anonymous suggestions or machine translation results), the authorship is credited to the anonymous user (see `ANONYMOUS_USER_NAME`). You can change the name and e-mail in the management interface.

#### Shihni edhe:

*Component configuration*

### How to move files in the repository without losing history in Weblate?

To keep the history, comments, or screenshots linked to strings after changing the files location you need to ensure that these strings are never deleted in Weblate. These removals can happen in case the Weblate repository is updated, but the component configuration still points to the old files. This makes Weblate assume that it should delete all the translations.

The solution to this is to perform the operation in sync with Weblate:

1. Kyçe në Weblate përbërësin e prekur.
2. Commit any pending changes and merge them into the upstream repository.
3. Disable receiving webhooks the *Project configuration*; this prevents Weblate from immediately seeing changes in the repository.
4. Do any needed changes in the repo (for example using `git mv`), push them to the upstream repository.
5. Change the *Component configuration* to match the new setup; upon changing configuration, Weblate will fetch the updated repository and notice the changed locations while keeping existing strings.
6. Unlock the component and re-enable hooks in the project configuration.

## 1.9.2 Usage

### Si t'i shqyrtoj përkthimet e të tjerëve?

- There are several review based workflows available in Weblate, see *Rrjedha pune përkthimi*.
- You can subscribe to any changes made in *Njoftime* and then check others contributions as they come in by e-mail.
- There is a review tool available at the bottom of the translation view, where you can choose to browse translations made by others since a given date.

#### Shihni edhe:

*Rrjedha pune përkthimi*

### How do I provide feedback on a source string?

On context tabs below translation, you can use the *Comments* tab to provide feedback on a source string, or discuss it with other translators.

#### Shihni edhe:

report-source, *Komente*

### How can I use existing translations while translating?

- All translations within Weblate can be used thanks to shared translation memory.
- You can import existing translation memory files into Weblate.
- Use the import functionality to load compendium as translations, suggestions or translations needing review. This is the best approach for a one-time translation using a compendium or a similar translation database.
- You can set up *tmserver* with all databases you have and let Weblate use it. This is good when you want to use it several times during translation.
- Another option is to translate all related projects in a single Weblate instance, which will make it automatically pick up translations from other projects as well.

#### Shihni edhe:

*Configuring automatic suggestions, Sugjerime të automatizuara, Kujtesë Përkthimesh*

### Does Weblate update translation files besides translations?

Weblate tries to limit changes in translation files to a minimum. For some file formats it might unfortunately lead to reformatting the file. If you want to keep the file formatted your way, please use a pre-commit hook for that.

#### Shihni edhe:

updating-target-files

### Where do language definitions come from and how can I add my own?

The basic set of language definitions is included within Weblate and Translate-toolkit. This covers more than 150 languages and includes info about plural forms or text direction.

You are free to define your own languages in the administrative interface, you just need to provide info about it.

#### Shihni edhe:

*Language definitions*

### Can Weblate highlight changes in a fuzzy string?

Weblate supports this, however it needs the data to show the difference.

For Gettext PO files, you have to pass the parameter `--previous` to **msgmerge** when updating PO files, for example:

```
msgmerge --previous -U po/cs.po po/phpmyadmin.pot
```

For monolingual translations, Weblate can find the previous string by ID, so it shows the differences automatically.

## Why does Weblate still show old translation strings when I've updated the template?

Weblate does not try to manipulate the translation files in any way other than allowing translators to translate. So it also does not update the translatable files when the template or source code have been changed. You simply have to do this manually and push changes to the repository, Weblate will then pick up the changes automatically.

**Shënim:** It is usually a good idea to merge changes done in Weblate before updating translation files, as otherwise you will usually end up with some conflicts to merge.

For example with gettext PO files, you can update the translation files using the **msgmerge** tool:

```
msgmerge -U locale/cs/LC_MESSAGES/django.mo locale/django.pot
```

In case you want to do the update automatically, you can install add-on *Përditësoni kartela PO, që të përputhen me POT (msgmerge)*.

### Shihni edhe:

updating-target-files

## How to handle renaming translation files?

When renaming files in the repository, it can happen that Weblate sees this as removal and adding of the files. This can lead to losing strings history, comments and suggestions.

To avoid that, perform renaming in following steps:

1. Lock the translation component in manage-vcs.
2. Commit pending changes in manage-vcs.
3. Merge Weblate changes to the upstream repository.
4. Disable receiving updates via hooks using *Aktivizoni hook-e*.
5. Perform the renaming of the files in the repository.
6. Update the component configuration to match new file names.
7. Enable update hooks and unlock the component.

## 1.9.3 Diagnostikim

### Requests sometimes fail with «too many open files» error

This happens sometimes when your Git repository grows too much and you have many of them. Compressing the Git repositories will improve this situation.

Rruga më e lehtë për ta bërë këtë është të xhirohet:

```
# Go to DATA_DIR directory
cd data/vcs
# Compress all Git repositories
for d in */* ; do
    pushd $d
    git gc
    popd
done
```

### Shihni edhe:

DATA\_DIR

### When accessing the site I get a «Bad Request (400)» error

This is most likely caused by an improperly configured `ALLOWED_HOSTS`. It needs to contain all hostnames you want to access on your Weblate. For example:

```
ALLOWED_HOSTS = ["weblate.example.com", "weblate", "localhost"]
```

#### Shihni edhe:

*Allowed hosts setup*

### What does mean «There are more files for the single language (en)»?

This typically happens when you have translation file for source language. Weblate keeps track of source strings and reserves source language for this. The additional file for same language is not processed.

- In case the translation to the source language is desired, please change the *Gjuhë burimi* in the component settings. You might want to use *English (Developer)* as a source language, or utilize *Quality gateway for the source strings*.
- Në rast se s'dëshirohet përkthimi në gjuhën burim, ju lutemi, hiqeni prej depos.
- In case the translation file for the source language is needed, but should be ignored by Weblate, please adjust the *Filtër gjuhësh* to exclude it.

---

**Ndihmëz:** You might get similar error message for other languages as well. In that case the most likely reason is that several files map to single language in Weblate.

This can be caused by using obsolete language codes together with new one (ja and jp for Japanese) or including both country specific and generic codes (fr and fr\_FR). See *Parsing language codes* for more details.

---

## 1.9.4 Veçori

### Does Weblate support other VCSes than Git and Mercurial?

Weblate currently does not have native support for anything other than *Git* (with extended support for *GitHub pull requests*, *Gerrit* and *Subversion*) and *Mercurial*, but it is possible to write backends for other VCSes.

You can also use *Git remote helpers* in Git to access other VCSes.

Weblate also supports VCS-less operation, see *Kartela vendore*.

---

**Shënim:** For native support of other VCSes, Weblate requires using distributed VCS, and could probably be adjusted to work with anything other than Git and Mercurial, but somebody has to implement this support.

---

#### Shihni edhe:

*Integrim kontrolli versioni*

### How does Weblate credit translators?

Every change made in Weblate is committed into VCS under the translators name. This way every single change has proper authorship, and you can track it down using the standard VCS tools you use for code.

Additionally, when the translation file format supports it, the file headers are updated to include the translator's name.

#### Shihni edhe:

`list_translators`, `../devel/reporting`

### Why does Weblate force showing all PO files in a single tree?

Weblate was designed in a way that every PO file is represented as a single component. This is beneficial for translators, so they know what they are actually translating.

Ndryshuar në versionin 4.2: Translators can translate all the components of a project into a specific language as a whole.

### Why does Weblate use language codes such `sr_Latn` or `zh_Hant`?

These are language codes defined by [RFC 5646](#) to better indicate that they are really different languages instead previously wrongly used modifiers (for `@latin` variants) or country codes (for Chinese).

Weblate still understands legacy language codes and will map them to current one - for example `sr@latin` will be handled as `sr_Latn` or `zh@CN` as `zh_Hans`.

---

**Shënim:** Weblate defaults to POSIX style language codes with underscore, see [Language definitions](#) for more details.

---

#### Shihni edhe:

[Language definitions](#), [Stil kodi gjuhe](#), [Shtim përkthimesh të reja](#)

## 1.10 Formate të mbuluar kartelash

Weblate supports most translation format understood by [translate-toolkit](#), however each format being slightly different, some issues with formats that are not well tested can arise.

#### Shihni edhe:

[Translation Related File Formats](#)

---

**Shënim:** When choosing a file format for your application, it's better to stick some well established format in the toolkit/platform you use. This way your translators can additionally use whatever tools they are used to, and will more likely contribute to your project.

---

### 1.10.1 Formate dygjuhësh dhe njëgjuhësh

Both monolingual and bilingual formats are supported. Bilingual formats store two languages in single file—source and translation (typical examples are *GNU gettext*, *XLIFF* or *Vargje Apple iOS*). On the other side, monolingual formats identify the string by ID, and each language file contains only the mapping of those to any given language (typically *Burime vargjes Android*). Some file formats are used in both variants, see the detailed description below.

For correct use of monolingual files, Weblate requires access to a file containing complete list of strings to translate with their source—this file is called *Kartelë njëgjuhësh gjatë bazës* within Weblate, though the naming might vary in your paradigm.

Additionally this workflow can be extended by utilizing *Kartelë gjatë ndërmjetëse* to include strings provided by developers, but not to be used as is in the final strings.

### 1.10.2 Pikasje e vetvetishme

Weblate can automatically detect several widespread file formats, but this detection can harm your performance and will limit features specific to given file format (for example automatic addition of new translations).

### 1.10.3 Translation types capabilities

Tabela 1: Capabilities of all supported formats

Format	Linguality <sup>Fac</sup>	Shumësia <sup>Fac</sup>	Description: Kontekst <sup>Fac</sup>	Vendndodh	Flags <sup>Fac 78, 1</sup>	Additional states <sup>Fac 78, 6</sup>
<i>GNU gettext</i>	dygjuhësh	po	po	po	po <sup>9</sup>	lyp përpunim
<i>Monolingual gettext</i>	mono	po	po	po	po <sup>Fac 78, 9</sup>	lyp përpunim
<i>XLIFF</i>	të dyja	po	po	po	po <sup>10</sup>	lyp përpunim, i miratuar
<i>Veti Java</i>	të dyja	no	po	no	no	
<i>mi18n lang files</i>	mono	no	po	no	no	
<i>Veti GWT</i>	mono	po	po	no	no	
<i>Përkthime Joomla</i>	mono	no	po	no	po	
<i>Qt Linguist .ts</i>	të dyja	po	po	no	po <sup>Fac 78, 10</sup>	lyp përpunim
<i>Burime vargjes Android</i>	mono	po	po <sup>7</sup>	no	po <sup>Fac 78, 10</sup>	
<i>Vargje Apple iOS</i>	të dyja	no	po	no	no	
<i>Vargje PHP</i>	mono	no <sup>11</sup>	po	no	no	
<i>Kartela JSON</i>	mono	no	no	no	no	
<i>Kartela JSON i18next</i>	mono	po	no	no	no	
<i>go-i18n JSON files</i>	mono	po	po	no	no	
<i>gotext JSON files</i>	mono	po	po	no	po	no

vazhdon në faqen pasuese



Tabela 1 – vazhduar nga faqja e mëparshme

Format	Linguality <sup>Faqe 78, 10</sup>	Shumësia <sup>Faqe 78, 10</sup>	Description: Kontekst <sup>Faqe 78, 10</sup>	Vendndodh	Flags <sup>Faqe 78, 10</sup>	Additional states <sup>Faqe 78, 6</sup>
<i>Kartelë ARB</i>	mono	po	po	no	no	no
<i>JSON WebExtension</i>	mono	po	po	no	no	no
<i>Kartela burimesh .XML</i>	mono	no	po	no	no	po <sup>Faqe 78, 10</sup>
<i>ResourceDictionary files</i>	mono	no	no	no	no	po <sup>Faqe 78, 10</sup>
<i>Kartela CSV</i>	të dyja	no	po	po	po	no lyp përpunim
<i>Kartela YAML</i>	mono	no	po	no	no	no
<i>Kartela Ruby YAML</i>	mono	po	po	no	no	no
<i>Kartela DTD</i>	mono	no	no	no	no	no
<i>Kartelë XML e sheshit</i>	mono	no	no	no	no	po <sup>Faqe 78, 10</sup>
<i>Kartela Windows RC</i>	mono	no	po	no	no	no
<i>Excel Open XML</i>	mono	no	po	po	po	no lyp përpunim
<i>Kartela tejtëdhënash shitoreje aplikacionesh</i>	mono	no	no	no	no	no
<i>Kartela titrash</i>	mono	no	no	no	po	no
<i>Kartela HTML</i>	mono	no	no	no	no	no
<i>Format OpenDocument</i>	mono	no	no	no	no	no
<i>Format IDML</i>	mono	no	no	no	no	no
<i>Përkthime INI</i>	mono	no	no	no	no	no
<i>Inno Setup INI translations</i>	mono	no	no	no	no	no
<i>TermBase eXchange format</i>	dygjuhëshe	no	po	no	no	po <sup>Faqe 78, 10</sup>
<i>Kartela tekst</i>	mono	no	no	no	no	no
<i>Stringsdict format</i>	mono	po	po	no	no	no
<i>Fluent format</i>	mono	no <sup>12</sup>	po	no	no	no

## Vargje vetëm për lexim

Të reja në versionin 3.10.

Read-only strings from translation files will be included, but can not be edited in Weblate. This feature is natively supported by few formats (*XLIFF* and *Burime vargjesh Android*), but can be emulated in others by adding a read-only flag, see *Customizing behavior using flags*.

### 1.10.4 GNU gettext

Most widely used format for translating libre software.

Contextual info stored in the file is supported by adjusting its headers or linking to corresponding source files.

The bilingual gettext PO file typically looks like this:

```
#: weblate/media/js/bootstrap-datepicker.js:1421
msgid "Monday"
msgstr "Pondělí"

#: weblate/media/js/bootstrap-datepicker.js:1421
msgid "Tuesday"
msgstr "Úterý"

#: weblate/accounts/avatar.py:163
msgctxt "No known user"
msgid "None"
msgstr "Žádný"
```

#### Typical Weblate *Component configuration*

Maskë kartele	po/* .po
Kartelë njëgjuhëshe gjuhe bazë	<i>Empty</i>
Gjedhe për përkthime të reja	po/messages .pot
Format kartelash	<i>Gettext PO file</i>

#### Shihni edhe:

devel/gettext, devel/sphinx, [Gettext on Wikipedia](#), [PO Files](#), *Përditësoni ndryshoren ALL\_LINGUAS te kartela «configure»*, *Përshatni përfundimin e gettext-it*, *Përditëso kartelën LINGUAS*, *Prodho kartela MO*, *Përditësoni kartela PO, që të përputhen me POT (msgmerge)*

<sup>1</sup> Shihni *Formate dygjuhësh dhe njëgjuhësh*

<sup>2</sup> Plurals are necessary to properly localize strings with variable count.

<sup>3</sup> Source string descriptions can be used to pass additional info about the string to translate.

<sup>4</sup> Context is used to differentiate identical strings used in different scopes (for example *Sun* can be used as an abbreviated name of the day «Sunday» or as the name of our closest star).

<sup>5</sup> Location of a string in source code might help proficient translators figure out how the string is used.

<sup>8</sup> Shihni *Customizing behavior using flags*

<sup>6</sup> Additional states supported by the file format in addition to «Untranslated» and «Translated».

<sup>9</sup> The gettext type comments are used as flags.

<sup>10</sup> The flags are extracted from the non-standard attribute `weblate-flags` for all XML based formats. Additionally `max-length:N` is supported through the `maxwidth` attribute as defined in the XLIFF standard, see *Specifying translation flags*.

<sup>7</sup> XML comment placed before the `<string>` element, parsed as a source string description.

<sup>11</sup> The plurals are supported only for Laravel which uses in string syntax to define them, see *Localization in Laravel*.

<sup>12</sup> Plurals are handled in the syntax of the strings and not exposed as plurals in Weblate.

## Monolingual gettext

Some projects decide to use gettext as monolingual formats—they code just the IDs in their source code and the string then needs to be translated to all languages, including English. This is supported, though you have to choose this file format explicitly when importing components into Weblate.

The monolingual gettext PO file typically looks like this:

```
#: weblate/media/js/bootstrap-datepicker.js:1421
msgid "day-monday"
msgstr "Pondělí"

#: weblate/media/js/bootstrap-datepicker.js:1421
msgid "day-tuesday"
msgstr "Úterý"

#: weblate/accounts/avatar.py:163
msgid "none-user"
msgstr "Žádný"
```

While the base language file will be:

```
#: weblate/media/js/bootstrap-datepicker.js:1421
msgid "day-monday"
msgstr "Monday"

#: weblate/media/js/bootstrap-datepicker.js:1421
msgid "day-tuesday"
msgstr "Tuesday"

#: weblate/accounts/avatar.py:163
msgid "none-user"
msgstr "None"
```

### Typical Weblate *Component configuration*

Maskë kartele	po/* .po
Kartelë njëgjuhëshe gjuhe bazë	po/en .po
Gjedhe për përkthime të reja	po/messages .pot
Format kartelash	<i>Gettext PO file (monolingual)</i>

## 1.10.5 XLIFF

XML-based format created to standardize translation files, but in the end it is one of [many standards](#), in this area.

*XML Localization Interchange File Format (XLIFF)* is usually used as bilingual, but Weblate supports it as monolingual as well.

Weblate supports XLIFF in several variants:

### ***XLIFF translation file***

Simple XLIFF file where content of the elements is stored as plain text (all XML elements being escaped).

### ***XLIFF with placeables support***

Standard XLIFF supporting placeables and other XML elements.

### ***XLIFF with gettext extensions***

XLIFF enriched by [XLIFF 1.2 Representation Guide for Gettext PO](#) to support plurals.

**Shihni edhe:**

[XML Localization Interchange File Format \(XLIFF\) specification](#), [XLIFF 1.2 Representation Guide for Gettext PO](#)

## Translation states

Ndryshuar në versionin 3.3: Weblate ignored the `state` attribute prior to the 3.3 release.

The `state` attribute in the file is partially processed and mapped to the «Needs edit» state in Weblate (the following states are used to flag the string as needing edit if there is a target present: `new`, `needs-translation`, `needs-adaptation`, `needs-l10n`). Should the `state` attribute be missing, a string is considered translated as soon as a `<target>` element exists.

If the translation string has `approved="yes"`, it will also be imported into Weblate as «Approved», anything else will be imported as «Waiting for review» (which matches the XLIFF specification).

While saving, Weblate doesn't add those attributes unless necessary:

- The `state` attribute is only added in case string is marked as needing edit.
- The `approved` attribute is only added in case string has been reviewed.
- In other cases the attributes are not added, but they are updated in case they are present.

That means that when using the XLIFF format, it is strongly recommended to turn on the Weblate review process, in order to see and change the approved state of strings.

Similarly upon importing such files (in the upload form), you should choose *Import as translated* under *Processing of strings needing edit*.

### Shihni edhe:

*Shqyrtues enkas*

## Hapësira të zbrazëta dhe rreshta të rinj në XLIFF

Generally types or amounts of whitespace is not differentiated between in XML formats. If you want to keep it, you have to add the `xml:space="preserve"` flag to the string.

Për shembull:

```
<trans-unit id="10" approved="yes">
  <source xml:space="preserve">hello</source>
  <target xml:space="preserve">Hello, world!
</target>
</trans-unit>
```

## Specifying translation flags

You can specify additional translation flags (see *Customizing behavior using flags*) by using the `weblate-flags` attribute. Weblate also understands `maxwidth` and `font` attributes from the XLIFF specification:

```
<trans-unit id="10" maxwidth="100" size-unit="pixel" font="ubuntu;22:bold">
  <source>Hello %s</source>
</trans-unit>
<trans-unit id="20" maxwidth="100" size-unit="char" weblate-flags="c-format">
  <source>Hello %s</source>
</trans-unit>
```

The `font` attribute is parsed for font family, size and weight, the above example shows all of that, though only font family is required. Any whitespace in the font family is converted to underscore, so `Source Sans Pro` becomes `Source_Sans_Pro`, please keep that in mind when naming the font group (see *Administrim shkronjash*).

## String keys

Weblate identifies the units in the XLIFF file by `resname` attribute in case it is present and falls back to `id` (together with `file` tag if present).

The `resname` attribute is supposed to be human friendly identifier of the unit making it more suitable for Weblate to display instead of `id`. The `resname` has to be unique in the whole XLIFF file. This is required by Weblate and is not covered by the XLIFF standard - it does not put any uniqueness restrictions on this attribute.

Typical Weblate <i>Component configuration</i> for bilingual XLIFF	
Maskë kartele	<code>localizations/*.xliff</code>
Kartelë njëgjuhëshe gjuhe bazë	<i>Empty</i>
Gjedhe për përkthime të reja	<code>localizations/en-US.xliff</code>
Format kartelash	<i>Kartelë përkthimi XLIFF</i>

Typical Weblate <i>Component configuration</i> for monolingual XLIFF	
Maskë kartele	<code>localizations/*.xliff</code>
Kartelë njëgjuhëshe gjuhe bazë	<code>localizations/en-US.xliff</code>
Gjedhe për përkthime të reja	<code>localizations/en-US.xliff</code>
Format kartelash	<i>Kartelë përkthimi XLIFF</i>

### Shihni edhe:

[XLIFF on Wikipedia](#), [XLIFF](#), [font attribute in XLIFF 1.2](#), [maxwidth attribute in XLIFF 1.2](#)

## 1.10.6 Vetë Java

Format i brendshëm Java për përkthimet.

Java properties are usually used as monolingual translations.

Weblate supports ISO-8859-1, UTF-8 and UTF-16 variants of this format. All of them support storing all Unicode characters, it is just differently encoded. In the ISO-8859-1, the Unicode escape sequences are used (for example `zkou\u0161ka`), all others encode characters directly either in UTF-8 or UTF-16.

---

**Shënim:** Loading escape sequences works in UTF-8 mode as well, so please be careful choosing the correct encoding set to match your application needs.

---

Typical Weblate <i>Component configuration</i>	
Maskë kartele	<code>src/app/Bundle_*.properties</code>
Kartelë njëgjuhëshe gjuhe bazë	<code>src/app/Bundle.properties</code>
Gjedhe për përkthime të reja	<i>Empty</i>
Format kartelash	<i>Vetë Java (ISO-8859-1)</i>

### Shihni edhe:

[Java properties on Wikipedia](#), [Mozilla and Java properties files](#), [mi18n lang files](#), [Vetë GWT](#), [updating-target-files](#), [Formaton kartelën e vetive Java](#), [Spastro kartela përkthimi](#)

## 1.10.7 mi18n lang files

Të reja në versionin 4.7.

File format used for JavaScript localization by [mi18n](#). Syntactically it matches [Veti Java](#).

Typical Weblate <i>Component configuration</i>	
Maskë kartele	<code>*.lang</code>
Kartelë njëgjuhëshe gjuhe bazë	<code>en-US.lang</code>
Gjedhe për përkthime të reja	<i>Empty</i>
Format kartelash	<i>mi18n lang file</i>

### Shihni edhe:

[mi18n](#), [Mozilla and Java properties files](#), [Veti Java](#), [updating-target-files](#), [Formaton kartelën e vetive Java](#), [Spastro kartela përkthimi](#)

## 1.10.8 Veti GWT

Format i brendshëm GWT për përkthimet.

GWT properties are usually used as monolingual translations.

Typical Weblate <i>Component configuration</i>	
Maskë kartele	<code>src/app/Bundle_*.properties</code>
Kartelë njëgjuhëshe gjuhe bazë	<code>src/app/Bundle.properties</code>
Gjedhe për përkthime të reja	<i>Empty</i>
Format kartelash	<i>Veti GWT</i>

### Shihni edhe:

[GWT localization guide](#), [GWT Internationalization Tutorial](#), [Mozilla and Java properties files](#), [updating-target-files](#), [Formaton kartelën e vetive Java](#), [Spastro kartela përkthimi](#)

## 1.10.9 Përkthime INI

Të reja në versionin 4.1.

Format kartele INI për përkthime.

INI translations are usually used as monolingual translations.

Typical Weblate <i>Component configuration</i>	
Maskë kartele	<code>language/*.ini</code>
Kartelë njëgjuhëshe gjuhe bazë	<code>language/en.ini</code>
Gjedhe për përkthime të reja	<i>Empty</i>
Format kartelash	<i>Kartelë INI</i>

---

**Shënim:** Weblate only extracts keys from sections within an INI file. In case your INI file lacks sections, you might want to use [Përkthime Joomla](#) or [Veti Java](#) instead.

---

### Shihni edhe:

[INI Files](#), [Veti Java](#), [Përkthime Joomla](#), [Inno Setup INI translations](#)

### 1.10.10 Inno Setup INI translations

Të reja në versionin 4.1.

Inno Setup INI file format for translations.

Inno Setup INI translations are usually used as monolingual translations.

---

**Shënim:** The only notable difference to *Përkthime INI* is in supporting %n and %t placeholders for line break and tab.

---

Typical Weblate <i>Component configuration</i>	
Maskë kartele	language/*.isl
Kartelë njëgjuhëshe gjuhe bazë	language/en.isl
Gjedhe për përkthime të reja	Empty
Format kartelash	Inno Setup INI File

---

**Shënim:** Only Unicode files (.isl) are currently supported, ANSI variant (.isl) is currently not supported.

---

**Shihni edhe:**

INI Files, *Përkthime Joomla*, *Përkthime INI*

### 1.10.11 Përkthime Joomla

Të reja në versionin 2.12.

Format i brendshëm Joomla për përkthime.

Joomla translations are usually used as monolingual translations.

Typical Weblate <i>Component configuration</i>	
Maskë kartele	language/*/com_foobar.ini
Kartelë njëgjuhëshe gjuhe bazë	language/en-GB/com_foobar.ini
Gjedhe për përkthime të reja	Empty
Format kartelash	Kartelë Përkthimi Joomla

**Shihni edhe:**

Mozilla and Java properties files, *Përkthime INI*, *Inno Setup INI translations*

### 1.10.12 Qt Linguist .ts

Translation format used in Qt based applications.

Qt Linguist files are used as both bilingual and monolingual translations.

Typical Weblate <i>Component configuration</i> when using as bilingual	
Maskë kartele	i18n/app.*.ts
Kartelë njëgjuhëshe gjuhe bazë	Empty
Gjedhe për përkthime të reja	i18n/app.de.ts
Format kartelash	Kartelë Përkthimi Qt Linguist

Typical Weblate <i>Component configuration</i> when using as monolingual	
Maskë kartele	i18n/app.*.ts
Kartelë njëgjuhëshe gjuhe bazë	i18n/app.en.ts
Gjedhe për përkthime të reja	i18n/app.en.ts
Format kartelash	<i>Kartelë Përkthimi Qt Linguist</i>

**Shihni edhe:**

Qt Linguist manual, Qt .ts, *Formate dygjuhësh dhe njëgjuhësh*

### 1.10.13 Burime vargjesh Android

Android specific file format for translating applications.

Android string resources are monolingual, the *Kartelë njëgjuhëshe gjuhe bazë* is stored in a different location from the other files – res/values/strings.xml.

Typical Weblate <i>Component configuration</i>	
Maskë kartele	res/values-*/strings.xml
Kartelë njëgjuhëshe gjuhe bazë	res/values/strings.xml
Gjedhe për përkthime të reja	<i>Empty</i>
Format kartelash	<i>Burim Vargu Android</i>

**Shihni edhe:**

Android string resources documentation, Android string resources

**Shënim:** Android *string-array* structures are not currently supported. To work around this, you can break your string arrays apart:

```
<string-array name="several_strings">
  <item>First string</item>
  <item>Second string</item>
</string-array>
```

become:

```
<string-array name="several_strings">
  <item>@string/several_strings_0</item>
  <item>@string/several_strings_1</item>
</string-array>
<string name="several_strings_0">First string</string>
<string name="several_strings_1">Second string</string>
```

The *string-array* that points to the *string* elements should be stored in a different file, and not be made available for translation.

This script may help pre-process your existing strings.xml files and translations: <https://gist.github.com/paour/11291062>

**Ndihmëz:** To avoid translating some strings, these can be marked as non-translatable. This can be especially useful for string references:

```
<string name="foobar" translatable="false">@string/foo</string>
```



### 1.10.14 Vargje Apple iOS

File format typically used for translating Apple iOS applications, but also standardized by PWG 5100.13 and used on NeXTSTEP/OpenSTEP.

Apple iOS strings are usually used as monolingual.

Typical Weblate <i>Component configuration</i>	
Maskë kartele	Resources/*.lproj/Localizable.strings
Kartelë njëgjuhëshe gjuhe bazë	Resources/en.lproj/Localizable.strings or Resources/Base.lproj/Localizable.strings
Gjedhe për përkthime të reja	<i>Empty</i>
Format kartelash	<i>Vargje iOS (UTF-8)</i>

**Shihni edhe:**

*Stringsdict format*, Apple «strings files» documentation, Message Catalog File Format in PWG 5100.13, Mac OSX strings

### 1.10.15 Vargje PHP

PHP translations are usually monolingual, so it is recommended to specify a base file with (what is most often the) English strings.

Shembull kartele:

```
<?php
$LANG['foo'] = 'bar';
$LANG['foo1'] = 'foo bar';
$LANG['foo2'] = 'foo bar baz';
$LANG['foo3'] = 'foo bar baz bag';
```

Typical Weblate <i>Component configuration</i>	
Maskë kartele	lang/*/texts.php
Kartelë njëgjuhëshe gjuhe bazë	lang/en/texts.php
Gjedhe për përkthime të reja	lang/en/texts.php
Format kartelash	<i>PHP strings</i>

### Vargje PHP Lavarel

Ndryshuar në versionin 4.1.

The Laravel PHP localization files are supported as well with plurals:

```
<?php
return [
    'welcome' => 'Welcome to our application',
    'apples' => 'There is one apple|There are many apples',
];
```

**Shihni edhe:**

PHP, Localization in Laravel

### 1.10.16 Kartela JSON

Të reja në versionin 2.0.

Ndryshuar në versionin 2.16: Since Weblate 2.16 and with [translate-toolkit](#) at-least 2.2.4, nested structure JSON files are supported as well.

Ndryshuar në versionin 4.3: The structure of JSON file is properly preserved even for complex situations which were broken in prior releases.

JSON format is used mostly for translating applications implemented in JavaScript.

Weblate currently supports several variants of JSON translations:

- Simple key / value files, used for example by *vue-i18n* or *react-intl*.
- Files with nested keys.
- *Kartela JSON i18next*
- *go-i18n JSON files*
- *gotext JSON files*
- *JSON WebExtension*
- *Kartelë ARB*

JSON translations are usually monolingual, so it is recommended to specify a base file with (what is most often the) English strings.

Shembull kartele:

```
{
  "Hello, world!\n": "Ahoj světe!\n",
  "Orangutan has %d banana.\n": "",
  "Try Weblate at https://demo.weblate.org/!\n": "",
  "Thank you for using Weblate.": ""
}
```

Nested files are supported as well (see above for requirements), such a file can look like:

```
{
  "weblate": {
    "hello": "Ahoj světe!\n",
    "orangutan": "",
    "try": "",
    "thanks": ""
  }
}
```

---

**Ndihmëz:** The *JSON file* and *JSON nested structure file* can both handle same type of files. Both preserve existing JSON structure when translating.

The only difference between them is when adding new strings using Weblate. The nested structure format parses the newly added key and inserts the new string into the matching structure. For example `app.name` key is inserted as:

```
{
  "app": {
    "name": "Weblate"
  }
}
```

---

Typical Weblate <i>Component configuration</i>	
Maskë kartele	langs/translation-*.json
Kartelë njëgjuhëshe gjuhe bazë	langs/translation-en.json
Gjedhe për përkthime të reja	<i>Empty</i>
Format kartelash	<i>JSON nested structure file</i>

**Shihni edhe:**

JSON, updating-target-files, *Përshatni përfundim JSON-i*, *Spastro kartela përkthimi*,

### 1.10.17 Kartela JSON i18next

Ndryshuar në versionin 2.17: Since Weblate 2.17 and with [translate-toolkit](#) at-least 2.2.5, i18next JSON files with plurals are supported as well.

Ndryshuar në versionin 4.15.1: Support for v4 variant of this format was added.

**Ndihmëz:** In case you use plurals, it is recommended to use v4 as that aligned plural handling with CLDR. Older versions have different plural rules for some languages which are not correct.

[i18next](#) is an internationalization framework written in and for JavaScript. Weblate supports its localization files with features such as plurals.

i18next translations are monolingual, so it is recommended to specify a base file with (what is most often the) English strings.

**Shënim:** Weblate supports the i18next JSON v3 and v4 variants. Please choose correct file format matching your environment.

The v2 and v1 variants are mostly compatible with v3, with exception of how plurals are handled.

Shembull kartele:

```
{
  "hello": "Hello",
  "apple": "I have an apple",
  "apple_plural": "I have {{count}} apples",
  "apple_negative": "I have no apples"
}
```

Typical Weblate <i>Component configuration</i>	
Maskë kartele	langs/*.json
Kartelë njëgjuhëshe gjuhe bazë	langs/en.json
Gjedhe për përkthime të reja	<i>Empty</i>
Format kartelash	<i>i18next JSON file v3</i>

**Shihni edhe:**

JSON, i18next JSON Format, updating-target-files, *Përshatni përfundim JSON-i*, *Spastro kartela përkthimi*

### 1.10.18 go-i18n JSON files

Të reja në versionin 4.1.

Ndryshuar në versionin 4.16: Support for v2 variant of this format was added.

go-i18n translations are monolingual, so it is recommended to specify a base file with (what is most often the) English strings.

---

**Shënim:** Weblate supports the go-i18n JSON v1 and v2 variants. Please choose correct file format matching your environment.

---

Typical Weblate <i>Component configuration</i> for v1	
Maskë kartele	langs/*.json
Kartelë njëgjuhëshe gjuhe bazë	langs/en.json
Gjedhe për përkthime të reja	<i>Empty</i>
Format kartelash	<i>go-i18n v1 JSON file</i>

Typical Weblate <i>Component configuration</i> for v2	
Maskë kartele	langs/*.json
Kartelë njëgjuhëshe gjuhe bazë	langs/en.json
Gjedhe për përkthime të reja	<i>Empty</i>
Format kartelash	<i>go-i18n v2 JSON file</i>

**Shihni edhe:**

[JSON](#), [go-i18n](#), [updating-target-files](#), [Përshatni përfundim JSON-i](#), [Spastro kartela përkthimi](#),

### 1.10.19 gotext JSON files

Të reja në versionin 4.15.1.

gotext translations are monolingual, so it is recommended to specify a base file with (what is most often the) English strings.

Typical Weblate <i>Component configuration</i>	
Maskë kartele	internal/translations/locales/*/messages.gotext.json
Kartelë njëgjuhëshe gjuhe bazë	internal/translations/locales/en-GB/messages.gotext.json
Gjedhe për përkthime të reja	<i>Empty</i>
Format kartelash	<i>gotext JSON file</i>

**Shihni edhe:**

[JSON](#), [I18n in Go: Managing Translations](#), [updating-target-files](#), [Përshatni përfundim JSON-i](#), [Spastro kartela përkthimi](#),

### 1.10.20 Kartelë ARB

Të reja në versionin 4.1.

ARB translations are monolingual, so it is recommended to specify a base file with (what is most often the) English strings.

Typical Weblate <i>Component configuration</i>	
Maskë kartele	lib/l10n/intl_*.arb
Kartelë njëgjuhëshe gjuhe bazë	lib/l10n/intl_en.arb
Gjedhe për përkthime të reja	<i>Empty</i>
Format kartelash	<i>Kartelë ARB</i>

**Shihni edhe:**

JSON, Application Resource Bundle Specification, Internationalizing Flutter apps, updating-target-files, *Përshatni përfundim JSON-i, Spastro kartela përkthimi*

### 1.10.21 JSON WebExtension

Të reja në versionin 2.16: This is supported since Weblate 2.16 and with [translate-toolkit](#) at-least 2.2.4.

File format used when translating extensions for Mozilla Firefox or Google Chromium.

**Shënim:** While this format is called JSON, its specification allows to include comments, which are not part of JSON specification. Weblate currently does not support file with comments.

Shembull kartele:

```
{
  "hello": {
    "message": "Ahoj svēte!\n",
    "description": "Description",
    "placeholders": {
      "url": {
        "content": "$1",
        "example": "https://developer.mozilla.org"
      }
    }
  },
  "orangutan": {
    "message": "Orangutan has $coUnT$ bananas",
    "description": "Description",
    "placeholders": {
      "count": {
        "content": "$1",
        "example": "5"
      }
    }
  },
  "try": {
    "message": "",
    "description": "Description"
  },
  "thanks": {
    "message": "",
    "description": "Description"
  }
}
```

(vazhdon në faqen pasuese)

(vazhduar nga faqja e mëparshme)

```
}
}
```

Typical Weblate <i>Component configuration</i>	
Maskë kartele	<code>_locales/*/messages.json</code>
Kartelë njëgjuhëshe gjuhe bazë	<code>_locales/en/messages.json</code>
Gjedhe për përkthime të reja	<i>Empty</i>
Format kartelash	<i>Kartelë WebExtension JSON</i>

**Shihni edhe:**

JSON, [Google chrome.i18n](#), [Mozilla Extensions Internationalization](#)

## 1.10.22 Kartela burimesh .XML

Të reja në versionin 2.3.

A .XML resource (.resx) file employs a monolingual XML file format used in Microsoft .NET applications. It is interchangeable with .resw, when using identical syntax to .resx.

Typical Weblate <i>Component configuration</i>	
Maskë kartele	<code>Resources/Language.*.resx</code>
Kartelë njëgjuhëshe gjuhe bazë	<code>Resources/Language.resx</code>
Gjedhe për përkthime të reja	<i>Empty</i>
Format kartelash	<i>.NET resource file</i>

**Shihni edhe:**

.NET Resource files (.resx), [updating-target-files](#), [Spastro kartela përkthimi](#)

## 1.10.23 ResourceDictionary files

Të reja në versionin 4.13.

ResourceDictionary is a monolingual XML file format used to package localizable string resources for Windows Presentation Foundation (WPF) applications.

Typical Weblate <i>Component configuration</i>	
Maskë kartele	<code>Languages/*.xaml</code>
Kartelë njëgjuhëshe gjuhe bazë	<code>Language/en.xaml</code>
Gjedhe për përkthime të reja	<i>Empty</i>
Format kartelash	<i>ResourceDictionary file</i>

**Shihni edhe:**

Flat XML, [Kartelë XML e sheshë](#), [updating-target-files](#), [Spastro kartela përkthimi](#)

### 1.10.24 Kartela CSV

Të reja në versionin 2.4.

CSV files can contain a simple list of source and translation. Weblate supports the following files:

- Files with header defining fields (location, source, target, ID, fuzzy, context, translator\_comments, developer\_comments). This is the recommended approach, as it is the least error prone. Choose *CSV file* as a file format.
- Files with two fields—source and translation (in this order). Choose *Simple CSV file* as a file format.
- Headerless files with fields in order defined by the [translate-toolkit](#): location, source, target, ID, fuzzy, context, translator\_comments, developer\_comments. Choose *CSV file* as a file format.
- Remember to define *Kartelë njëgjuhëshe gjuhe bazë* when your files are monolingual (see *Formate dygjuhësh dhe njëgjuhësh*).

**Ndihmëz:** By default, the CSV format does autodetection of file encoding. This can be unreliable in some corner cases and causes performance penalty. Please choose file format variant with encoding to avoid this (for example *CSV file (UTF-8)*).

**Sinjalizim:** The CSV format currently automatically detects the dialect of the CSV file. In some cases the automatic detection might fail and you will get mixed results. This is especially true for CSV files with newlines in the values. As a workaround it is recommended to omit quoting characters.

Shembull kartele:

Thank you for using Weblate.,Děkujeme za použití Weblate.

Typical Weblate <i>Component configuration</i> for bilingual CSV	
Maskë kartele	locale/*.csv
Kartelë njëgjuhëshe gjuhe bazë	<i>Empty</i>
Gjedhe për përkthime të reja	locale/en.csv
Format kartelash	<i>Kartelë CSV</i>

Typical Weblate <i>Component configuration</i> for monolingual CSV	
Maskë kartele	locale/*.csv
Kartelë njëgjuhëshe gjuhe bazë	locale/en.csv
Gjedhe për përkthime të reja	locale/en.csv
Format kartelash	<i>Simple CSV file</i>

### Multivalue CSV file

Të reja në versionin 4.13.

This variant of the CSV files allows storing multiple translations per string.

**Shihni edhe:**

[CSV](#)

### 1.10.25 Kartela YAML

Të reja në versionin 2.9.

The plain YAML files with string keys and values. Weblate also extract strings from lists or dictionaries.

Shembull kartele YAML:

```
weblate:
  hello: ""
  orangutan: ""
  try: ""
  thanks: ""
```

Typical Weblate <i>Component configuration</i>	
Maskë kartele	translations/messages.*.yaml
Kartelë njëgjuhëshe gjuhe bazë	translations/messages.en.yaml
Gjedhe për përkthime të reja	<i>Empty</i>
Format kartelash	<i>Kartelë YAML</i>

**Shihni edhe:**

[YAML](#), [Kartela Ruby YAML](#)

### 1.10.26 Kartela Ruby YAML

Të reja në versionin 2.9.

Ruby i18n YAML files with language as root node.

Shembull kartele Ruby i18n YAML:

```
cs:
  weblate:
    hello: ""
    orangutan: ""
    try: ""
    thanks: ""
```

Typical Weblate <i>Component configuration</i>	
Maskë kartele	translations/messages.*.yaml
Kartelë njëgjuhëshe gjuhe bazë	translations/messages.en.yaml
Gjedhe për përkthime të reja	<i>Empty</i>
Format kartelash	<i>Kartelë Ruby YAML</i>

**Shihni edhe:**

[YAML](#), [Kartela YAML](#)



## 1.10.27 Kartela DTD

Të reja në versionin 2.18.

Shembull kartele DTD:

```
<!ENTITY hello "">
<!ENTITY orangutan "">
<!ENTITY try "">
<!ENTITY thanks "">
```

Typical Weblate <i>Component configuration</i>	
Maskë kartele	locale/*.dtd
Kartelë njëgjuhëshe gjuhe bazë	locale/en.dtd
Gjedhe për përkthime të reja	<i>Empty</i>
Format kartelash	<i>Kartelë DTD</i>

**Shihni edhe:**

[Mozilla DTD format](#)

## 1.10.28 Kartelë XML e sheshtë

Të reja në versionin 3.9.

Shembull kartele XML të sheshtë:

```
<?xml version='1.0' encoding='UTF-8'?>
<root>
  <str key="hello_world">Hello World!</str>
  <str key="resource_key">Translated value.</str>
</root>
```

Typical Weblate <i>Component configuration</i>	
Maskë kartele	locale/*.xml
Kartelë njëgjuhëshe gjuhe bazë	locale/en.xml
Gjedhe për përkthime të reja	<i>Empty</i>
Format kartelash	<i>Kartelë XML e sheshtë</i>

**Shihni edhe:**

[Flat XML](#)

## 1.10.29 Kartela Windows RC

Ndryshuar në versionin 4.1: Support for Windows RC files has been rewritten.

---

**Shënim:** Support for this format is currently in beta, feedback from testing is welcome.

---

Shembull kartele Windows RC:

```
LANGUAGE LANG_CZECH, SUBLANG_DEFAULT

STRINGTABLE
BEGIN
    IDS_MSG1                "Hello, world!\n"
    IDS_MSG2                "Orangutan has %d banana.\n"
    IDS_MSG3                "Try Weblate at http://demo.weblate.org/!\n"
    IDS_MSG4                "Thank you for using Weblate."
END
```

Typical Weblate <i>Component configuration</i>	
Maskë kartele	lang/*.rc
Kartelë njëgjuhëshe gjuhe bazë	lang/en-US.rc
Gjedhe për përkthime të reja	lang/en-US.rc
Format kartelash	<i>Kartelë RC</i>

Maskë kartele	lang/*.rc
Kartelë njëgjuhëshe gjuhe bazë	lang/en-US.rc
Gjedhe për përkthime të reja	lang/en-US.rc
Format kartelash	<i>Kartelë RC</i>

### Shihni edhe:

Windows RC files

## 1.10.30 Kartela tejtëdhënash shitoreje aplikacionesh

Të reja në versionin 3.5.

Metadata used for publishing apps in various app stores can be translated. Currently the following tools are compatible:

- [Triple-T gradle-play-publisher](#)
- [Fastlane](#)
- [F-Droid](#)

The metadata consists of several textfiles, which Weblate will present as separate strings to translate.

Typical Weblate <i>Component configuration</i>	
Maskë kartele	fastlane/android/metadata/*
Kartelë njëgjuhëshe gjuhe bazë	fastlane/android/metadata/en-US
Gjedhe për përkthime të reja	fastlane/android/metadata/en-US
Format kartelash	<i>Kartela tejtëdhënash shitoreje aplikacionesh</i>

Maskë kartele	fastlane/android/metadata/*
Kartelë njëgjuhëshe gjuhe bazë	fastlane/android/metadata/en-US
Gjedhe për përkthime të reja	fastlane/android/metadata/en-US
Format kartelash	<i>Kartela tejtëdhënash shitoreje aplikacionesh</i>

---

**Ndihmëz:** In case you don't want to translate certain strings (for example changelogs), mark them read-only (see *Customizing behavior using flags*). This can be automated by the *Përpunim në masë*.

---

### 1.10.31 Kartela titrash

Të reja në versionin 3.7.

Weblate can translate various subtitle files:

- Kartelë titrash SubRip (\*.srt)
- Kartelë titrash MicroDVD (\*.sub)
- Advanced Substation Alpha subtitles file (\*.ass)
- Kartelë titrash SubStation Alpha (\*.ssa)

Typical Weblate <i>Component configuration</i>	
Maskë kartele	path/*.srt
Kartelë njëgjuhëshe gjuhe bazë	path/en.srt
Gjedhe për përkthime të reja	path/en.srt
Format kartelash	<i>Kartelë titrash SubRip</i>

**Shihni edhe:**

[Subtitles](#)

### 1.10.32 Excel Open XML

Të reja në versionin 3.2.

Excel Open XML (.xlsx) files can be imported and exported.

When uploading XLSX files for translation, be aware that only the active worksheet is considered, and there must be at least a column called `source` (which contains the source string) and a column called `target` (which contains the translation). Additionally there should be the column called `context` (which contains the context path of the translation string). If you use the XLSX download for exporting the translations into an Excel workbook, you already get a file with the correct file format.

### 1.10.33 Kartela HTML

Të reja në versionin 4.1.

---

**Shënim:** Support for this format is currently in beta, feedback from testing is welcome.

---

The translatable content is extracted from the HTML files and offered for the translation.

**Shihni edhe:**

[HTML](#)

### 1.10.34 Kartela tekst

Të reja në versionin 4.6.

---

**Shënim:** Support for this format is currently in beta, feedback from testing is welcome.

---

The translatable content is extracted from the plain text files and offered for the translation. Each paragraph is translated as a separate string.

There are three flavors of this format:

- Kartelë tekst i thjeshtë
- Kartelë tekst DokuWiki
- Kartelë tekst MediaWiki

**Shihni edhe:**

[Simple Text Documents](#)

### 1.10.35 Format OpenDocument

Të reja në versionin 4.1.

---

**Shënim:** Support for this format is currently in beta, feedback from testing is welcome.

---

The translatable content is extracted from the OpenDocument files and offered for the translation.

**Shihni edhe:**

[OpenDocument Format](#)

### 1.10.36 Format IDML

Të reja në versionin 4.1.

---

**Shënim:** Support for this format is currently in beta, feedback from testing is welcome.

---

The translatable content is extracted from the Adobe InDesign Markup Language files and offered for the translation.

### 1.10.37 TermBase eXchange format

Të reja në versionin 4.5.

TBX is an XML format for the exchange of terminology data.

Typical Weblate <i>Component configuration</i>	
Maskë kartele	<code>tbx/*.*.tbx</code>
Kartelë njëgjuhëshe gjuhe bazë	<i>Empty</i>
Gjedhe për përkthime të reja	<i>Empty</i>
Format kartelash	<i>TermBase eXchange file</i>

**Shihni edhe:**

[TBX on Wikipedia](#), [TBX](#), [Fjalorth](#)

### 1.10.38 Stringsdict format

Të reja në versionin 4.8.

**Shënim:** Support for this format is currently in beta, feedback from testing is welcome.

XML based format used by Apple which is able to store plural forms of a string.

Typical Weblate <i>Component configuration</i>		
Maskë kartele	Resources/*. <i>lproj</i> /Localizable.stringsdict	
Kartelë njëgjuhëshe gjuhe bazë	Resources/en. <i>lproj</i> /Localizable.stringsdict	or Resources/Base. <i>lproj</i> /Localizable.stringsdict
Gjedhe për përkthime të reja	<i>Empty</i>	
Format kartelash	<i>Stringsdict file</i>	

**Shihni edhe:**

[Vargje Apple iOS, Stringsdict File Format](#)

### 1.10.39 Fluent format

Të reja në versionin 4.8.

**Shënim:** Support for this format is currently in beta, feedback from testing is welcome.

Fluent is a monolingual text format that focuses on asymmetric localization: a simple string in one language can map to a complex multi-variant translation in another language.

Typical Weblate <i>Component configuration</i>	
Maskë kartele	locales/*/ <i>messages.ftl</i>
Kartelë njëgjuhëshe gjuhe bazë	locales/en/ <i>messages.ftl</i>
Gjedhe për përkthime të reja	<i>Empty</i>
Format kartelash	<i>Fluent file</i>

**Shihni edhe:**

[Project Fluent website](#)

### 1.10.40 Supporting other formats

Most formats supported by [translate-toolkit](#) which support serializing can be easily supported, but they did not (yet) receive any testing. In most cases some thin layer is needed in Weblate to hide differences in behavior of different [translate-toolkit](#) storages.

To add support for a new format, the preferred approach is to first implement support for it in the [translate-toolkit](#).

**Shihni edhe:**

[Translation Related File Formats](#)

## 1.11 Integrim kontrolli versioni

Weblate currently supports *Git* (with extended support for *GitHub pull requests*, *GitLab merge requests*, *Gitea pull requests*, *Gerrit*, *Subversion* and *Bitbucket Server pull requests*) and *Mercurial* as version control back-ends.

### 1.11.1 Hyrje në depo

The VCS repository you want to use has to be accessible to Weblate. With a publicly available repository you just need to enter the correct URL (for example `https://github.com/WeblateOrg/weblate.git`), but for private repositories or for push URLs the setup is more complex and requires authentication.

#### Accessing repositories from Hosted Weblate

For Hosted Weblate there is a dedicated push user registered on GitHub, Bitbucket, Codeberg and GitLab (with the username *weblate*, e-mail `hosted@weblate.org` and, named *Weblate push user*). You need to add this user as a collaborator and give it appropriate permission to your repository (read-only is okay for cloning, write is required for pushing). Depending on service and your organization settings, this happens immediately, or requires confirmation on the Weblate side.

The *weblate* user on GitHub accepts invitations automatically within five minutes. Manual processing might be needed on the other services, so please be patient.

Once the *weblate* user is added, you can configure *Depo kodi burim* and *URI push për depon* using the SSH protocol (for example `git@github.com:WeblateOrg/weblate.git`).

#### Depo SSH

The most frequently used method to access private repositories is based on SSH. Authorize the public Weblate SSH key (see *Kyç SSH Weblate-i*) to access the upstream repository this way.

**Sinjalizim:** On GitHub, each key can only be used once, see *Depo GitHub* and *Accessing repositories from Hosted Weblate*.

Weblate also stores the host key fingerprint upon first connection, and fails to connect to the host should it be changed later (see *Verifying SSH host keys*).

In case adjustment is needed, do so from the Weblate admin interface:

W

Weblate

Dashboard

Projects ▾

Languages ▾

Checks ▾

🔧

+

🌐

...

Manage / SSH keys

Webplate status

Backups

Translation memory

Performance report

SSH keys

Alerts

Repositories

Users

Teams

Appearance

Tools

Automatic suggestions

Billing

Public SSH key

Webplate uses SSH key to access remote repositories. The corresponding public key is found below, you can use it to grant Webplate access to a repository.

ssh-rsa  
AAAAAB3NzaC1yc2EAAAADAQABAAQDS44KQNZ8fKPCbs6hiYpnovamGbWDxygRSjmbGwjV0ZMgkux4GAuPY69M6ZeWbC1skyQJxFPcqyFCvoZniU1yVhLwpl1uYlW  
Webplate

Download private key

Known host keys

Hostname	Key type	Fingerprint
github.com	ecdsa-sha2-nistp256	p2QAMXNIC1TJYWeIOttrVc98/R1BUFWu3/LiyKgUfQM
github.com	ssh-ed25519	+DIY3wvW6TuJJhbpZisF/zLDA0zPMSvHdkr4UvCOqU
github.com	ssh-rsa	nThbg6kXUpJWGf7E1IGOCspRomTxdCARLviKw6E5SY8

Add host key

To access SSH hosts, its host key needs to be verified. You can get the host key by entering a domain name or IP for the host in the form below.

Hostname

Port

Submit

Powered by Weblate 4.16 [About Weblate](#) [Legal](#) [Contact](#) [Documentation](#) [Donate to Weblate](#)

## Kyç SSH Weblate-i

The Weblate public key is visible to all users browsing the *About* page.

Admins can generate or display the public key currently used by Weblate in the connection (from *SSH keys*) on the admin interface landing page.

---

**Shënim:** The corresponding private SSH key can not currently have a password, so make sure it is well protected.

---

---

**Ndihmëz:** Make a backup of the generated private Weblate SSH key.

---

1.11. Integrim kontrolli versioni

99

## Verifying SSH host keys

Weblate automatically stores the SSH host keys on first access and remembers them for further use.

In case you want to verify the key fingerprint before connecting to the repository, add the SSH host keys of the servers you are going to access in *Add host key*, from the same section of the admin interface. Enter the hostname you are going to access (e.g. `gitlab.com`), and press *Submit*. Verify its fingerprint matches the server you added.

The added keys with fingerprints are shown in the confirmation message:

Manage / SSH keys

Added host key for github.com with fingerprint p2QAMXNIC1TJYWeIOtrVc98/R1BUFWu3/LiyKgUfQM (ecdsa-sha2-nistp256), please verify that it is correct.

Added host key for github.com with fingerprint nThbg6kXUpJWGI7E1IGOCspRomTxdCARLviKw6E5SY8 (ssh-rsa), please verify that it is correct.

Added host key for github.com with fingerprint +DiY3wvW6TuJJhbpZisF/zLDA0zPMSvHdkr4UvCOqU (ssh-ed25519), please verify that it is correct.

Weblate status Backups Translation memory Performance report **SSH keys** Alerts Repositories Users Teams

Appearance Tools Automatic suggestions Billing

Public SSH key ⓘ

Weblate uses SSH key to access remote repositories. The corresponding public key is found below, you can use it to grant Weblate access to a repository. ⓘ

```
ssh-rsa
AAAAB3NzaC1yc2EAAAADAQABAAQDS44KQNZ8fKPCbs6hiYpnovamGbWDxygRSjmbGwjV0ZMgkux4GAuPY69M6ZeWbC1skyQJxFPcqyFCvoZniU1yVhLwp1uYlW
Weblate
```

Download private key

Known host keys ⓘ

Hostname	Key type	Fingerprint
github.com	ecdsa-sha2-nistp256	p2QAMXNIC1TJYWeIOtrVc98/R1BUFWu3/LiyKgUfQM
github.com	ssh-ed25519	+DiY3wvW6TuJJhbpZisF/zLDA0zPMSvHdkr4UvCOqU
github.com	ssh-rsa	nThbg6kXUpJWGI7E1IGOCspRomTxdCARLviKw6E5SY8

Add host key ⓘ

To access SSH hosts, its host key needs to be verified. You can get the host key by entering a domain name or IP for the host in the form below.

Hostname  Port

Submit



## Depo GitHub

Access via SSH is possible (see [Depo SSH](#)), but in case you need to access more than one repository, you will hit a GitHub limitation on allowed SSH key usage (since each key can be used only once).

In case the *Degë push* is not set, the project is forked and changes pushed through a fork. In case it is set, changes are pushed to the upstream repository and chosen branch.

For smaller deployments, use HTTPS authentication with a personal access token and your GitHub account, see [Creating an access token for command-line use](#).

For bigger setups, it is usually better to create a dedicated user for Weblate, assign it the public SSH key generated in Weblate (see [Kyç SSH Weblate-i](#)) and grant it access to all the repositories you want to translate. This approach is also used for Hosted Weblate, there is dedicated *weblate* user for that.

### Shihni edhe:

[Accessing repositories from Hosted Weblate](#)

## URL të brendshme Weblate

Share one repository setup between different components by referring to its placement as `weblate://project/component` in other(linked) components. This way linked components use the VCS repository configuration of the main(referenced) component.

**Sinjalizim:** Removing main component also removes linked components.

Weblate automatically adjusts the repository URL when creating a component if it finds a component with a matching repository setup. You can override this in the last step of the component configuration.

Arsye për të përdorur këtë:

- Saves disk space on the server, the repository is stored just once.
- Makes the updates faster, only one repository is updated.
- There is just single exported repository with Weblate translations (see [Git exporter](#)).
- Some add-ons can operate on multiple components sharing one repository, for example [Kryej «squash» për depozitime Git](#).

## Depo HTTPS

To access protected HTTPS repositories, include the username and password in the URL. Don't worry, Weblate will strip this info when the URL is shown to users (if even allowed to see the repository URL at all).

For example the GitHub URL with authentication added might look like: `https://user:your_access_token@github.com/WeblateOrg/weblate.git`.

---

**Shënim:** If your username or password contains special characters, those have to be URL encoded, for example `https://user%40example.com:%24password%23@bitbucket.org/....`

---

### Përdorim ndërmjetësi

If you need to access HTTP/HTTPS VCS repositories using a proxy server, configure the VCS to use it.

This can be done using the `http_proxy`, `https_proxy`, and `all_proxy` environment variables, (as described in the [cURL documentation](#)) or by enforcing it in the VCS configuration, for example:

```
git config --global http.proxy http://user:password@proxy.example.com:80
```

---

**Shënim:** The proxy configuration needs to be done under user running Weblate (see also *Leje sistemi kartelash*) and with `HOME=$DATA_DIR/home` (see *DATA\_DIR*), otherwise Git executed by Weblate will not use it.

---

#### Shihni edhe:

The [cURL manpage](#), [Git config documentation](#)

### 1.11.2 Git

---

**Ndihmëz:** Weblate needs Git 2.12 or newer.

---

#### Shihni edhe:

See *Hyrje në depo* for info on how to access different kinds of repositories.

#### Git me “force push”

This behaves exactly like Git itself, the only difference being that it always force pushes. This is intended only in the case of using a separate repository for translations.

**Sinjalizim:** Use with caution, as this easily leads to lost commits in your upstream repository.

### Përshtatje formësimi Git

Weblate invokes all VCS commands with `HOME=$DATA_DIR/home` (see *DATA\_DIR*), therefore editing the user configuration needs to be done in `DATA_DIR/home/.git`.

#### Git remote helpers

You can also use Git [remote helpers](#) for additionally supporting other version control systems, but be prepared to debug problems this may lead to.

At this time, helpers for Bazaar and Mercurial are available within separate repositories on GitHub: [git-remote-hg](#) and [git-remote-bzr](#). Download them manually and put somewhere in your search path (for example `~/bin`). Make sure you have the corresponding version control systems installed.

Once you have these installed, such remotes can be used to specify a repository in Weblate.

To clone the `gnuhello` project from Launchpad using Bazaar:

```
bzr::lp:gnuhello
```

For the `hello` repository from `selenic.com` using Mercurial:

```
hg::http://selenic.com/repo/hello
```

**Sinjalizim:** The inconvenience of using Git remote helpers is for example with Mercurial, the remote helper sometimes creates a new tip when pushing changes back.

### 1.11.3 GitHub pull requests

Të reja në versionin 2.3.

This adds a thin layer atop *Git* using the *GitHub API* to allow pushing translation changes as pull requests, instead of pushing directly to the repository.

*Git* pushes changes directly to a repository, while *GitHub pull requests* creates pull requests. The latter is not needed for merely accessing Git repositories.

You need to configure API credentials (*GITHUB\_CREDENTIALS*) in the Weblate settings to make this work. Once configured, you will see a *GitHub* option when selecting *Sistem kontrolli versionesh*.

**Shihni edhe:**

*Pushing changes from Weblate, GITHUB\_CREDENTIALS*

### 1.11.4 GitLab merge requests

Të reja në versionin 3.9.

This just adds a thin layer atop *Git* using the *GitLab API* to allow pushing translation changes as merge requests instead of pushing directly to the repository.

There is no need to use this to access Git repositories, ordinary *Git* works the same, the only difference is how pushing to a repository is handled. With *Git* changes are pushed directly to the repository, while *GitLab merge requests* creates merge request.

You need to configure API credentials (*GITLAB\_CREDENTIALS*) in the Weblate settings to make this work. Once configured, you will see a *GitLab* option when selecting *Sistem kontrolli versionesh*.

**Shihni edhe:**

*Pushing changes from Weblate, GITLAB\_CREDENTIALS*

### 1.11.5 Gitea pull requests

Të reja në versionin 4.12.

This just adds a thin layer atop *Git* using the *Gitea API* to allow pushing translation changes as pull requests instead of pushing directly to the repository.

There is no need to use this to access Git repositories, ordinary *Git* works the same, the only difference is how pushing to a repository is handled. With *Git* changes are pushed directly to the repository, while *Gitea pull requests* creates pull requests.

You need to configure API credentials (*GITEA\_CREDENTIALS*) in the Weblate settings to make this work. Once configured, you will see a *Gitea* option when selecting *Sistem kontrolli versionesh*.

**Shihni edhe:**

*Pushing changes from Weblate, GITEA\_CREDENTIALS*

### 1.11.6 Bitbucket Server pull requests

Të reja në versionin 4.16.

This just adds a thin layer atop *Git* using the *Bitbucket Server API* to allow pushing translation changes as pull requests instead of pushing directly to the repository.

**Sinjalizim:** This does not support Bitbucket Cloud API.

There is no need to use this to access Git repositories, ordinary *Git* works the same, the only difference is how pushing to a repository is handled. With *Git* changes are pushed directly to the repository, while *Bitbucket Server pull requests* creates pull request.

You need to configure API credentials (*BITBUCKETSERVER\_CREDENTIALS*) in the Weblate settings to make this work. Once configured, you will see a *Bitbucket Server* option when selecting *Sistem kontrolli versionesh*.

**Shihni edhe:**

*Pushing changes from Weblate, BITBUCKETSERVER\_CREDENTIALS*

### 1.11.7 Pagure merge requests

Të reja në versionin 4.3.2.

This just adds a thin layer atop *Git* using the *Pagure API* to allow pushing translation changes as merge requests instead of pushing directly to the repository.

There is no need to use this to access Git repositories, ordinary *Git* works the same, the only difference is how pushing to a repository is handled. With *Git* changes are pushed directly to the repository, while *Pagure merge requests* creates merge request.

You need to configure API credentials (*PAGURE\_CREDENTIALS*) in the Weblate settings to make this work. Once configured, you will see a *Pagure* option when selecting *Sistem kontrolli versionesh*.

**Shihni edhe:**

*Pushing changes from Weblate, PAGURE\_CREDENTIALS*

### 1.11.8 Gerrit

Të reja në versionin 2.2.

Adds a thin layer atop *Git* using the *git-review* tool to allow pushing translation changes as Gerrit review requests, instead of pushing them directly to the repository.

The Gerrit documentation has the details on the configuration necessary to set up such repositories.

### 1.11.9 Mercurial

Të reja në versionin 2.1.

Mercurial is another VCS you can use directly in Weblate.

---

**Shënim:** It should work with any Mercurial version, but there are sometimes incompatible changes to the command-line interface which breaks Weblate integration.

---

**Shihni edhe:**

See *Hyrje në depo* for info on how to access different kinds of repositories.

### 1.11.10 Subversion

Të reja në versionin 2.8.

Weblate uses [git-svn](#) to interact with [subversion](#) repositories. It is a Perl script that lets subversion be used by a Git client, enabling users to maintain a full clone of the internal repository and commit locally.

---

**Shënim:** Weblate tries to detect Subversion repository layout automatically - it supports both direct URLs for branch or repositories with standard layout (branches/, tags/ and trunk/). More info about this is to be found in the [git-svn documentation](#). If your repository does not have a standard layout and you encounter errors, try including the branch name in the repository URL and leaving branch empty.

---

Ndryshuar në versionin 2.19: Before this, only repositories using the standard layout were supported.

#### Kredenciale Subversion-i

Weblate expects you to have accepted the certificate up-front (and your credentials if needed). It will look to insert them into the `DATA_DIR` directory. Accept the certificate by using `svn` once with the `$HOME` environment variable set to the `DATA_DIR`:

```
# Use DATA_DIR as configured in Weblate settings.py, it is /app/data in the Docker
HOME=${DATA_DIR}/home svn co https://svn.example.com/example
```

**Shihni edhe:**

`DATA_DIR`

### 1.11.11 Kartela vendore

### 1.11.12 Git

---

**Ndihmëz:** Underneath, this uses [Git](#). It requires Git installed and allows you to switch to using Git natively with full history of your translations.

---

Të reja në versionin 3.8.

Weblate can also operate without a remote VCS. The initial translations are imported by uploading them. Later you can replace individual files by file upload, or add translation strings directly from Weblate (currently available only for monolingual translations).

In the background Weblate creates a Git repository for you and all changes are tracked in. In case you later decide to use a VCS to store the translations, you already have a repository within Weblate can base your integration on.

## 1.12 Weblate's REST API

Të reja në versionin 2.6: The REST API is available since Weblate 2.6.

The API is accessible on the `/api/` URL and it is based on [Django REST framework](#). You can use it directly or by *Klient Weblate*.

### 1.12.1 Authentication and generic parameters

The public project API is available without authentication, though unauthenticated requests are heavily throttled (by default to 100 requests per day), so it is recommended to use authentication. The authentication uses a token, which you can get in your profile. Use it in the `Authorization` header:

**ANY** /

Generic request behaviour for the API, the headers, status codes and parameters here apply to all endpoints as well.

#### Query Parameters

- **format** – Response format (overrides `Accept`). Possible values depends on REST framework setup, by default `json` and `api` are supported. The latter provides web browser interface for API.
- **page** – Returns given page of paginated results (use `next` and `previous` fields in response to automate the navigation).

#### Request Headers

- `Accept` – the response content type depends on `Accept` header
- `Authorization` – optional token to authenticate as `Authorization: Token YOUR-TOKEN`

#### Response Headers

- `Content-Type` – this depends on `Accept` header of request
- `Allow` – list of allowed HTTP methods on object

#### Response JSON Object

- **detail** (*string*) – verbose description of the result (for HTTP status codes other than 200 OK)
- **count** (*int*) – total item count for object lists
- **next** (*string*) – next page URL for object lists
- **previous** (*string*) – previous page URL for object lists
- **results** (*array*) – results for object lists
- **url** (*string*) – URL to access this resource using API
- **web\_url** (*string*) – URL to access this resource using web browser

#### Status Codes

- 200 OK – when request was correctly handled
- 201 Created – when a new object was created successfully
- 204 No Content – when an object was deleted successfully
- 400 Bad Request – when form parameters are missing
- 403 Forbidden – when access is denied
- 429 Too Many Requests – when throttling is in place

## Authentication tokens

Ndryshuar në versionin 4.10: Project scoped tokens were introduced in the 4.10 release.

Each user has his personal access token which can be obtained in the user profile. Newly generated user tokens have the `wlu_` prefix.

It is possible to create project scoped tokens for API access to given project only. These tokens can be identified by the `wlp_` prefix.

## Authentication examples

### Example request:

```
GET /api/ HTTP/1.1
Host: example.com
Accept: application/json, text/javascript
Authorization: Token YOUR-TOKEN
```

### Example response:

```
HTTP/1.0 200 OK
Date: Fri, 25 Mar 2016 09:46:12 GMT
Server: WSGIServer/0.1 Python/2.7.11+
Vary: Accept, Accept-Language, Cookie
X-Frame-Options: SAMEORIGIN
Content-Type: application/json
Content-Language: en
Allow: GET, HEAD, OPTIONS

{
  "projects": "http://example.com/api/projects/",
  "components": "http://example.com/api/components/",
  "translations": "http://example.com/api/translations/",
  "languages": "http://example.com/api/languages/"
}
```

### CURL example:

```
curl \
  -H "Authorization: Token TOKEN" \
  https://example.com/api/
```

## Passing Parameters Examples

For the `POST` method the parameters can be specified either as form submission (*application/x-www-form-urlencoded*) or as JSON (*application/json*).

### Form request example:

```
POST /api/projects/hello/repository/ HTTP/1.1
Host: example.com
Accept: application/json
Content-Type: application/x-www-form-urlencoded
Authorization: Token TOKEN

operation=pull
```

### JSON request example:

```
POST /api/projects/hello/repository/ HTTP/1.1
Host: example.com
Accept: application/json
Content-Type: application/json
Authorization: Token TOKEN
Content-Length: 20

{"operation": "pull"}
```

### CURL example:

```
curl \
  -d operation=pull \
  -H "Authorization: Token TOKEN" \
  http://example.com/api/components/hello/weblate/repository/
```

### CURL JSON example:

```
curl \
  --data-binary '{"operation": "pull"}' \
  -H "Content-Type: application/json" \
  -H "Authorization: Token TOKEN" \
  http://example.com/api/components/hello/weblate/repository/
```

## API rate limiting

The API requests are rate limited; the default configuration limits it to 100 requests per day for anonymous users and 5000 requests per hour for authenticated users.

Rate limiting can be adjusted in the `settings.py`; see [Throttling in Django REST framework documentation](#) for more details how to configure it.

In the Docker container this can be configured using `WEBLATE_API_RATELIMIT_ANON` and `WEBLATE_API_RATELIMIT_USER`.

The status of rate limiting is reported in following headers:

X-RateLimit-Limit	Rate limiting limit of requests to perform
X-RateLimit-Remaining	Remaining limit of requests
X-RateLimit-Reset	Number of seconds until ratelimit window resets

Ndryshuar në versionin 4.1: Added ratelimiting status headers.

### Shihni edhe:

*Rate limiting*, *Rate limiting*, `WEBLATE_API_RATELIMIT_ANON`, `WEBLATE_API_RATELIMIT_USER`

## 1.12.2 API Entry Point

### GET /api/

The API root entry point.

#### Example request:

```
GET /api/ HTTP/1.1
Host: example.com
Accept: application/json, text/javascript
Authorization: Token YOUR-TOKEN
```



**Example response:**

```

HTTP/1.0 200 OK
Date: Fri, 25 Mar 2016 09:46:12 GMT
Server: WSGIServer/0.1 Python/2.7.11+
Vary: Accept, Accept-Language, Cookie
X-Frame-Options: SAMEORIGIN
Content-Type: application/json
Content-Language: en
Allow: GET, HEAD, OPTIONS

{
  "projects": "http://example.com/api/projects/",
  "components": "http://example.com/api/components/",
  "translations": "http://example.com/api/translations/",
  "languages": "http://example.com/api/languages/"
}

```

### 1.12.3 Përdorues

Të reja në versionin 4.0.

**GET /api/users/**

Returns a list of users if you have permissions to see manage users. If not, then you get to see only your own details.

**Shihni edhe:**

Users object attributes are documented at [GET /api/users/\(str:username\)/](#).

**POST /api/users/**

Creates a new user.

**Parameters**

- **username** (*string*) – Emër përdoruesi
- **full\_name** (*string*) – User full name
- **email** (*string*) – User email
- **is\_superuser** (*boolean*) – Is user superuser? (optional)
- **is\_active** (*boolean*) – Is user active? (optional)
- **is\_bot** (*boolean*) – Is user bot? (optional) (used for project scoped tokens)

**GET /api/users/(str: username) /**

Returns information about users.

**Parameters**

- **username** (*string*) – User's username

**Response JSON Object**

- **username** (*string*) – username of a user
- **full\_name** (*string*) – full name of a user
- **email** (*string*) – email of a user
- **is\_superuser** (*boolean*) – whether the user is a super user
- **is\_active** (*boolean*) – whether the user is active
- **is\_bot** (*boolean*) – whether the user is bot (used for project scoped tokens)

- **date\_joined** (*string*) – date the user is created
- **groups** (*array*) – link to associated groups; see *GET /api/groups/(int:id)/*

Example JSON data:

```
{
  "email": "user@example.com",
  "full_name": "Example User",
  "username": "exampleusername",
  "groups": [
    "http://example.com/api/groups/2/",
    "http://example.com/api/groups/3/"
  ],
  "is_superuser": true,
  "is_active": true,
  "is_bot": false,
  "date_joined": "2020-03-29T18:42:42.617681Z",
  "url": "http://example.com/api/users/exampleusername/",
  "statistics_url": "http://example.com/api/users/exampleusername/statistics/"
}
```

**PUT /api/users/(str: username) /**

Changes the user parameters.

#### Parameters

- **username** (*string*) – User's username

#### Response JSON Object

- **username** (*string*) – username of a user
- **full\_name** (*string*) – full name of a user
- **email** (*string*) – email of a user
- **is\_superuser** (*boolean*) – whether the user is a super user
- **is\_active** (*boolean*) – whether the user is active
- **is\_bot** (*boolean*) – whether the user is bot (used for project scoped tokens)
- **date\_joined** (*string*) – date the user is created

**PATCH /api/users/(str: username) /**

Changes the user parameters.

#### Parameters

- **username** (*string*) – User's username

#### Response JSON Object

- **username** (*string*) – username of a user
- **full\_name** (*string*) – full name of a user
- **email** (*string*) – email of a user
- **is\_superuser** (*boolean*) – whether the user is a super user
- **is\_active** (*boolean*) – whether the user is active
- **is\_bot** (*boolean*) – whether the user is bot (used for project scoped tokens)
- **date\_joined** (*string*) – date the user is created

**DELETE** /api/users/ (str: username) /

Deletes all user information and marks the user inactive.

**Parameters**

- **username** (string) – User's username

**POST** /api/users/ (str: username) /groups/

Associate groups with a user.

**Parameters**

- **username** (string) – User's username

**Form Parameters**

- **string group\_id** – The unique group ID

**DELETE** /api/users/ (str: username) /groups/

Të reja në versionin 4.13.1.

Remove user from a group.

**Parameters**

- **username** (string) – User's username

**Form Parameters**

- **string group\_id** – The unique group ID

**GET** /api/users/ (str: username) /statistics/

List statistics of a user.

**Parameters**

- **username** (string) – User's username

**Response JSON Object**

- **translated** (int) – Number of translations by user
- **suggested** (int) – Number of suggestions by user
- **uploaded** (int) – Number of uploads by user
- **commented** (int) – Number of comments by user
- **languages** (int) – Number of languages user can translate

**GET** /api/users/ (str: username) /notifications/

List subscriptions of a user.

**Parameters**

- **username** (string) – User's username

**POST** /api/users/ (str: username) /notifications/

Associate subscriptions with a user.

**Parameters**

- **username** (string) – User's username

**Request JSON Object**

- **notification** (string) – Name of notification registered
- **scope** (int) – Scope of notification from the available choices
- **frequency** (int) – Frequency choices for notifications

**GET** /api/users/ (str: username) /notifications/  
int: subscription\_id/

Get a subscription associated with a user.

#### Parameters

- **username** (*string*) – User's username
- **subscription\_id** (*int*) – ID of notification registered

**PUT** /api/users/ (**str:** *username*) /notifications/  
**int:** *subscription\_id*/

Edit a subscription associated with a user.

#### Parameters

- **username** (*string*) – User's username
- **subscription\_id** (*int*) – ID of notification registered

#### Request JSON Object

- **notification** (*string*) – Name of notification registered
- **scope** (*int*) – Scope of notification from the available choices
- **frequency** (*int*) – Frequency choices for notifications

**PATCH** /api/users/ (**str:** *username*) /notifications/  
**int:** *subscription\_id*/

Edit a subscription associated with a user.

#### Parameters

- **username** (*string*) – User's username
- **subscription\_id** (*int*) – ID of notification registered

#### Request JSON Object

- **notification** (*string*) – Name of notification registered
- **scope** (*int*) – Scope of notification from the available choices
- **frequency** (*int*) – Frequency choices for notifications

**DELETE** /api/users/ (**str:** *username*) /notifications/  
**int:** *subscription\_id*/

Delete a subscription associated with a user.

#### Parameters

- **username** (*string*) – User's username
- **subscription\_id** – Name of notification registered
- **subscription\_id** – int

## 1.12.4 Grupe

Të reja në versionin 4.0.

**GET** /api/groups/

Returns a list of groups if you have permissions to see manage groups. If not, then you get to see only the groups the user is a part of.

#### Shihni edhe:

Group object attributes are documented at [GET /api/groups/\(int:id\)/](#).

**POST /api/groups/**

Creates a new group.

**Parameters**

- **name** (*string*) – Emër grupi
- **project\_selection** (*int*) – Group of project selection from given options
- **language\_selection** (*int*) – Group of languages selected from given options
- **defining\_project** (*str*) – link to the defining project, used for *Managing per-project access control*; see [GET /api/projects/\(string:project\)/](#)

**GET /api/groups/(int: id)/**

Returns information about group.

**Parameters**

- **id** (*int*) – Group's ID

**Response JSON Object**

- **name** (*string*) – name of a group
- **project\_selection** (*int*) – integer corresponding to group of projects
- **language\_selection** (*int*) – integer corresponding to group of languages
- **roles** (*array*) – link to associated roles; see [GET /api/roles/\(int:id\)/](#)
- **projects** (*array*) – link to associated projects; see [GET /api/projects/\(string:project\)/](#)
- **components** (*array*) – link to associated components; see [GET /api/components/\(string:project\)/\(string:component\)/](#)
- **componentlists** (*array*) – link to associated componentlist; see [GET /api/component-lists/\(str:slug\)/](#)
- **defining\_project** (*str*) – link to the defining project, used for *Managing per-project access control*; see [GET /api/projects/\(string:project\)/](#)

**Example JSON data:**

```
{
  "name": "Guests",
  "defining_project": null,
  "project_selection": 3,
  "language_selection": 1,
  "url": "http://example.com/api/groups/1/",
  "roles": [
    "http://example.com/api/roles/1/",
    "http://example.com/api/roles/2/"
  ],
  "languages": [
    "http://example.com/api/languages/en/",
    "http://example.com/api/languages/cs/"
  ],
  "projects": [
    "http://example.com/api/projects/demo1/",
    "http://example.com/api/projects/demo/"
  ],
  "componentlist": "http://example.com/api/component-lists/new/",
  "components": [
    "http://example.com/api/components/demo/weblate/"
  ]
}
```

**PUT** `/api/groups/(int: id)/`

Changes the group parameters.

**Parameters**

- **id** (*int*) – Group's ID

**Response JSON Object**

- **name** (*string*) – name of a group
- **project\_selection** (*int*) – integer corresponding to group of projects
- **language\_selection** (*int*) – integer corresponding to group of Languages

**PATCH** `/api/groups/(int: id)/`

Changes the group parameters.

**Parameters**

- **id** (*int*) – Group's ID

**Response JSON Object**

- **name** (*string*) – name of a group
- **project\_selection** (*int*) – integer corresponding to group of projects
- **language\_selection** (*int*) – integer corresponding to group of languages

**DELETE** `/api/groups/(int: id)/`

Deletes the group.

**Parameters**

- **id** (*int*) – Group's ID

**POST** `/api/groups/(int: id)/roles/`

Associate roles with a group.

**Parameters**

- **id** (*int*) – Group's ID

**Form Parameters**

- **string role\_id** – The unique role ID

**POST** `/api/groups/(int: id)/components/`

Associate components with a group.

**Parameters**

- **id** (*int*) – Group's ID

**Form Parameters**

- **string component\_id** – The unique component ID

**DELETE** `/api/groups/(int: id)/components/`

**int:** *component\_id*

Delete component from a group.

**Parameters**

- **id** (*int*) – Group's ID
- **component\_id** (*int*) – The unique component ID

**POST** `/api/groups/(int: id)/projects/`

Associate projects with a group.

**Parameters**

- **id** (*int*) – Group's ID

**Form Parameters**

- **string** **project\_id** – The unique project ID

**DELETE** `/api/groups/(int: id)/projects/`

**int:** *project\_id*

Delete project from a group.

**Parameters**

- **id** (*int*) – Group's ID
- **project\_id** (*int*) – The unique project ID

**POST** `/api/groups/(int: id)/languages/`

Associate languages with a group.

**Parameters**

- **id** (*int*) – Group's ID

**Form Parameters**

- **string** **language\_code** – The unique language code

**DELETE** `/api/groups/(int: id)/languages/`

**string:** *language\_code*

Delete language from a group.

**Parameters**

- **id** (*int*) – Group's ID
- **language\_code** (*string*) – The unique language code

**POST** `/api/groups/(int: id)/componentlists/`

Associate componentlists with a group.

**Parameters**

- **id** (*int*) – Group's ID

**Form Parameters**

- **string** **component\_list\_id** – The unique componentlist ID

**DELETE** `/api/groups/(int: id)/componentlists/`

**int:** *component\_list\_id*

Delete componentlist from a group.

**Parameters**

- **id** (*int*) – Group's ID
- **component\_list\_id** (*int*) – The unique componentlist ID

### 1.12.5 Role

#### GET /api/roles/

Returns a list of all roles associated with user. If user is superuser, then list of all existing roles is returned.

##### Shihni edhe:

Roles object attributes are documented at [GET /api/roles/\(int:id\)/](#).

#### POST /api/roles/

Creates a new role.

##### Parameters

- **name** (*string*) – Role name
- **permissions** (*array*) – List of codenames of permissions

#### GET /api/roles/(int: id) /

Returns information about a role.

##### Parameters

- **id** (*int*) – Role ID

##### Response JSON Object

- **name** (*string*) – Role name
- **permissions** (*array*) – list of codenames of permissions

##### Example JSON data:

```
{
  "name": "Access repository",
  "permissions": [
    "vcs.access",
    "vcs.view"
  ],
  "url": "http://example.com/api/roles/1/",
}
```

#### PUT /api/roles/(int: id) /

Changes the role parameters.

##### Parameters

- **id** (*int*) – Role's ID

##### Response JSON Object

- **name** (*string*) – Role name
- **permissions** (*array*) – list of codenames of permissions

#### PATCH /api/roles/(int: id) /

Changes the role parameters.

##### Parameters

- **id** (*int*) – Role's ID

##### Response JSON Object

- **name** (*string*) – Role name
- **permissions** (*array*) – list of codenames of permissions



**DELETE** `/api/roles/(int: id) /`

Deletes the role.

#### Parameters

- **id** (*int*) – Role's ID

### 1.12.6 Gjuhë

**GET** `/api/languages/`

Returns a list of all languages.

#### Shihni edhe:

Language object attributes are documented at `GET /api/languages/(string: language) /`.

**POST** `/api/languages/`

Creates a new language.

#### Parameters

- **code** (*string*) – Emër gjuhe
- **name** (*string*) – Emër gjuhe
- **direction** (*string*) – Drejtim teksti
- **population** (*int*) – Numër folësish
- **plural** (*object*) – Language plural formula and number

**GET** `/api/languages/(string: language) /`

Returns information about a language.

#### Parameters

- **language** (*string*) – Kod gjuhe

#### Response JSON Object

- **code** (*string*) – Kod gjuhe
- **direction** (*string*) – Drejtim teksti
- **plural** (*object*) – Object of language plural information
- **aliases** (*array*) – Array of aliases for language

#### Request JSON Object

- **population** (*int*) – Numër folësish

#### Example JSON data:

```
{
  "code": "en",
  "direction": "ltr",
  "name": "English",
  "population": 159034349015,
  "plural": {
    "id": 75,
    "source": 0,
    "number": 2,
    "formula": "n != 1",
    "type": 1
  },
  "aliases": [
```

(vazhdon në faqen pasuese)

(vazhduar nga faqja e mëparshme)

```

    "english",
    "en_en",
    "base",
    "source",
    "eng"
  ],
  "url": "http://example.com/api/languages/en/",
  "web_url": "http://example.com/languages/en/",
  "statistics_url": "http://example.com/api/languages/en/statistics/"
}

```

**PUT** /api/languages/ (string: *language*) /

Changes the language parameters.

**Parameters**

- **language** (*string*) – Language's code

**Request JSON Object**

- **name** (*string*) – Emër gjuhe
- **direction** (*string*) – Drejtim teksti
- **population** (*int*) – Numër folësish
- **plural** (*object*) – Language plural details

**PATCH** /api/languages/ (string: *language*) /

Changes the language parameters.

**Parameters**

- **language** (*string*) – Language's code

**Request JSON Object**

- **name** (*string*) – Emër gjuhe
- **direction** (*string*) – Drejtim teksti
- **population** (*int*) – Numër folësish
- **plural** (*object*) – Language plural details

**DELETE** /api/languages/ (string: *language*) /

Deletes the language.

**Parameters**

- **language** (*string*) – Language's code

**GET** /api/languages/ (string: *language*) /statistics/

Returns statistics for a language.

**Parameters**

- **language** (*string*) – Kod gjuhe

**Response JSON Object**

- **total** (*int*) – total number of strings
- **total\_words** (*int*) – total number of words
- **last\_change** (*timestamp*) – last changes in the language
- **recent\_changes** (*int*) – total number of changes
- **translated** (*int*) – number of translated strings

- **translated\_percent** (*float*) – percentage of translated strings
- **translated\_words** (*int*) – number of translated words
- **translated\_words\_percent** (*int*) – percentage of translated words
- **translated\_chars** (*int*) – number of translated characters
- **translated\_chars\_percent** (*int*) – percentage of translated characters
- **total\_chars** (*int*) – number of total characters
- **fuzzy** (*int*) – number of fuzzy (marked for edit) strings
- **fuzzy\_percent** (*int*) – percentage of fuzzy (marked for edit) strings
- **failing** (*int*) – number of failing strings
- **failing** – percentage of failing strings

### 1.12.7 Projekte

**GET** /api/projects/

Returns a list of all projects.

**Shihni edhe:**

Project object attributes are documented at [GET /api/projects/\(string:project\)/](#).

**POST** /api/projects/

Të reja në versionin 3.9.

Creates a new project.

**Parameters**

- **name** (*string*) – Emër projekti
- **slug** (*string*) – Project slug
- **web** (*string*) – Sajt projekti

**GET** /api/projects/(string: project) /

Returns information about a project.

**Parameters**

- **project** (*string*) – Identifikues URL-je projekti

**Response JSON Object**

- **name** (*string*) – emër projekti
- **slug** (*string*) – project slug
- **web** (*string*) – project website
- **components\_list\_url** (*string*) – URL to components list; see [GET /api/projects/\(string:project\)/components/](#)
- **repository\_url** (*string*) – URL to repository status; see [GET /api/projects/\(string:project\)/repository/](#)
- **changes\_list\_url** (*string*) – URL to changes list; see [GET /api/projects/\(string:project\)/changes/](#)
- **translation\_review** (*boolean*) – *Aktivizoni shqyrtime*
- **source\_review** (*boolean*) – *Aktivizo shqyrtime burimi*
- **set\_language\_team** (*boolean*) – *Caktoni krye «Language-Team»*

- **enable\_hooks** (*boolean*) – Aktivizoni hook-e
- **instructions** (*string*) – Udhëzime përkthimi
- **language\_aliases** (*string*) – Aliase gjuhe

Example JSON data:

```
{
  "name": "Hello",
  "slug": "hello",
  "url": "http://example.com/api/projects/hello/",
  "web": "https://weblate.org/",
  "web_url": "http://example.com/projects/hello/"
}
```

**PATCH** /api/projects/ (*string: project*) /

Të reja në versionin 4.3.

Edit a project by a **PATCH** request.

#### Parameters

- **project** (*string*) – Identifikues URL-je projekti
- **component** (*string*) – Identifikues URL-je përbërësi

**PUT** /api/projects/ (*string: project*) /

Të reja në versionin 4.3.

Edit a project by a **PUT** request.

#### Parameters

- **project** (*string*) – Identifikues URL-je projekti

**DELETE** /api/projects/ (*string: project*) /

Të reja në versionin 3.9.

Deletes a project.

#### Parameters

- **project** (*string*) – Identifikues URL-je projekti

**GET** /api/projects/ (*string: project*) /changes/

Returns a list of project changes. This is essentially a project scoped **GET** /api/changes/ accepting same params.

#### Parameters

- **project** (*string*) – Identifikues URL-je projekti

#### Response JSON Object

- **results** (*array*) – array of component objects; see **GET** /api/changes/ (*int:id*) /

**GET** /api/projects/ (*string: project*) /repository/

Returns information about VCS repository status. This endpoint contains only an overall summary for all repositories for the project. To get more detailed status use **GET** /api/components/ (*string:project*) / (*string:component*) /repository/.

#### Parameters

- **project** (*string*) – Identifikues URL-je projekti

#### Response JSON Object

- **needs\_commit** (*boolean*) – whether there are any pending changes to commit

- **needs\_merge** (*boolean*) – whether there are any upstream changes to merge
- **needs\_push** (*boolean*) – whether there are any local changes to push

Example JSON data:

```
{
  "needs_commit": true,
  "needs_merge": false,
  "needs_push": true
}
```

**POST** /api/projects/(string: *project*)/repository/

Performs given operation on the VCS repository.

#### Parameters

- **project** (*string*) – Identifikues URL-je projekti

#### Request JSON Object

- **operation** (*string*) – Operation to perform: one of push, pull, commit, reset, cleanup, file-sync

#### Response JSON Object

- **result** (*boolean*) – result of the operation

CURL example:

```
curl \
  -d operation=pull \
  -H "Authorization: Token TOKEN" \
  http://example.com/api/projects/hello/repository/
```

JSON request example:

```
POST /api/projects/hello/repository/ HTTP/1.1
Host: example.com
Accept: application/json
Content-Type: application/json
Authorization: Token TOKEN
Content-Length: 20

{"operation": "pull"}
```

JSON response example:

```
HTTP/1.0 200 OK
Date: Tue, 12 Apr 2016 09:32:50 GMT
Server: WSGIServer/0.1 Python/2.7.11+
Vary: Accept, Accept-Language, Cookie
X-Frame-Options: SAMEORIGIN
Content-Type: application/json
Content-Language: en
Allow: GET, POST, HEAD, OPTIONS

{"result": true}
```

**GET** /api/projects/(string: *project*)/components/

Returns a list of translation components in the given project.

#### Parameters

- **project** (*string*) – Identifikues URL-je projekti

### Response JSON Object

- **results** (*array*) – array of component objects; see `GET /api/components/(string:project)/(string:component)/`

**POST /api/projects/(string: project)/components/**

Të reja në versionin 3.9.

Ndryshuar në versionin 4.3: The `zipfile` and `docfile` parameters are now accepted for VCS-less components, see [Kartela vendore](#).

Ndryshuar në versionin 4.6: The cloned repositories are now automatically shared within a project using [URL të brendshme Weblate](#). Use `disable_autoshare` to turn off this.

Creates translation components in the given project.

---

**Ndihmëz:** Use [URL të brendshme Weblate](#) when creating multiple components from a single VCS repository.

---

---

**Shënim:** Most of the component creation happens in the background. Check the `task_url` attribute of created component and follow the progress there.

---

### Parameters

- **project** (*string*) – Identifikues URL-je projekti

### Form Parameters

- **file zipfile** – ZIP file to upload into Weblate for translations initialization
- **file docfile** – Dokument për përkthim
- **boolean disable\_autoshare** – Disables automatic repository sharing via [URL të brendshme Weblate](#).

### Request JSON Object

- **object** – Component parameters, see `GET /api/components/(string:project)/(string:component)/`

### Response JSON Object

- **result** (*object*) – Created component object; see `GET /api/components/(string:project)/(string:component)/`

JSON can not be used when uploading the files using the `zipfile` and `docfile` parameters. The data has to be uploaded as `multipart/form-data`.

### CURL form request example:

```
curl \
  --form docfile=@strings.html \
  --form name=Weblate \
  --form slug=weblate \
  --form file_format=html \
  --form new_lang=add \
  -H "Authorization: Token TOKEN" \
  http://example.com/api/projects/hello/components/
```

### CURL JSON request example:

```
curl \
  --data-binary '{
    "branch": "main",
    "file_format": "po",
    "filemask": "po/*.po",
    "name": "Weblate",
    "slug": "weblate",
    "repo": "https://github.com/WeblateOrg/hello.git",
    "template": "",
    "new_base": "po/hello.pot",
    "vcs": "git"
  }' \
  -H "Content-Type: application/json" \
  -H "Authorization: Token TOKEN" \
  http://example.com/api/projects/hello/components/
```

#### JSON request to create a new component from Git:

```
POST /api/projects/hello/components/ HTTP/1.1
Host: example.com
Accept: application/json
Content-Type: application/json
Authorization: Token TOKEN
Content-Length: 20

{
  "branch": "main",
  "file_format": "po",
  "filemask": "po/*.po",
  "name": "Weblate",
  "slug": "weblate",
  "repo": "https://github.com/WeblateOrg/hello.git",
  "template": "",
  "new_base": "po/hello.pot",
  "vcs": "git"
}
```

#### JSON request to create a new component from another one:

```
POST /api/projects/hello/components/ HTTP/1.1
Host: example.com
Accept: application/json
Content-Type: application/json
Authorization: Token TOKEN
Content-Length: 20

{
  "file_format": "po",
  "filemask": "po/*.po",
  "name": "Weblate",
  "slug": "weblate",
  "repo": "weblate://weblate/hello",
  "template": "",
  "new_base": "po/hello.pot",
  "vcs": "git"
}
```

#### JSON response example:

```
HTTP/1.0 200 OK
Date: Tue, 12 Apr 2016 09:32:50 GMT
```

(vazhdon në faqen pasuese)

(vazhduar nga faqja e mëparshme)

```

Server: WSGIServer/0.1 Python/2.7.11+
Vary: Accept, Accept-Language, Cookie
X-Frame-Options: SAMEORIGIN
Content-Type: application/json
Content-Language: en
Allow: GET, POST, HEAD, OPTIONS

{
  "branch": "main",
  "file_format": "po",
  "filemask": "po/*.po",
  "git_export": "",
  "license": "",
  "license_url": "",
  "name": "Weblate",
  "slug": "weblate",
  "project": {
    "name": "Hello",
    "slug": "hello",
    "source_language": {
      "code": "en",
      "direction": "ltr",
      "population": 159034349015,
      "name": "English",
      "url": "http://example.com/api/languages/en/",
      "web_url": "http://example.com/languages/en/"
    },
    "url": "http://example.com/api/projects/hello/",
    "web": "https://weblate.org/",
    "web_url": "http://example.com/projects/hello/"
  },
  "repo": "file:///home/nijel/work/weblate-hello",
  "template": "",
  "new_base": "",
  "url": "http://example.com/api/components/hello/weblate/",
  "vcs": "git",
  "web_url": "http://example.com/projects/hello/weblate/"
}

```

**GET** `/api/projects/(string: project)/languages/`

Returns paginated statistics for all languages within a project.

Të reja në versionin 3.8.

#### Parameters

- **project** (*string*) – Identifikues URL-je projekti

#### Response JSON Object

- **results** (*array*) – array of translation statistics objects
- **language** (*string*) – language name
- **code** (*string*) – language code
- **total** (*int*) – total number of strings
- **translated** (*int*) – number of translated strings
- **translated\_percent** (*float*) – percentage of translated strings
- **total\_words** (*int*) – total number of words
- **translated\_words** (*int*) – number of translated words



- **words\_percent** (*float*) – percentage of translated words

**GET** `/api/projects/(string: project)/statistics/`

Returns statistics for a project.

Të reja në versionin 3.8.

#### Parameters

- **project** (*string*) – Identifikues URL-je projekti

#### Response JSON Object

- **total** (*int*) – total number of strings
- **translated** (*int*) – number of translated strings
- **translated\_percent** (*float*) – percentage of translated strings
- **total\_words** (*int*) – total number of words
- **translated\_words** (*int*) – number of translated words
- **words\_percent** (*float*) – percentage of translated words

## 1.12.8 Përbërës

---

**Ndihmëz:** Use `POST /api/projects/(string:project)/components/` to create new components.

---

**GET** `/api/components/`

Returns a list of translation components.

#### Shihni edhe:

Component object attributes are documented at `GET /api/components/(string:project)/(string:component)/`.

**GET** `/api/components/(string: project) /  
string: component/`

Returns information about translation component.

#### Parameters

- **project** (*string*) – Identifikues URL-je projekti
- **component** (*string*) – Identifikues URL-je përbërësi

#### Response JSON Object

- **project** (*object*) – the translation project; see `GET /api/projects/(string:project)/`
- **name** (*string*) – *Emër përbërësi*
- **slug** (*string*) – *Component slug*
- **vcs** (*string*) – *Sistem kontrolli versionesh*
- **repo** (*string*) – *Depo kodi burim*
- **git\_export** (*string*) – *URL depoje të eksportuar*
- **branch** (*string*) – *Degë depoje*
- **push\_branch** (*string*) – *Degë push*
- **filemask** (*string*) – *Maskë kartele*
- **template** (*string*) – *Kartelë njëgjyheshe gjuhe bazë*

- **edit\_template** (*string*) – *Përpunoni kartelën bazë*
- **intermediate** (*string*) – *Kartelë gjuhe ndërmjetëse*
- **new\_base** (*string*) – *Gjedhe për përkthime të reja*
- **file\_format** (*string*) – *Format kartelash*
- **license** (*string*) – *Licencë përkthimi*
- **agreement** (*string*) – *Marrëveshje kontribuesi*
- **new\_lang** (*string*) – *Shtim përkthimi të ri*
- **language\_code\_style** (*string*) – *Stil kodi gjuhe*
- **source\_language** (*object*) – source language object; see `GET /api/languages/(string:language)/`
- **push** (*string*) – *URL push për depon*
- **check\_flags** (*string*) – *Flamurka përkthimi*
- **priority** (*string*) – *Përparësi*
- **enforced\_checks** (*string*) – *Kontrolle me detyrim*
- **restricted** (*string*) – *Restricted access*
- **repoweb** (*string*) – *Shfletues depoje*
- **report\_source\_bugs** (*string*) – *Adresë njoftimi të metash në vargje burim*
- **merge\_style** (*string*) – *Stil përzierjeje*
- **commit\_message** (*string*) – *Commit, add, delete, merge, add-on, and merge request messages*
- **add\_message** (*string*) – *Commit, add, delete, merge, add-on, and merge request messages*
- **delete\_message** (*string*) – *Commit, add, delete, merge, add-on, and merge request messages*
- **merge\_message** (*string*) – *Commit, add, delete, merge, add-on, and merge request messages*
- **addon\_message** (*string*) – *Commit, add, delete, merge, add-on, and merge request messages*
- **pull\_message** (*string*) – *Commit, add, delete, merge, add-on, and merge request messages*
- **allow\_translation\_propagation** (*string*) – *Lejo përhapje përkthimesh*
- **enable\_suggestions** (*string*) – *Enable suggestions*
- **suggestion\_voting** (*string*) – *Votim sugjerimesh*
- **suggestion\_autoaccept** (*string*) – *Vetëprano sugjerime*
- **push\_on\_commit** (*string*) – *Push on commit*
- **commit\_pending\_age** (*string*) – *Moshë ndryshimesh për depozitim*
- **auto\_lock\_error** (*string*) – *Kyçe, në rast gabimesh*
- **language\_regex** (*string*) – *Filtër gjuhësh*
- **variant\_regex** (*string*) – *Shprehje e rregullt variantesh*
- **repository\_url** (*string*) – URL to repository status; see `GET /api/components/(string:project)/(string:component)/repository/`

- **translations\_url** (*string*) – URL to translations list; see `GET /api/components/(string:project)/(string:component)/translations/`
- **lock\_url** (*string*) – URL to lock status; see `GET /api/components/(string:project)/(string:component)/lock/`
- **changes\_list\_url** (*string*) – URL to changes list; see `GET /api/components/(string:project)/(string:component)/changes/`
- **task\_url** (*string*) – URL to a background task (if any); see `GET /api/tasks/(str:uuid)/`

Example JSON data:

```
{
  "branch": "main",
  "file_format": "po",
  "filemask": "po/*.po",
  "git_export": "",
  "license": "",
  "license_url": "",
  "name": "Weblate",
  "slug": "weblate",
  "project": {
    "name": "Hello",
    "slug": "hello",
    "source_language": {
      "code": "en",
      "direction": "ltr",
      "population": 159034349015,
      "name": "English",
      "url": "http://example.com/api/languages/en/",
      "web_url": "http://example.com/languages/en/"
    },
    "url": "http://example.com/api/projects/hello/",
    "web": "https://weblate.org/",
    "web_url": "http://example.com/projects/hello/"
  },
  "source_language": {
    "code": "en",
    "direction": "ltr",
    "population": 159034349015,
    "name": "English",
    "url": "http://example.com/api/languages/en/",
    "web_url": "http://example.com/languages/en/"
  },
  "repo": "file:///home/nijel/work/weblate-hello",
  "template": "",
  "new_base": "",
  "url": "http://example.com/api/components/hello/weblate/",
  "vcs": "git",
  "web_url": "http://example.com/projects/hello/weblate/"
}
```

**PATCH** /api/components/(string: project) /  
string: component/

Edit a component by a **PATCH** request.

#### Parameters

- **project** (*string*) – Identifikues URL-je projekti
- **component** (*string*) – Identifikues URL-je përbërësi

- **source\_language** (*string*) – Kod gjuhe burimi projekti (opsionale)

#### Request JSON Object

- **name** (*string*) – emër përbërësi
- **slug** (*string*) – identifikues përbërësi
- **repo** (*string*) – URL depoje VCS

#### CURL example:

```
curl \
  --data-binary '{"name": "new name"}' \
  -H "Content-Type: application/json" \
  -H "Authorization: Token TOKEN" \
  PATCH http://example.com/api/projects/hello/components/
```

#### JSON request example:

```
PATCH /api/projects/hello/components/ HTTP/1.1
Host: example.com
Accept: application/json
Content-Type: application/json
Authorization: Token TOKEN
Content-Length: 20

{
  "name": "new name"
}
```

#### JSON response example:

```
HTTP/1.0 200 OK
Date: Tue, 12 Apr 2016 09:32:50 GMT
Server: WSGIServer/0.1 Python/2.7.11+
Vary: Accept, Accept-Language, Cookie
X-Frame-Options: SAMEORIGIN
Content-Type: application/json
Content-Language: en
Allow: GET, POST, HEAD, OPTIONS

{
  "branch": "main",
  "file_format": "po",
  "filemask": "po/*.po",
  "git_export": "",
  "license": "",
  "license_url": "",
  "name": "new name",
  "slug": "weblate",
  "project": {
    "name": "Hello",
    "slug": "hello",
    "source_language": {
      "code": "en",
      "direction": "ltr",
      "population": 159034349015,
      "name": "English",
      "url": "http://example.com/api/languages/en/",
      "web_url": "http://example.com/languages/en/"
    },
  },
  "url": "http://example.com/api/projects/hello/",
  "web": "https://weblate.org/",
```

(vazhdon në faqen pasuese)

(vazhduar nga faqja e mëparshme)

```

    "web_url": "http://example.com/projects/hello/"
  },
  "repo": "file:///home/nijel/work/weblate-hello",
  "template": "",
  "new_base": "",
  "url": "http://example.com/api/components/hello/weblate/",
  "vcs": "git",
  "web_url": "http://example.com/projects/hello/weblate/"
}

```

**PUT** `/api/components/(string: project) /`  
**string:** `component/`

Edit a component by a **PUT** request.

#### Parameters

- **project** (*string*) – Identifikues URL-je projekti
- **component** (*string*) – Identifikues URL-je përbërësi

#### Request JSON Object

- **branch** (*string*) – VCS repository branch
- **file\_format** (*string*) – format kartelet përkthimesh
- **filemask** (*string*) – mask of translation files in the repository
- **name** (*string*) – emër përbërësi
- **slug** (*string*) – identifikues përbërësi
- **repo** (*string*) – URL depoje VCS
- **template** (*string*) – base file for monolingual translations
- **new\_base** (*string*) – base file for adding new translations
- **vcs** (*string*) – sistem kontrolli versionesh

**DELETE** `/api/components/(string: project) /`  
**string:** `component/`

Të reja në versionin 3.9.

Fshin një përbërës.

#### Parameters

- **project** (*string*) – Identifikues URL-je projekti
- **component** (*string*) – Identifikues URL-je përbërësi

**GET** `/api/components/(string: project) /`  
**string:** `component/changes/`

Returns a list of component changes. This is essentially a component scoped **GET** `/api/changes/` accepting same params.

#### Parameters

- **project** (*string*) – Identifikues URL-je projekti
- **component** (*string*) – Identifikues URL-je përbërësi

#### Response JSON Object

- **results** (*array*) – array of component objects; see **GET** `/api/changes/(int:id)/`

**GET** `/api/components/(string: project) /`  
**string:** `component/file/`

Të reja në versionin 4.9.

Downloads all available translations associated with the component as an archive file using the requested format.

#### Parameters

- **project** (*string*) – Identifikues URL-je projekti
- **component** (*string*) – Identifikues URL-je përbërësi

#### Query Parameters

- **format** (*string*) – The archive format to use; If not specified, defaults to zip; Supported formats: zip

**GET** /api/components/(string: project) /  
string: component/screenshots/

Returns a list of component screenshots.

#### Parameters

- **project** (*string*) – Identifikues URL-je projekti
- **component** (*string*) – Identifikues URL-je përbërësi

#### Response JSON Object

- **results** (*array*) – array of component screenshots; see `GET /api/screenshots/(int:id)/`

**GET** /api/components/(string: project) /  
string: component/lock/

Returns component lock status.

#### Parameters

- **project** (*string*) – Identifikues URL-je projekti
- **component** (*string*) – Identifikues URL-je përbërësi

#### Response JSON Object

- **locked** (*boolean*) – whether component is locked for updates

Example JSON data:

```
{  
  "locked": false  
}
```

**POST** /api/components/(string: project) /  
string: component/lock/

Sets component lock status.

Response is same as `GET /api/components/(string:project)/(string:component)/lock/`.

#### Parameters

- **project** (*string*) – Identifikues URL-je projekti
- **component** (*string*) – Identifikues URL-je përbërësi

#### Request JSON Object

- **lock** – Boolean whether to lock or not.

CURL example:

```
curl \
  -d lock=true \
  -H "Authorization: Token TOKEN" \
  http://example.com/api/components/hello/weblate/repository/
```

**JSON request example:**

```
POST /api/components/hello/weblate/repository/ HTTP/1.1
Host: example.com
Accept: application/json
Content-Type: application/json
Authorization: Token TOKEN
Content-Length: 20

{"lock": true}
```

**JSON response example:**

```
HTTP/1.0 200 OK
Date: Tue, 12 Apr 2016 09:32:50 GMT
Server: WSGIServer/0.1 Python/2.7.11+
Vary: Accept, Accept-Language, Cookie
X-Frame-Options: SAMEORIGIN
Content-Type: application/json
Content-Language: en
Allow: GET, POST, HEAD, OPTIONS

{"locked": true}
```

**GET** `/api/components/(string: project) /`  
**string:** `component/repository/`

Returns information about VCS repository status.

The response is same as for `GET /api/projects/(string:project)/repository/`.

**Parameters**

- **project** (*string*) – Identifikues URL-je projekti
- **component** (*string*) – Identifikues URL-je përbërësi

**Response JSON Object**

- **needs\_commit** (*boolean*) – whether there are any pending changes to commit
- **needs\_merge** (*boolean*) – whether there are any upstream changes to merge
- **needs\_push** (*boolean*) – whether there are any local changes to push
- **remote\_commit** (*string*) – Remote commit information
- **status** (*string*) – VCS repository status as reported by VCS
- **merge\_failure** – Text describing merge failure or null if there is none

**POST** `/api/components/(string: project) /`  
**string:** `component/repository/`

Performs the given operation on a VCS repository.

See `POST /api/projects/(string:project)/repository/` for documentation.

**Parameters**

- **project** (*string*) – Identifikues URL-je projekti
- **component** (*string*) – Identifikues URL-je përbërësi

**Request JSON Object**

- **operation** (*string*) – Operation to perform: one of push, pull, commit, reset, cleanup

#### Response JSON Object

- **result** (*boolean*) – result of the operation

#### CURL example:

```
curl \
  -d operation=pull \
  -H "Authorization: Token TOKEN" \
  http://example.com/api/components/hello/weblate/repository/
```

#### JSON request example:

```
POST /api/components/hello/weblate/repository/ HTTP/1.1
Host: example.com
Accept: application/json
Content-Type: application/json
Authorization: Token TOKEN
Content-Length: 20

{"operation": "pull"}
```

#### JSON response example:

```
HTTP/1.0 200 OK
Date: Tue, 12 Apr 2016 09:32:50 GMT
Server: WSGIServer/0.1 Python/2.7.11+
Vary: Accept, Accept-Language, Cookie
X-Frame-Options: SAMEORIGIN
Content-Type: application/json
Content-Language: en
Allow: GET, POST, HEAD, OPTIONS

{"result": true}
```

**GET** /api/components/(string: *project*) /  
string: *component/monolingual\_base/*  
Downloads base file for monolingual translations.

#### Parameters

- **project** (*string*) – Identifikues URL-je projekti
- **component** (*string*) – Identifikues URL-je përbërësi

**GET** /api/components/(string: *project*) /  
string: *component/new\_template/*  
Downloads template file for new translations.

#### Parameters

- **project** (*string*) – Identifikues URL-je projekti
- **component** (*string*) – Identifikues URL-je përbërësi

**GET** /api/components/(string: *project*) /  
string: *component/translations/*  
Returns a list of translation objects in the given component.

#### Parameters

- **project** (*string*) – Identifikues URL-je projekti
- **component** (*string*) – Identifikues URL-je përbërësi



**Response JSON Object**

- **results** (*array*) – array of translation objects; see `GET /api/translations/(string:project)/(string:component)/(string:language)/`

**POST /api/components/(string: project) /string: component/translations/**

Creates new translation in the given component.

**Parameters**

- **project** (*string*) – Identifikues URL-je projekti
- **component** (*string*) – Identifikues URL-je përbërësi

**Request JSON Object**

- **language\_code** (*string*) – translation language code; see `GET /api/languages/(string:language)/`

**Response JSON Object**

- **result** (*object*) – new translation object created

**CURL example:**

```
curl \
  -d language_code=cs \
  -H "Authorization: Token TOKEN" \
  http://example.com/api/projects/hello/components/
```

**JSON request example:**

```
POST /api/projects/hello/components/ HTTP/1.1
Host: example.com
Accept: application/json
Content-Type: application/json
Authorization: Token TOKEN
Content-Length: 20

{"language_code": "cs"}
```

**JSON response example:**

```
HTTP/1.0 200 OK
Date: Tue, 12 Apr 2016 09:32:50 GMT
Server: WSGIServer/0.1 Python/2.7.11+
Vary: Accept, Accept-Language, Cookie
X-Frame-Options: SAMEORIGIN
Content-Type: application/json
Content-Language: en
Allow: GET, POST, HEAD, OPTIONS

{
  "failing_checks": 0,
  "failing_checks_percent": 0,
  "failing_checks_words": 0,
  "filename": "po/cs.po",
  "fuzzy": 0,
  "fuzzy_percent": 0.0,
  "fuzzy_words": 0,
  "have_comment": 0,
  "have_suggestion": 0,
  "is_template": false,
  "is_source": false,
```

(vazhdon në faqen pasuese)

(vazhduar nga faqja e mëparshme)

```

{
  "language": {
    "code": "cs",
    "direction": "ltr",
    "population": 1303174280,
    "name": "Czech",
    "url": "http://example.com/api/languages/cs/",
    "web_url": "http://example.com/languages/cs/"
  },
  "language_code": "cs",
  "id": 125,
  "last_author": null,
  "last_change": null,
  "share_url": "http://example.com/engage/hello/cs/",
  "total": 4,
  "total_words": 15,
  "translate_url": "http://example.com/translate/hello/weblate/cs/",
  "translated": 0,
  "translated_percent": 0.0,
  "translated_words": 0,
  "url": "http://example.com/api/translations/hello/weblate/cs/",
  "web_url": "http://example.com/projects/hello/weblate/cs/"
}

```

**GET** `/api/components/(string: project) /`  
**string:** `component/statistics/`

Returns paginated statistics for all translations within component.

Të reja në versionin 2.7.

#### Parameters

- **project** (*string*) – Identifikues URL-je projekti
- **component** (*string*) – Identifikues URL-je përbërësi

#### Response JSON Object

- **results** (*array*) – array of translation statistics objects; see `GET /api/translations/(string:project)/(string:component)/(string:language)/statistics/`

**GET** `/api/components/(string: project) /`  
**string:** `component/links/`

Returns projects linked with a component.

Të reja në versionin 4.5.

#### Parameters

- **project** (*string*) – Identifikues URL-je projekti
- **component** (*string*) – Identifikues URL-je përbërësi

#### Response JSON Object

- **projects** (*array*) – associated projects; see `GET /api/projects/(string:project)/`

**POST** `/api/components/(string: project) /`  
**string:** `component/links/`

Associate project with a component.

Të reja në versionin 4.5.

#### Parameters

- **project** (*string*) – Identifikues URL-je projekti
- **component** (*string*) – Identifikues URL-je përbërësi

#### Form Parameters

- **string project\_slug** – Project slug

**DELETE** /api/components/ (**string:** *project*) /  
**string:** *component/links/string:* *project\_slug/*

Remove association of a project with a component.

Të reja në versionin 4.5.

#### Parameters

- **project** (*string*) – Identifikues URL-je projekti
- **component** (*string*) – Identifikues URL-je përbërësi
- **project\_slug** (*string*) – Slug of the project to remove

### 1.12.9 Përkthime

**GET** /api/translations/

Returns a list of translations.

#### Shihni edhe:

Translation object attributes are documented at [GET /api/translations/\(string:project\)/\(string:component\)/\(string:language\)/](#).

**GET** /api/translations/ (**string:** *project*) /  
**string:** *component/string:* *language/*

Sjell informacion rreth një përkthimi

#### Parameters

- **project** (*string*) – Identifikues URL-je projekti
- **component** (*string*) – Identifikues URL-je përbërësi
- **language** (*string*) – Kod gjuhe përkthimi

#### Response JSON Object

- **component** (*object*) – component object; see [GET /api/components/\(string:project\)/\(string:component\)/](#)
- **failing\_checks** (*int*) – numër vargësh që s'i kalojnë kontrollet
- **failing\_checks\_percent** (*float*) – përqindje vargësh që s'i kalojnë kontrollet
- **failing\_checks\_words** (*int*) – numër fjalësh që s'i kalojnë kontrollet
- **filename** (*string*) – emër karteje përkthimi
- **fuzzy** (*int*) – number of fuzzy (marked for edit) strings
- **fuzzy\_percent** (*float*) – percentage of fuzzy (marked for edit) strings
- **fuzzy\_words** (*int*) – number of words in fuzzy (marked for edit) strings
- **have\_comment** (*int*) – numër vargësh me koment
- **have\_suggestion** (*int*) – numër vargësh me sugjerim
- **is\_template** (*boolean*) – whether the translation has a monolingual base
- **language** (*object*) – source language object; see [GET /api/languages/\(string:language\)/](#)

- **language\_code** (*string*) – language code used in the repository; this can be different from language code in the language object
- **last\_author** (*string*) – emër autori të fundit
- **last\_change** (*timestamp*) – vullë kohore e ndryshimit të fundit
- **revision** (*string*) – revision hash for the file
- **share\_url** (*string*) – URL for sharing leading to engagement page
- **total** (*int*) – total number of strings
- **total\_words** (*int*) – total number of words
- **translate\_url** (*string*) – URL për përkthim
- **translated** (*int*) – number of translated strings
- **translated\_percent** (*float*) – percentage of translated strings
- **translated\_words** (*int*) – number of translated words
- **repository\_url** (*string*) – URL to repository status; see `GET /api/translations/(string:project)/(string:component)/(string:language)/repository/`
- **file\_url** (*string*) – URL to file object; see `GET /api/translations/(string:project)/(string:component)/(string:language)/file/`
- **changes\_list\_url** (*string*) – URL to changes list; see `GET /api/translations/(string:project)/(string:component)/(string:language)/changes/`
- **units\_list\_url** (*string*) – URL to strings list; see `GET /api/translations/(string:project)/(string:component)/(string:language)/units/`

Example JSON data:

```
{
  "component": {
    "branch": "main",
    "file_format": "po",
    "filemask": "po/*.po",
    "git_export": "",
    "license": "",
    "license_url": "",
    "name": "Weblate",
    "new_base": "",
    "project": {
      "name": "Hello",
      "slug": "hello",
      "source_language": {
        "code": "en",
        "direction": "ltr",
        "population": 159034349015,
        "name": "English",
        "url": "http://example.com/api/languages/en/",
        "web_url": "http://example.com/languages/en/"
      },
      "url": "http://example.com/api/projects/hello/",
      "web": "https://weblate.org/",
      "web_url": "http://example.com/projects/hello/"
    },
    "repo": "file:///home/nijel/work/weblate-hello",
```

(vazhdon në faqen pasuese)

(vazhduar nga faqja e mëparshme)

```

    "slug": "weblate",
    "template": "",
    "url": "http://example.com/api/components/hello/weblate/",
    "vcs": "git",
    "web_url": "http://example.com/projects/hello/weblate/"
  },
  "failing_checks": 3,
  "failing_checks_percent": 75.0,
  "failing_checks_words": 11,
  "filename": "po/cs.po",
  "fuzzy": 0,
  "fuzzy_percent": 0.0,
  "fuzzy_words": 0,
  "have_comment": 0,
  "have_suggestion": 0,
  "is_template": false,
  "language": {
    "code": "cs",
    "direction": "ltr",
    "population": 1303174280,
    "name": "Czech",
    "url": "http://example.com/api/languages/cs/",
    "web_url": "http://example.com/languages/cs/"
  },
  "language_code": "cs",
  "last_author": "Weblate Admin",
  "last_change": "2016-03-07T10:20:05.499",
  "revision": "7ddfafe6daaf57fc8654cc852ea6be212b015792",
  "share_url": "http://example.com/engage/hello/cs/",
  "total": 4,
  "total_words": 15,
  "translate_url": "http://example.com/translate/hello/weblate/cs/",
  "translated": 4,
  "translated_percent": 100.0,
  "translated_words": 15,
  "url": "http://example.com/api/translations/hello/weblate/cs/",
  "web_url": "http://example.com/projects/hello/weblate/cs/"
}

```

**DELETE** `/api/translations/(string: project) /`  
**string:** `component/string: language/`

Të reja në versionin 3.9.

Fshin një përkthim.

#### Parameters

- **project** (*string*) – Identifikues URL-je projekti
- **component** (*string*) – Identifikues URL-je përbërësi
- **language** (*string*) – Kod gjuhe përkthimi

**GET** `/api/translations/(string: project) /`  
**string:** `component/string: language/changes/`

Returns a list of translation changes. This is essentially a translations-scoped `GET /api/changes/` accepting the same parameters.

#### Parameters

- **project** (*string*) – Identifikues URL-je projekti
- **component** (*string*) – Identifikues URL-je përbërësi
- **language** (*string*) – Kod gjuhe përkthimi

**Response JSON Object**

- **results** (*array*) – array of component objects; see [GET /api/changes/\(int:id\)/](#)

**GET /api/translations/(string: project) /**  
**string: component/string: language/units/**

Returns a list of translation units.

**Parameters**

- **project** (*string*) – Identifikues URL-je projekti
- **component** (*string*) – Identifikues URL-je përbërësi
- **language** (*string*) – Kod gjuhe përkthimi
- **q** (*string*) – Search query string *Kërkim* (optional)

**Response JSON Object**

- **results** (*array*) – array of component objects; see [GET /api/units/\(int:id\)/](#)

**POST /api/translations/(string: project) /**  
**string: component/string: language/units/**

Add new unit.

**Parameters**

- **project** (*string*) – Identifikues URL-je projekti
- **component** (*string*) – Identifikues URL-je përbërësi
- **language** (*string*) – Kod gjuhe përkthimi

**Request JSON Object**

- **key** (*string*) – Name of translation unit (used as key or context)
- **value** (*array*) – Source strings (use single string if not creating plural)
- **state** (*int*) – String state; see [GET /api/units/\(int:id\)/](#)

**Response JSON Object**

- **unit** (*object*) – newly created unit; see [GET /api/units/\(int:id\)/](#)

**Shihni edhe:**

*Administroni vargje*, adding-new-strings

**POST /api/translations/(string: project) /**  
**string: component/string: language/autotranslate/**

Trigger automatic translation.

**Parameters**

- **project** (*string*) – Identifikues URL-je projekti
- **component** (*string*) – Identifikues URL-je përbërësi
- **language** (*string*) – Kod gjuhe përkthimi

**Request JSON Object**

- **mode** (*string*) – Mënyrë përkthim i automatizuar
- **filter\_type** (*string*) – Automatic translation filter type
- **auto\_source** (*string*) – Automatic translation source - mt or others

- **component** (*string*) – Aktivizoni kontribut te kujtesë e përbashkët përkthimesh për projektin, që të mund të hyni te përbërës të tjerë.
- **engines** (*array*) – Motorë përkthimi nga makina
- **threshold** (*string*) – Prag vlerësimi

**GET** /api/translations/ (**string:** *project*) /  
**string:** *component/string: language/file/*

Download current translation file as it is stored in the VCS (without the *format* parameter) or converted to another format (see [Shkarkim përkthimesh](#)).

---

**Shënim:** This API endpoint uses different logic for output than rest of API as it operates on whole file rather than on data. Set of accepted *format* parameter differs and without such parameter you get translation file as stored in VCS.

---

#### Query Parameters

- **format** – File format to use; if not specified no format conversion happens; supported file formats: po, mo, xliff, xliff11, tbx, tmx, csv, xlsx, json, aresource, strings
- **q** (*string*) – Filter downloaded strings, see search, only applicable when conversion is in place (*format* is specified).

#### Parameters

- **project** (*string*) – Identifikues URL-je projekti
- **component** (*string*) – Identifikues URL-je përbërësi
- **language** (*string*) – Kod gjuhe përkthimi

**POST** /api/translations/ (**string:** *project*) /  
**string:** *component/string: language/file/*

Upload new file with translations.

#### Parameters

- **project** (*string*) – Identifikues URL-je projekti
- **component** (*string*) – Identifikues URL-je përbërësi
- **language** (*string*) – Kod gjuhe përkthimi

#### Form Parameters

- **string conflicts** – How to deal with conflicts (ignore, replace-translated or replace-approved)
- **file file** – Uploaded file
- **string email** – Email autori
- **string author** – Emër autori
- **string method** – Upload method (translate, approve, suggest, fuzzy, replace, source, add), see [Import methods](#)
- **string fuzzy** – Fuzzy (marked for edit) strings processing (*empty*, *process*, *approve*)

**CURL example:**

```
curl -X POST \
  -F file=@strings.xml \
  -H "Authorization: Token TOKEN" \
  http://example.com/api/translations/hello/android/cs/file/
```

**GET** `/api/translations/(string: project) /`  
`string: component/string: language/repository/`

Returns information about VCS repository status.

The response is same as for `GET /api/components/(string:project) /`  
`(string:component)/repository/`.

#### Parameters

- **project** (*string*) – Identifikues URL-je projekti
- **component** (*string*) – Identifikues URL-je përbërësi
- **language** (*string*) – Kod gjuhe përkthimi

**POST** `/api/translations/(string: project) /`  
`string: component/string: language/repository/`

Performs given operation on the VCS repository.

See `POST /api/projects/(string:project)/repository/` for documentation.

#### Parameters

- **project** (*string*) – Identifikues URL-je projekti
- **component** (*string*) – Identifikues URL-je përbërësi
- **language** (*string*) – Kod gjuhe përkthimi

#### Request JSON Object

- **operation** (*string*) – Operation to perform: one of push, pull, commit, reset, cleanup

#### Response JSON Object

- **result** (*boolean*) – result of the operation

**GET** `/api/translations/(string: project) /`  
`string: component/string: language/statistics/`

Returns detailed translation statistics.

Të reja në versionin 2.7.

#### Parameters

- **project** (*string*) – Identifikues URL-je projekti
- **component** (*string*) – Identifikues URL-je përbërësi
- **language** (*string*) – Kod gjuhe përkthimi

#### Response JSON Object

- **code** (*string*) – language code
- **failing** (*int*) – numër kontrollesh të dështuar
- **failing\_percent** (*float*) – përqindje kontrollesh të dështuar
- **fuzzy** (*int*) – number of fuzzy (marked for edit) strings
- **fuzzy\_percent** (*float*) – percentage of fuzzy (marked for edit) strings
- **total\_words** (*int*) – total number of words
- **translated\_words** (*int*) – number of translated words



- **last\_author** (*string*) – emër autori të fundit
- **last\_change** (*timestamp*) – datë e ndryshimit të fundit
- **name** (*string*) – language name
- **total** (*int*) – total number of strings
- **translated** (*int*) – number of translated strings
- **translated\_percent** (*float*) – percentage of translated strings
- **url** (*string*) – URL to access the translation (engagement URL)
- **url\_translate** (*string*) – URL to access the translation (real translation URL)

### 1.12.10 Kujtesë

Të reja në versionin 4.14.

**GET** /api/memory/

Returns a list of memory results.

**DELETE** /api/memory/ (int: *memory\_object\_id*) /

Deletes a memory object

#### Parameters

- **memory\_object\_id** – Memory Object ID

### 1.12.11 Njësi

A *unit* is a single piece of a translation which pairs a source string with a corresponding translated string and also contains some related metadata. The term is derived from the [Translate Toolkit](#) and XLIFF.

Të reja në versionin 2.10.

**GET** /api/units/

Returns list of translation units.

#### Parameters

- **q** (*string*) – Search query string *Kërkim* (optional)

#### Shihni edhe:

Unit object attributes are documented at [GET /api/units/\(int:id\)/](#).

**GET** /api/units/ (int: *id*) /

Ndryshuar në versionin 4.3: The `target` and `source` are now arrays to properly handle plural strings.

Returns information about translation unit.

#### Parameters

- **id** (*int*) – ID Njësie

#### Response JSON Object

- **translation** (*string*) – URL of a related translation object
- **source** (*array*) – varg burim
- **previous\_source** (*string*) – previous source string used for fuzzy matching
- **target** (*array*) – target string
- **id\_hash** (*string*) – unique identifier of the unit

- **content\_hash** (*string*) – unique identifier of the source string
- **location** (*string*) – location of the unit in source code
- **context** (*string*) – translation unit context
- **note** (*string*) – translation unit note
- **flags** (*string*) – translation unit flags
- **labels** (*array*) – translation unit labels, available on source units
- **state** (*int*) – unit state, 0 - untranslated, 10 - needs editing, 20 - translated, 30 - approved, 100 - read only
- **fuzzy** (*boolean*) – whether the unit is fuzzy or marked for review
- **translated** (*boolean*) – whether the unit is translated
- **approved** (*boolean*) – whether the translation is approved
- **position** (*int*) – unit position in translation file
- **has\_suggestion** (*boolean*) – whether the unit has suggestions
- **has\_comment** (*boolean*) – whether the unit has comments
- **has\_failing\_check** (*boolean*) – whether the unit has failing checks
- **num\_words** (*int*) – number of source words
- **priority** (*int*) – translation priority; 100 is default
- **id** (*int*) – unit identifier
- **explanation** (*string*) – String explanation, available on source units, see [Additional info on source strings](#)
- **extra\_flags** (*string*) – Additional string flags, available on source units, see [Customizing behavior using flags](#)
- **web\_url** (*string*) – URL where the unit can be edited
- **source\_unit** (*string*) – Source unit link; see `GET /api/units/(int:id)/`
- **pending** (*boolean*) – whether the unit is pending for write
- **timestamp** (*timestamp*) – string age

**PATCH** /api/units/(int: id) /

Të reja në versionin 4.3.

Performs partial update on translation unit.

#### Parameters

- **id** (*int*) – ID Njësie

#### Request JSON Object

- **state** (*int*) – unit state, 0 - untranslated, 10 - needs editing, 20 - translated, 30 - approved (need review workflow enabled, see [Shqyrtues enkas](#))
- **target** (*array*) – target string
- **explanation** (*string*) – String explanation, available on source units, see [Additional info on source strings](#)
- **extra\_flags** (*string*) – Additional string flags, available on source units, see [Customizing behavior using flags](#)

#### Response JSON Object

- **labels** (*array*) – labels, available on source units

**PUT** `/api/units/(int: id) /`

Të reja në versionin 4.3.

Performs full update on translation unit.

#### Parameters

- **id** (*int*) – ID Njësie

#### Request JSON Object

- **state** (*int*) – unit state, 0 - untranslated, 10 - needs editing, 20 - translated, 30 - approved (need review workflow enabled, see [Shqyrtues enkas](#))
- **target** (*array*) – target string
- **explanation** (*string*) – String explanation, available on source units, see [Additional info on source strings](#)
- **extra\_flags** (*string*) – Additional string flags, available on source units, see [Customizing behavior using flags](#)

#### Response JSON Object

- **labels** (*array*) – labels, available on source units

**DELETE** `/api/units/(int: id) /`

Të reja në versionin 4.3.

Deletes a translation unit.

#### Parameters

- **id** (*int*) – ID Njësie

## 1.12.12 Ndryshime

Të reja në versionin 2.10.

**GET** `/api/changes/`

Ndryshuar në versionin 4.1: Filtering of changes was introduced in the 4.1 release.

Returns a list of translation changes.

#### Shihni edhe:

Change object attributes are documented at `GET /api/changes/(int:id)/`.

#### Query Parameters

- **user** (*string*) – Username of user to filters
- **action** (*int*) – Action to filter, can be used several times
- **timestamp\_after** (*timestamp*) – ISO 8601 formatted timestamp to list changes after
- **timestamp\_before** (*timestamp*) – ISO 8601 formatted timestamp to list changes before

**GET** `/api/changes/(int: id) /`

Returns information about translation change.

#### Parameters

- **id** (*int*) – Change ID

#### Response JSON Object

- **unit** (*string*) – URL of a related unit object
- **translation** (*string*) – URL of a related translation object
- **component** (*string*) – URL of a related component object
- **user** (*string*) – URL of a related user object
- **author** (*string*) – URL of a related author object
- **timestamp** (*timestamp*) – vulë kohore e aktit
- **action** (*int*) – numeric identification of action
- **action\_name** (*string*) – text description of action
- **target** (*string*) – event changed text or detail
- **id** (*int*) – change identifier

### 1.12.13 Foto ekrani

Të reja në versionin 2.14.

**GET /api/screenshots/**

Returns a list of screenshot string information.

**Shihni edhe:**

Screenshot object attributes are documented at [GET /api/screenshots/\(int:id\)/](#).

**GET /api/screenshots/(int: id) /**

Returns information about screenshot information.

**Parameters**

- **id** (*int*) – Screenshot ID

**Response JSON Object**

- **name** (*string*) – name of a screenshot
- **component** (*string*) – URL of a related component object
- **file\_url** (*string*) – URL to download a file; see [GET /api/screenshots/\(int:id\)/file/](#)
- **units** (*array*) – link to associated source string information; see [GET /api/units/\(int:id\)/](#)

**GET /api/screenshots/(int: id) /file/**

Download the screenshot image.

**Parameters**

- **id** (*int*) – Screenshot ID

**POST /api/screenshots/(int: id) /file/**

Replace screenshot image.

**Parameters**

- **id** (*int*) – Screenshot ID

**Form Parameters**

- **file image** – Uploaded file

**CURL example:**

```
curl -X POST \
  -F image=@image.png \
  -H "Authorization: Token TOKEN" \
  http://example.com/api/screenshots/1/file/
```

#### POST /api/screenshots/(int: id)/units/

Associate source string with screenshot.

##### Parameters

- **id** (*int*) – Screenshot ID

##### Form Parameters

- **string unit\_id** – ID Njësie

##### Response JSON Object

- **name** (*string*) – name of a screenshot
- **translation** (*string*) – URL of a related translation object
- **file\_url** (*string*) – URL to download a file; see [GET /api/screenshots/\(int:id\)/file/](#)
- **units** (*array*) – link to associated source string information; see [GET /api/units/\(int:id\)/](#)

#### DELETE /api/screenshots/(int: id)/units/

**int:** *unit\_id*

Remove source string association with screenshot.

##### Parameters

- **id** (*int*) – Screenshot ID
- **unit\_id** – Source string unit ID

#### POST /api/screenshots/

Creates a new screenshot.

##### Form Parameters

- **file image** – Uploaded file
- **string name** – Emër fotoje ekrani
- **string project\_slug** – Project slug
- **string component\_slug** – Component slug
- **string language\_code** – Kod gjuhe

##### Response JSON Object

- **name** (*string*) – name of a screenshot
- **component** (*string*) – URL of a related component object
- **file\_url** (*string*) – URL to download a file; see [GET /api/screenshots/\(int:id\)/file/](#)
- **units** (*array*) – link to associated source string information; see [GET /api/units/\(int:id\)/](#)

#### PATCH /api/screenshots/(int: id)/

Edit partial information about screenshot.

##### Parameters

- **id** (*int*) – Screenshot ID

**Response JSON Object**

- **name** (*string*) – name of a screenshot
- **component** (*string*) – URL of a related component object
- **file\_url** (*string*) – URL to download a file; see [GET /api/screenshots/\(int:id\)/file/](#)
- **units** (*array*) – link to associated source string information; see [GET /api/units/\(int:id\)/](#)

**PUT /api/screenshots/(int: id) /**

Edit full information about screenshot.

**Parameters**

- **id** (*int*) – Screenshot ID

**Response JSON Object**

- **name** (*string*) – name of a screenshot
- **component** (*string*) – URL of a related component object
- **file\_url** (*string*) – URL to download a file; see [GET /api/screenshots/\(int:id\)/file/](#)
- **units** (*array*) – link to associated source string information; see [GET /api/units/\(int:id\)/](#)

**DELETE /api/screenshots/(int: id) /**

Delete screenshot.

**Parameters**

- **id** (*int*) – Screenshot ID

## 1.12.14 Shtesa

Të reja në versionin 4.4.1.

**GET /api/addons/**

Returns a list of add-ons.

**Shihni edhe:**

Add-on object attributes are documented at [GET /api/addons/\(int:id\)/](#).

**GET /api/addons/(int: id) /**

Returns information about add-on information.

**Parameters**

- **id** (*int*) – Add-on ID

**Response JSON Object**

- **name** (*string*) – name of an add-on
- **component** (*string*) – URL of a related component object
- **configuration** (*object*) – Optional add-on configuration

**Shihni edhe:**

[Shtesa](#)

**POST /api/components/(string: project) /**  
**string: component/addons/**

Creates a new add-on.

#### Parameters

- **project\_slug** (*string*) – Project slug
- **component\_slug** (*string*) – Component slug

#### Request JSON Object

- **name** (*string*) – name of an add-on
- **configuration** (*object*) – Optional add-on configuration

**PATCH** /api/addons/ (int: id) /

Edit partial information about add-on.

#### Parameters

- **id** (*int*) – Add-on ID

#### Response JSON Object

- **configuration** (*object*) – Optional add-on configuration

**PUT** /api/addons/ (int: id) /

Edit full information about add-on.

#### Parameters

- **id** (*int*) – Add-on ID

#### Response JSON Object

- **configuration** (*object*) – Optional add-on configuration

**DELETE** /api/addons/ (int: id) /

Delete add-on.

#### Parameters

- **id** (*int*) – Add-on ID

## 1.12.15 Lista përbërësish

Të reja në versionin 4.0.

**GET** /api/component-lists/

Returns a list of component lists.

#### Shihni edhe:

Component list object attributes are documented at [GET /api/component-lists/\(str:slug\)/](#).

**GET** /api/component-lists/ (str: slug) /

Returns information about component list.

#### Parameters

- **slug** (*string*) – Identifikues liste përbërësish

#### Response JSON Object

- **name** (*string*) – emër i një liste përbërësish
- **slug** (*string*) – identifikues i një liste përbërësish
- **show\_dashboard** (*boolean*) – të shfaqet apo jo në një pult

- **components** (*array*) – link to associated components; see `GET /api/components/(string:project)/(string:component)/`
- **auto\_assign** (*array*) – automatic assignment rules

**PUT** `/api/component-lists/(str: slug) /`

Ndryshon parametrat e listës së përbërësve.

#### Parameters

- **slug** (*string*) – Identifikues liste përbërësish

#### Request JSON Object

- **name** (*string*) – emër i një liste përbërësish
- **slug** (*string*) – identifikues i një liste përbërësish
- **show\_dashboard** (*boolean*) – të shfaqet apo jo në një pult

**PATCH** `/api/component-lists/(str: slug) /`

Ndryshon parametrat e listës së përbërësve.

#### Parameters

- **slug** (*string*) – Identifikues liste përbërësish

#### Request JSON Object

- **name** (*string*) – emër i një liste përbërësish
- **slug** (*string*) – identifikues i një liste përbërësish
- **show\_dashboard** (*boolean*) – të shfaqet apo jo në një pult

**DELETE** `/api/component-lists/(str: slug) /`

Fshin listën e përbërësve.

#### Parameters

- **slug** (*string*) – Identifikues liste përbërësish

**POST** `/api/component-lists/(str: slug) /components/`

Përshoqëroni përbërës me një listë përbërësish.

#### Parameters

- **slug** (*string*) – Identifikues liste përbërësish

#### Form Parameters

- **string component\_id** – ID Përbërësi

**DELETE** `/api/component-lists/(str: slug) /components/`

**str:** *component\_slug*

Disassociate a component from the component list.

#### Parameters

- **slug** (*string*) – Identifikues liste përbërësish
- **component\_slug** (*string*) – Component slug



### 1.12.16 Fjalorth

Ndryshuar në versionin 4.5: Glossaries are now stored as regular components, translations and strings, please use respective API instead.

### 1.12.17 Tasks

Të reja në versionin 4.4.

**GET** /api/tasks/

Listing of the tasks is currently not available.

**GET** /api/tasks/(str: uuid) /

Returns information about a task

#### Parameters

- **uuid** (*string*) – Task UUID

#### Response JSON Object

- **completed** (*boolean*) – Whether the task has completed
- **progress** (*int*) – Task progress in percent
- **result** (*object*) – Task result or progress details
- **log** (*string*) – Task log

### 1.12.18 Metrics

**GET** /api/metrics/

Returns server metrics.

#### Response JSON Object

- **units** (*int*) – Number of units
- **units\_translated** (*int*) – Number of translated units
- **users** (*int*) – Number of users
- **changes** (*int*) – Numër Ndryshimesh
- **projects** (*int*) – Number of projects
- **components** (*int*) – Numër përbërësish
- **translations** (*int*) – Number of translations
- **languages** (*int*) – Number of used languages
- **checks** (*int*) – Number of triggered quality checks
- **configuration\_errors** (*int*) – Number of configuration errors
- **suggestions** (*int*) – Number of pending suggestions
- **celery\_queues** (*object*) – Lengths of Celery queues, see [Background tasks using Celery](#)
- **name** (*string*) – Configured server name

### 1.12.19 Hook-e njoftimesh

Notification hooks allow external applications to notify Weblate that the VCS repository has been updated.

You can use repository endpoints for projects, components and translations to update individual repositories; see `POST /api/projects/(string:project)/repository/` for documentation.

**GET /hooks/update/(string: project) /**  
**string: component /**

Nxjerrë nga përdorimi që me versionin 2.6: Please use `POST /api/components/(string:project)/(string:component)/repository/` instead which works properly with authentication for ACL limited projects.

Triggers update of a component (pulling from VCS and scanning for translation changes).

**GET /hooks/update/(string: project) /**

Nxjerrë nga përdorimi që me versionin 2.6: Please use `POST /api/projects/(string:project)/repository/` instead which works properly with authentication for ACL limited projects.

Triggers update of all components in a project (pulling from VCS and scanning for translation changes).

**POST /hooks/github/**

Special hook for handling GitHub notifications and automatically updating matching components.

---

**Shënim:** GitHub includes direct support for notifying Weblate: enable Weblate service hook in repository settings and set the URL to the URL of your Weblate installation.

---

#### Shihni edhe:

##### *Automatically receiving changes from GitHub*

For instruction on setting up GitHub integration

<https://docs.github.com/en/get-started/customizing-your-github-workflow/exploring-integrations/about-webhooks>

Generic information about GitHub Webhooks

##### *ENABLE\_HOOKS*

For enabling hooks for whole Weblate

**POST /hooks/gitlab/**

Special hook for handling GitLab notifications and automatically updating matching components.

#### Shihni edhe:

##### *Automatically receiving changes from GitLab*

For instruction on setting up GitLab integration

<https://docs.gitlab.com/ee/user/project/integrations/webhooks.html>

Generic information about GitLab Webhooks

##### *ENABLE\_HOOKS*

For enabling hooks for whole Weblate

**POST /hooks/bitbucket/**

Special hook for handling Bitbucket notifications and automatically updating matching components.

#### Shihni edhe:

##### *Automatically receiving changes from Bitbucket*

For instruction on setting up Bitbucket integration

<https://support.atlassian.com/bitbucket-cloud/docs/manage-webhooks/>

Generic information about Bitbucket Webhooks

**ENABLE\_HOOKS**

For enabling hooks for whole Weblate

**POST /hooks/pagure/**

Të reja në versionin 3.3.

Special hook for handling Pagure notifications and automatically updating matching components.

**Shihni edhe:***Automatically receiving changes from Pagure*

For instruction on setting up Pagure integration

[https://docs.pagure.org/pagure/usage/using\\_webhooks.html](https://docs.pagure.org/pagure/usage/using_webhooks.html)

Generic information about Pagure Webhooks

**ENABLE\_HOOKS**

For enabling hooks for whole Weblate

**POST /hooks/azure/**

Të reja në versionin 3.8.

Special hook for handling Azure DevOps notifications and automatically updating matching components.

---

**Shënim:** Please make sure that *Resource details to send* is set to *All*, otherwise Weblate will not be able to match your Azure repository.

---

**Shihni edhe:***Automatically receiving changes from Azure Repos*

For instruction on setting up Azure integration

**https:**

[//learn.microsoft.com/en-us/azure/devops/service-hooks/services/webhooks?view=azure-devops](https://learn.microsoft.com/en-us/azure/devops/service-hooks/services/webhooks?view=azure-devops)

Generic information about Azure DevOps Web Hooks

**ENABLE\_HOOKS**

For enabling hooks for whole Weblate

**POST /hooks/gitea/**

Të reja në versionin 3.9.

Special hook for handling Gitea Webhook notifications and automatically updating matching components.

**Shihni edhe:***Automatically receiving changes from Gitea Repos*

For instruction on setting up Gitea integration

<https://docs.gitea.io/en-us/webhooks/>

Generic information about Gitea Webhooks

**ENABLE\_HOOKS**

For enabling hooks for whole Weblate

**POST /hooks/gitee/**

Të reja në versionin 3.9.

Special hook for handling Gitee Webhook notifications and automatically updating matching components.

**Shihni edhe:**

*Automatically receiving changes from Gitee Repos*

For instruction on setting up Gitee integration

<https://gitee.com/help/categories/40>

Generic information about Gitee Webhooks

*ENABLE\_HOOKS*

For enabling hooks for whole Weblate

## 1.12.20 Eksporte

Weblate provides various exports to allow you to further process the data.

**GET** `/exports/stats/(string: project) /`  
**string:** `component/`

### Query Parameters

- **format** (*string*) – Output format: either json or csv

Nxjerrë nga përdorimi që me versionin 2.6: Please use `GET /api/components/(string:project)/(string:component)/statistics/` and `GET /api/translations/(string:project)/(string:component)/(string:language)/statistics/` instead; it allows access to ACL controlled projects as well.

Retrieves statistics for given component in given format.

### Example request:

```
GET /exports/stats/weblate/main/ HTTP/1.1
Host: example.com
Accept: application/json, text/javascript
```

### Example response:

```
HTTP/1.1 200 OK
Vary: Accept
Content-Type: application/json

[
  {
    "code": "cs",
    "failing": 0,
    "failing_percent": 0.0,
    "fuzzy": 0,
    "fuzzy_percent": 0.0,
    "last_author": "Michal Čihař",
    "last_change": "2012-03-28T15:07:38+00:00",
    "name": "Czech",
    "total": 436,
    "total_words": 15271,
    "translated": 436,
    "translated_percent": 100.0,
    "translated_words": 3201,
    "url": "http://hosted.weblate.org/engage/weblate/cs/",
    "url_translate": "http://hosted.weblate.org/projects/weblate/main/cs/"
  },
  {
    "code": "nl",
    "failing": 21,
    "failing_percent": 4.8,
    "fuzzy": 11,
    "fuzzy_percent": 2.5,
```

(vazhdon në faqen pasuese)

(vazhduar nga faqja e mëparshme)

```

    "last_author": null,
    "last_change": null,
    "name": "Dutch",
    "total": 436,
    "total_words": 15271,
    "translated": 319,
    "translated_percent": 73.2,
    "translated_words": 3201,
    "url": "http://hosted.weblate.org/engage/weblate/nl/",
    "url_translate": "http://hosted.weblate.org/projects/weblate/main/nl/"
  },
  {
    "code": "el",
    "failing": 11,
    "failing_percent": 2.5,
    "fuzzy": 21,
    "fuzzy_percent": 4.8,
    "last_author": null,
    "last_change": null,
    "name": "Greek",
    "total": 436,
    "total_words": 15271,
    "translated": 312,
    "translated_percent": 71.6,
    "translated_words": 3201,
    "url": "http://hosted.weblate.org/engage/weblate/el/",
    "url_translate": "http://hosted.weblate.org/projects/weblate/main/el/"
  }
]

```

### 1.12.21 Prurje RSS

Changes in translations are exported in RSS feeds.

**GET /exports/rss/ (string: project) /**  
**string: component/string: language/**  
 Retrieves RSS feed with recent changes for a translation.

**GET /exports/rss/ (string: project) /**  
**string: component/**  
 Retrieves RSS feed with recent changes for a component.

**GET /exports/rss/ (string: project) /**  
 Retrieves RSS feed with recent changes for a project.

**GET /exports/rss/language/ (string: language) /**  
 Retrieves RSS feed with recent changes for a language.

**GET /exports/rss/**  
 Retrieves RSS feed with recent changes for Weblate instance.

**Shihni edhe:**

[RSS on Wikipedia](#)

## 1.13 Klient Weblate

Të reja në versionin 2.7: There has been full `wlc` utility support ever since Weblate 2.7. If you are using an older version some incompatibilities with the API might occur.

### 1.13.1 Instalim

The Weblate Client is shipped separately and includes the Python module. To use the commands below, you need to install `wlc`:

```
pip install wlc
```

### 1.13.2 Përdorim Docker-i

The Weblate Client is also available as a Docker image.

The image is published on Docker Hub: <https://hub.docker.com/r/weblate/wlc>

Installing:

```
docker pull weblate/wlc
```

The Docker container uses Weblate's default settings and connects to the API deployed in localhost. The API URL and API\_KEY can be configured through the arguments accepted by Weblate.

The command to launch the container uses the following syntax:

```
docker run --rm weblate/wlc [WLC_ARGS]
```

Shembull:

```
docker run --rm weblate/wlc --url https://hosted.weblate.org/api/ list-projects
```

You might want to pass your *Kartela Formësimi* to the Docker container, the easiest approach is to add your current directory as `/home/weblate` volume:

```
docker run --volume $PWD:/home/weblate --rm weblate/wlc show
```

### 1.13.3 Si t'ia fillohet

The `wlc` configuration is stored in `~/.config/weblate` (see *Kartela Formësimi* for other locations), please create it to match your environment:

```
[weblate]
url = https://hosted.weblate.org/api/

[keys]
https://hosted.weblate.org/api/ = APIKEY
```

You can then invoke commands on the default server:

```
wlc ls
wlc commit sandbox/hello-world
```

**Shihni edhe:**

*Kartela Formësimi*

### 1.13.4 Synopsis

```
wlc [arguments] <command> [options]
```

Commands actually indicate which operation should be performed.

### 1.13.5 Përshkrim

Weblate Client is a Python library and command-line utility to manage Weblate remotely using *Weblate's REST API*. The command-line utility can be invoked as **wlc** and is built-in on *wlc*.

#### Argumente

The program accepts the following arguments which define output format or which Weblate instance to use. These must be entered before any command.

**--format** {csv,json,text,html}

Përcaktoni formatin e përfundimeve.

**--url** URL

Specify the API URL. Overrides any value found in the configuration file, see *Kartela Formësimi*. The URL should end with `/api/`, for example `https://hosted.weblate.org/api/`.

**--key** KEY

Specify the API user key to use. Overrides any value found in the configuration file, see *Kartela Formësimi*. You can find your key in your profile on Weblate.

**--config** PATH

Overrides the configuration file path, see *Kartela Formësimi*.

**--config-section** SECTION

Overrides configuration file section in use, see *Kartela Formësimi*.

#### Urdhra

Janë gati urdhrat vijues:

**version**

Shtyp versionin e tanishëm.

**list-languages**

Paraqet gjuhët e përdorura në Weblate.

**list-projects**

Paraqet projekte në Weblate.

**list-components**

Paraqet përbërës në Weblate.

**list-translations**

Paraqet përkthime në Weblate.

**show**

Shows Weblate object (translation, component or project).

**ls**

Lists Weblate object (translation, component or project).

### **commit**

Commits changes made in a Weblate object (translation, component or project).

### **pull**

Pulls remote repository changes into Weblate object (translation, component or project).

### **push**

Pushes Weblate object changes into remote repository (translation, component or project).

### **reset**

Të reja në versionin 0.7: Supported since wlc 0.7.

Resets changes in Weblate object to match remote repository (translation, component or project).

### **cleanup**

Të reja në versionin 0.9: Supported since wlc 0.9.

Removes any untracked changes in a Weblate object to match the remote repository (translation, component or project).

### **repo**

Displays repository status for a given Weblate object (translation, component or project).

### **stats**

Displays detailed statistics for a given Weblate object (translation, component or project).

### **lock-status**

Të reja në versionin 0.5: Supported since wlc 0.5.

Shfaq gjendje kyçjeje.

### **lock**

Të reja në versionin 0.5: Supported since wlc 0.5.

Locks component from further translation in Weblate.

### **unlock**

Të reja në versionin 0.5: Supported since wlc 0.5.

Bën shkyçjen e përkthimit të përbërësit Weblate.

### **changes**

Të reja në versionin 0.7: Supported since wlc 0.7 and Weblate 2.10.

Shfaq ndryshime për një objekt të dhënë.

### **download**

Të reja në versionin 0.7: Supported since wlc 0.7.

Shkarkon një kartelë përkthimi.

#### **--convert**

Converts file format, if unspecified no conversion happens on the server and the file is downloaded as is to the repository.

#### **--output**

Specifies file to save output in, if left unspecified it is printed to stdout.

### **upload**

Të reja në versionin 0.9: Supported since wlc 0.9.

Ngarkon një kartelë përkthimi.

#### **--overwrite**

Mbishkruaj përkthime ekzistuese gjatë ngarkimit.



**--input**

File from which content is read, if left unspecified it is read from stdin.

**--method**

Upload method to use, see [Import methods](#).

**--fuzzy**

Fuzzy (marked for edit) strings processing (*empty*, *process*, *approve*)

**--author-name**

Author name, to override currently authenticated user

**--author-email**

Author e-mail, to override currently authenticated user

---

**Ndihmëz:** You can get more detailed information on invoking individual commands by passing `--help`, for example: `wlc ls --help`.

---

### 1.13.6 Kartela Formësimi

**.weblate, .weblate.ini, weblate.ini**

Ndryshuar në versionin 1.6: The files with *.ini* extension are accepted as well.

Per project configuration file

**C:\Users\NAME\AppData\weblate.ini**

Të reja në versionin 1.6.

Kartelë formësimi përdoruesi në Windows.

**~/.config/weblate**

Kartelë formësimi përdoruesi

**/etc/xdg/weblate**

Kartelë formësimi për mbarë sistemin

The program follows the XDG specification, so you can adjust placement of config files by environment variables `XDG_CONFIG_HOME` or `XDG_CONFIG_DIRS`. On Windows APPDATA directory is preferred location for the configuration file.

Following settings can be configured in the `[weblate]` section (you can customize this by `--config-section`):

**key**

KYÇ API për hyrje në Weblate.

**url**

API server URL, defaults to `http://127.0.0.1:8000/api/`.

**translation**

Path to the default translation - component or project.

Kartela e formësimit, është një kartelë INI, për shembull:

```
[weblate]
url = https://hosted.weblate.org/api/
key = APIKEY
translation = weblate/application
```

Additionally API keys can be stored in the `[keys]` section:

### [keys]

```
https://hosted.weblate.org/api/ = APIKEY
```

This allows you to store keys in your personal settings, while using the `.weblate` configuration in the VCS repository so that `wlc` knows which server it should talk to.

### 1.13.7 Shembuj

Shtyp të dhëna versioni aktual të programit:

```
$ wlc version
version: 0.1
```

Paraqit krejt projektet:

```
$ wlc list-projects
name: Hello
slug: hello
url: http://example.com/api/projects/hello/
web: https://weblate.org/
web_url: http://example.com/projects/hello/
```

Upload translation file:

```
$ wlc upload project/component/language --input /tmp/hello.po
```

You can also designate what project `wlc` should work on:

```
$ cat .weblate
[weblate]
url = https://hosted.weblate.org/api/
translation = weblate/application

$ wlc show
branch: main
file_format: po
source_language: en
filemask: weblate/locale/*/LC_MESSAGES/django.po
git_export: https://hosted.weblate.org/git/weblate/application/
license: GPL-3.0+
license_url: https://spdx.org/licenses/GPL-3.0+
name: Application
new_base: weblate/locale/django.pot
project: weblate
repo: git://github.com/WeblateOrg/weblate.git
slug: application
template:
url: https://hosted.weblate.org/api/components/weblate/application/
vcs: git
web_url: https://hosted.weblate.org/projects/weblate/application/
```

With this setup it is easy to commit pending changes in the current project:

```
$ wlc commit
```

## 1.14 API Python e Weblate-it

### 1.14.1 Instalim

The Python API is shipped separately, you need to install the *Klient Weblate* (wlc) to have it.

```
pip install wlc
```

### 1.14.2 wlc

#### **WeblateException**

**exception** `wlc.WeblateException`

Klasë bazë për krejt përjashtimet.

#### **Weblate**

**class** `wlc.Weblate` (*key=""*, *url=None*, *config=None*)

##### **Parametra**

- **key** (*str*) – Kyç përdoruesi
- **url** (*str*) – API server URL, if not specified default is used
- **config** (`wlc.config.WeblateConfig`) – Configuration object, overrides any other parameters.

Access class to the API, define API key and optionally API URL.

**get** (*path*)

##### **Parametra**

**path** (*str*) – Shteg kërkesë

##### **Lloj kthimi**

object

Performs a single API GET call.

**post** (*path*, *\*\*kwargs*)

##### **Parametra**

**path** (*str*) – Shteg kërkesë

##### **Lloj kthimi**

object

Performs a single API GET call.

### 1.14.3 `wlc.config`

#### `WeblateConfig`

`class wlc.config.WeblateConfig (section='wlc')`

##### Parametra

**section** (*str*) – Ndarje formësimi për t'u përdorur

Configuration file parser following XDG specification.

**load** (*path=None*)

##### Parametra

**path** (*str*) – Path from which to load configuration.

Loads configuration from a file, if none is specified, it loads from the *wlc* configuration file (`~/.config/wlc`) placed in your XDG configuration path (`/etc/xdg/wlc`).

### 1.14.4 `wlc.main`

`wlc.main.main (settings=None, stdout=None, args=None)`

##### Parametra

- **settings** (*list*) – Settings to override as list of tuples
- **stdout** (*object*) – stdout file object for printing output, uses `sys.stdout` as default
- **args** (*list*) – Command-line arguments to process, uses `sys.args` as default

Main entry point for command-line interface.

`@wlc.main.register_command (command)`

Decorator to register *Command* class in main parser used by `main()`.

#### `Command`

`class wlc.main.Command (args, config, stdout=None)`

Main class for invoking commands.

## 2.1 Udhëzime formësimi

### 2.1.1 Instalim i Weblate-it

#### Installing using Docker

With dockerized Weblate deployment you can get your personal Weblate instance up and running in seconds. All of Weblate's dependencies are already included. PostgreSQL is set up as the default database.

#### Domosdoshmëri hardware

Weblate should run on any contemporary hardware without problems, the following is the minimal configuration required to run Weblate on a single host (Weblate, database and webserver):

- 3 GB of RAM
- 2 CPU cores
- 1 GB of storage space

The more memory the better - it is used for caching on all levels (filesystem, database and Weblate).

Many concurrent users increases the amount of needed CPU cores. For hundreds of translation components at least 4 GB of RAM is recommended.

The typical database storage usage is around 300 MB per 1 million hosted words. Storage space needed for cloned repositories varies, but Weblate tries to keep their size minimal by doing shallow clones.

---

**Shënim:** Actual requirements for your installation of Weblate vary heavily based on the size of the translations managed in it.

---

### Instalim

The following examples assume you have a working Docker environment, with `docker-compose` installed. Please check the Docker documentation for instructions.

1. Clone the weblate-docker repo:

```
git clone https://github.com/WeblateOrg/docker-compose.git weblate-docker
cd weblate-docker
```

2. Create a `docker-compose.override.yml` file with your settings. See *Ndryshore mjedisi Docker* for full list of environment variables.

```
version: '3'
services:
  weblate:
    ports:
      - 80:8080
    environment:
      WEBLATE_EMAIL_HOST: smtp.example.com
      WEBLATE_EMAIL_HOST_USER: user
      WEBLATE_EMAIL_HOST_PASSWORD: pass
      WEBLATE_SERVER_EMAIL: weblate@example.com
      WEBLATE_DEFAULT_FROM_EMAIL: weblate@example.com
      WEBLATE_SITE_DOMAIN: weblate.example.com
      WEBLATE_ADMIN_PASSWORD: password for the admin user
      WEBLATE_ADMIN_EMAIL: weblate.admin@example.com
```

---

**Shënim:** If `WEBLATE_ADMIN_PASSWORD` is not set, the admin user is created with a random password shown on first startup.

The provided example makes Weblate listen on port 80, edit the port mapping in the `docker-compose.override.yml` file to change it.

---

3. Start Weblate containers:

```
docker-compose up
```

Enjoy your Weblate deployment, it's accessible on port 80 of the `weblate` container.

Ndryshuar në versionin 2.15-2: The setup has changed recently, priorly there was separate web server container, since 2.15-2 the web server is embedded in the Weblate container.

Ndryshuar në versionin 3.7.1-6: In July 2019 (starting with the 3.7.1-6 tag), the containers are not running as a root user. This has changed the exposed port from 80 to 8080.

### Shihni edhe:

*Invoking management commands*

## Choosing Docker hub tag

You can use following tags on Docker hub, see <https://hub.docker.com/r/weblate/weblate/tags/> for full list of available ones.

Tag name	Përshkrim	Use case
latest	Weblate stable release, matches latest tagged release	Rolling updates in a production environment
<VERSION>-<Platform>	Weblate stable release	Well defined deploy in a production environment
edge	Weblate stable release with development changes in the Docker container (for example updated dependencies)	Rolling updates in a staging environment
edge-<DATE>-<Platform>	Weblate stable release with development changes in the Docker container (for example updated dependencies)	Well defined deploy in a staging environment
bleeding	Development version Weblate from Git	Rolling updates to test upcoming Weblate features
bleeding-<DATE>-<Platform>	Development version Weblate from Git	Well defined deploy to test upcoming Weblate features

Every image is tested by our CI before it gets published, so even the *bleeding* version should be quite safe to use.

## Docker container with HTTPS support

Please see *Instalim* for generic deployment instructions, this section only mentions differences compared to it.

## Using own SSL certificates

Të reja në versionin 3.8-3.

In case you have own SSL certificate you want to use, simply place the files into the Weblate data volume (see *Docker container volumes*):

- `ssl/fullchain.pem` containing the certificate including any needed CA certificates
- `ssl/privkey.pem` containing the private key

Both of these files must be owned by the same user as the one starting the docker container and have file mask set to 600 (readable and writable only by the owning user).

Additionally, Weblate container will now accept SSL connections on port 4443, you will want to include the port forwarding for HTTPS in docker compose override:

```
version: '3'
services:
  weblate:
    ports:
      - 80:8080
      - 443:4443
```

If you already host other sites on the same server, it is likely ports 80 and 443 are used by a reverse proxy, such as NGINX. To pass the HTTPS connection from NGINX to the docker container, you can use the following configuration:

```
server {
    listen 443;
    listen [::]:443;
```

(vazhdon në faqen pasuese)

(vazhduar nga faqja e mëparshme)

```

server_name <SITE_URL>;
ssl_certificate /etc/letsencrypt/live/<SITE>/fullchain.pem;
ssl_certificate_key /etc/letsencrypt/live/<SITE>/privkey.pem;

location / {
    proxy_set_header HOST $host;
    proxy_set_header X-Forwarded-Proto https;
    proxy_set_header X-Real-IP $remote_addr;
    proxy_set_header X-Forwarded-For $proxy_add_x_forwarded_for;
    proxy_set_header X-Forwarded-Host $server_name;
    proxy_pass https://127.0.0.1:<EXPOSED_DOCKER_PORT>;
}
}

```

Replace <SITE\_URL>, <SITE> and <EXPOSED\_DOCKER\_PORT> with actual values from your environment.

## Automatic SSL certificates using Let's Encrypt

In case you want to use [Let's Encrypt](#) automatically generated SSL certificates on public installation, you need to add a reverse HTTPS proxy an additional Docker container, [https-portal](#) will be used for that. This is made use of in the `docker-compose-https.yml` file. Then create a `docker-compose-https.override.yml` file with your settings:

```

version: '3'
services:
  weblate:
    environment:
      WEBLATE_EMAIL_HOST: smtp.example.com
      WEBLATE_EMAIL_HOST_USER: user
      WEBLATE_EMAIL_HOST_PASSWORD: pass
      WEBLATE_SITE_DOMAIN: weblate.example.com
      WEBLATE_ADMIN_PASSWORD: password for admin user
  https-portal:
    environment:
      DOMAINS: 'weblate.example.com -> http://weblate:8080'

```

Whenever invoking **docker-compose** you need to pass both files to it, and then do:

```

docker-compose -f docker-compose-https.yml -f docker-compose-https.override.yml
↪build
docker-compose -f docker-compose-https.yml -f docker-compose-https.override.yml up

```

## Upgrading the Docker container

Usually it is good idea to only update the Weblate container and keep the PostgreSQL container at the version you have, as upgrading PostgreSQL is quite painful and in most cases does not bring many benefits.

Ndryshuar në versionin 4.10-1: Since Weblate 4.10-1, the Docker container uses Django 4.0 what requires PostgreSQL 10 or newer, please upgrade it prior to upgrading Weblate. See [Upgrade from 4.9 to 4.10](#) and [Upgrading PostgreSQL container](#).

You can do this by sticking with the existing docker-compose and just pull the latest images and then restart:

```

# Fetch latest versions of the images
docker-compose pull
# Stop and destroy the containers
docker-compose down

```

(vazhdon në faqen pasuese)



(vazhduar nga faqja e mëparshme)

```
# Spawn new containers in the background
docker-compose up -d
# Follow the logs during upgrade
docker-compose logs -f
```

The Weblate database should be automatically migrated on first startup, and there should be no need for additional manual actions.

**Shënim:** Upgrades across major versions are not supported by Weblate. For example, if you are on 3.x series and want to upgrade to 4.x, first upgrade to the latest 4.0.x-y image (at time of writing this it is the 4.0.4-5), which will do the migration and then continue upgrading to newer versions.

You might also want to update the `docker-compose` repository, though it's not needed in most case. See [Upgrading PostgreSQL container](#) for upgrading the PostgreSQL server.

## Upgrading PostgreSQL container

PostgreSQL containers do not support automatic upgrading between version, you need to perform the upgrade manually. Following steps show one of the options of upgrading.

**Shihni edhe:**

<https://github.com/docker-library/postgres/issues/37>

1. Stop Weblate container:

```
docker-compose stop weblate cache
```

2. Backup the database:

```
docker-compose exec database pg_dumpall --clean --username weblate > backup.sql
```

3. Stop the database container:

```
docker-compose stop database
```

4. Remove the PostgreSQL volume:

```
docker-compose rm -v database
docker volume remove weblate-docker_postgres-data
```

5. Adjust `docker-compose.yml` to use new PostgreSQL version.

6. Start the database container:

```
docker-compose up -d database
```

7. Restore the database from the backup:

```
cat backup.sql | docker-compose exec -T database psql --username weblate --
↳ dbname postgres
```

8. (Optional) Update password for the Weblate user. This might be needed when migrating to PostgreSQL 14 or 15 as way of storing passwords has been changed:

```
docker-compose exec -T database psql --username weblate --dbname postgres -c
↳ "ALTER USER weblate WITH PASSWORD 'weblate'"
```

9. Start all remaining containers:

```
docker-compose up -d
```

### Admin sign in

After container setup, you can sign in as *admin* user with password provided in `WEBLATE_ADMIN_PASSWORD`, or a random password generated on first start if that was not set.

To reset *admin* password, restart the container with `WEBLATE_ADMIN_PASSWORD` set to new password.

#### Shihni edhe:

`WEBLATE_ADMIN_PASSWORD`, `WEBLATE_ADMIN_NAME`, `WEBLATE_ADMIN_EMAIL`

### Number of processes and memory consumption

The number of worker processes for both uWSGI and Celery is determined automatically based on number of CPUs. This works well for most cloud virtual machines as these typically have few CPUs and good amount of memory.

In case you have a lot of CPU cores and hit out of memory issues, try reducing number of workers:

```
environment:
  WEBLATE_WORKERS: 2
```

You can also fine-tune individual worker categories:

```
environment:
  WEB_WORKERS: 4
  CELERY_MAIN_OPTIONS: --concurrency 2
  CELERY_NOTIFY_OPTIONS: --concurrency 1
  CELERY_TRANSLATE_OPTIONS: --concurrency 1
```

#### Shihni edhe:

`WEBLATE_WORKERS`, `CELERY_MAIN_OPTIONS`, `CELERY_NOTIFY_OPTIONS`,  
`CELERY_MEMORY_OPTIONS`, `CELERY_TRANSLATE_OPTIONS`, `CELERY_BACKUP_OPTIONS`,  
`CELERY_BEAT_OPTIONS`, `WEB_WORKERS`

### Scaling horizontally

Të reja në versionin 4.6.

You can run multiple Weblate containers to scale the service horizontally. The `/app/data` volume has to be shared by all containers, it is recommended to use cluster filesystem such as GlusterFS for this. The `/app/cache` volume should be separate for each container.

Each Weblate container has defined role using `WEBLATE_SERVICE` environment variable. Please follow carefully the documentation as some of the services should be running just once in the cluster and the ordering of the services matters as well.

You can find example setup in the `docker-compose` repo as `docker-compose-split.yml`.

## Ndryshore mjedisi Docker

Many of Weblate's *Formësim* can be set in the Docker container using the environment variables described below.

If you need to define a setting not exposed through Docker environment variables, see *Configuration beyond environment variables*.

## Rregullime të përgjithshme

### WEBLATE\_DEBUG

Configures Django debug mode using *DEBUG*.

#### Example:

```
environment:
  WEBLATE_DEBUG: 1
```

#### Shihni edhe:

*Disable debug mode*

### WEBLATE\_LOGLEVEL

Configures the logging verbosity.

### WEBLATE\_LOGLEVEL\_DATABASE

Configures the logging of the database queries verbosity.

### WEBLATE\_SITE\_TITLE

Changes the site-title shown in the header of all pages.

### WEBLATE\_SITE\_DOMAIN

Configures the site domain. This parameter is required.

#### Shihni edhe:

*Set correct site domain, SITE\_DOMAIN*

### WEBLATE\_ADMIN\_NAME

### WEBLATE\_ADMIN\_EMAIL

Configures the site-admin's name and e-mail. It is used for both *ADMINS* setting and creating *admin* user (see *WEBLATE\_ADMIN\_PASSWORD* for more info on that).

#### Example:

```
environment:
  WEBLATE_ADMIN_NAME: Weblate admin
  WEBLATE_ADMIN_EMAIL: noreply@example.com
```

#### Shihni edhe:

*Admin sign in, Properly configure admins, ADMINS*

### WEBLATE\_ADMIN\_PASSWORD

Sets the password for the *admin* user.

- If not set and *admin* user does not exist, it is created with a random password shown on first container startup.
- If not set and *admin* user exists, no action is performed.
- If set the *admin* user is adjusted on every container startup to match *WEBLATE\_ADMIN\_PASSWORD*, *WEBLATE\_ADMIN\_NAME* and *WEBLATE\_ADMIN\_EMAIL*.

**Sinjalizim:** It might be a security risk to store password in the configuration file. Consider using this variable only for initial setup (or let Weblate generate random password on initial startup) or for password recovery.

**Shihni edhe:**

*Admin* *sign in*, *WEBLATE\_ADMIN\_PASSWORD*, *WEBLATE\_ADMIN\_PASSWORD\_FILE*, *WEBLATE\_ADMIN\_NAME*, *WEBLATE\_ADMIN\_EMAIL*

### **WEBLATE\_ADMIN\_PASSWORD\_FILE**

Sets the path to a file containing the password for the *admin* user.

**Shihni edhe:**

*WEBLATE\_ADMIN\_PASSWORD*

### **WEBLATE\_SERVER\_EMAIL**

The email address that error messages are sent from.

**Shihni edhe:**

*SERVER\_EMAIL*, *Formësoni dërgimi email-esh*

### **WEBLATE\_DEFAULT\_FROM\_EMAIL**

Configures the address for outgoing e-mails.

**Shihni edhe:**

*DEFAULT\_FROM\_EMAIL*, *Formësoni dërgimi email-esh*

### **WEBLATE\_CONTACT\_FORM**

Configures contact form behavior, see *CONTACT\_FORM*.

### **WEBLATE\_ALLOWED\_HOSTS**

Configures allowed HTTP hostnames using *ALLOWED\_HOSTS*.

Defaults to \* which allows all hostnames.

**Example:**

```
environment:
  WEBLATE_ALLOWED_HOSTS: weblate.example.com,example.com
```

**Shihni edhe:**

*ALLOWED\_HOSTS*, *Allowed hosts setup*, *Set correct site domain*

### **WEBLATE\_REGISTRATION\_OPEN**

Configures whether registrations are open by toggling *REGISTRATION\_OPEN*.

**Example:**

```
environment:
  WEBLATE_REGISTRATION_OPEN: 0
```

### **WEBLATE\_REGISTRATION\_ALLOW\_BACKENDS**

Configure which authentication methods can be used to create new account via *REGISTRATION\_ALLOW\_BACKENDS*.

**Example:**

```
environment:
  WEBLATE_REGISTRATION_OPEN: 0
  WEBLATE_REGISTRATION_ALLOW_BACKENDS: azuread-oauth2,azuread-tenant-
↪oauth2
```

**WEBLATE\_REGISTRATION\_REBIND**

Të reja në versionin 4.16.

Configures `REGISTRATION_REBIND`.

**WEBLATE\_TIME\_ZONE**

Configures the used time zone in Weblate, see `TIME_ZONE`.

---

**Shënim:** To change the time zone of the Docker container itself, use the `TZ` environment variable.

---

**Example:**

```
environment:
  WEBLATE_TIME_ZONE: Europe/Prague
```

**WEBLATE\_ENABLE\_HTTPS**

Makes Weblate assume it is operated behind a reverse HTTPS proxy, it makes Weblate use HTTPS in e-mail and API links or set secure flags on cookies.

---

**Ndihmëz:** Please see `ENABLE_HTTPS` documentation for possible caveats.

---



---

**Shënim:** This does not make the Weblate container accept HTTPS connections, you need to configure that as well, see *Docker container with HTTPS support* for examples.

---

**Example:**

```
environment:
  WEBLATE_ENABLE_HTTPS: 1
```

**Shihni edhe:**

`ENABLE_HTTPS` Set correct site domain, `WEBLATE_SECURE_PROXY_SSL_HEADER`

**WEBLATE\_INTERLEDGER\_PAYMENT\_POINTERS**

Të reja në versionin 4.12.1.

Lets Weblate set the `meta[name=monetization]` field in the head of the document. If multiple are specified, chooses one randomly.

**Shihni edhe:**

`INTERLEDGER_PAYMENT_POINTERS`

**WEBLATE\_IP\_PROXY\_HEADER**

Lets Weblate fetch the IP address from any given HTTP header. Use this when using a reverse proxy in front of the Weblate container.

Enables `IP_BEHIND_REVERSE_PROXY` and sets `IP_PROXY_HEADER`.

---

**Shënim:** The format must conform to Django's expectations. Django `transforms` raw HTTP header names as follows:

- converts all characters to uppercase
- replaces any hyphens with underscores
- prepends `HTTP_` prefix

So X-Forwarded-For would be mapped to HTTP\_X\_FORWARDED\_FOR.

---

### Example:

```
environment:
  WEBLATE_IP_PROXY_HEADER: HTTP_X_FORWARDED_FOR
```

### WEBLATE\_SECURE\_PROXY\_SSL\_HEADER

A tuple representing a HTTP header/value combination that signifies a request is secure. This is needed when Weblate is running behind a reverse proxy doing SSL termination which does not pass standard HTTPS headers.

### Example:

```
environment:
  WEBLATE_SECURE_PROXY_SSL_HEADER: HTTP_X_FORWARDED_PROTO,https
```

### Shihni edhe:

[SECURE\\_PROXY\\_SSL\\_HEADER](#)

### WEBLATE\_REQUIRE\_LOGIN

Enables [REQUIRE\\_LOGIN](#) to enforce authentication on whole Weblate.

### Example:

```
environment:
  WEBLATE_REQUIRE_LOGIN: 1
```

### WEBLATE\_LOGIN\_REQUIRED\_URLS\_EXCEPTIONS

### WEBLATE\_ADD\_LOGIN\_REQUIRED\_URLS\_EXCEPTIONS

### WEBLATE\_REMOVE\_LOGIN\_REQUIRED\_URLS\_EXCEPTIONS

Adds URL exceptions for authentication required for the whole Weblate installation using [LOGIN\\_REQUIRED\\_URLS\\_EXCEPTIONS](#).

You can either replace whole settings, or modify default value using ADD and REMOVE variables.

### WEBLATE\_GOOGLE\_ANALYTICS\_ID

Configures ID for Google Analytics by changing [GOOGLE\\_ANALYTICS\\_ID](#).

### WEBLATE\_GITHUB\_USERNAME

### WEBLATE\_GITHUB\_TOKEN

### WEBLATE\_GITHUB\_HOST

Configures GitHub pull-requests integration by changing [GITHUB\\_CREDENTIALS](#).

### Shihni edhe:

[GitHub pull requests](#)

### WEBLATE\_GITLAB\_USERNAME

### WEBLATE\_GITLAB\_TOKEN

### WEBLATE\_GITLAB\_HOST

Configures GitLab merge-requests integration by changing [GITLAB\\_CREDENTIALS](#).

### Shihni edhe:

[GitLab merge requests](#)

### WEBLATE\_GITEA\_USERNAME

**WEBLATE\_GITEA\_TOKEN****WEBLATE\_GITEA\_HOST**

Configures Gitea pull-requests integration by changing *GITEA\_CREDENTIALS*.

**Shihni edhe:**

*Gitea pull requests*

**WEBLATE\_PAGURE\_USERNAME****WEBLATE\_PAGURE\_TOKEN****WEBLATE\_PAGURE\_HOST**

Configures Pagure merge-requests integration by changing *PAGURE\_CREDENTIALS*.

**Shihni edhe:**

*Pagure merge requests*

**WEBLATE\_BITBUCKETSERVER\_USERNAME****WEBLATE\_BITBUCKETSERVER\_TOKEN****WEBLATE\_BITBUCKETSERVER\_HOST**

Configures Bitbucket Server pull-requests integration by changing *BITBUCKETSERVER\_CREDENTIALS*.

**Shihni edhe:**

*Bitbucket Server pull requests*

**WEBLATE\_DEFAULT\_PULL\_MESSAGE**

Configures the default title and message for pull requests via API by changing *DEFAULT\_PULL\_MESSAGE*

**Shihni edhe:**

*DEFAULT\_PULL\_MESSAGE*

**WEBLATE\_SIMPLIFY\_LANGUAGES**

Configures the language simplification policy, see *SIMPLIFY\_LANGUAGES*.

**WEBLATE\_DEFAULT\_ACCESS\_CONTROL**

Configures the default *Kontroll hyrjesh* for new projects, see *DEFAULT\_ACCESS\_CONTROL*.

**WEBLATE\_DEFAULT\_RESTRICTED\_COMPONENT**

Configures the default value for *Restricted access* for new components, see *DEFAULT\_RESTRICTED\_COMPONENT*.

**WEBLATE\_DEFAULT\_TRANSLATION\_PROPAGATION**

Configures the default value for *Lejo përhapje përkthimesh* for new components, see *DEFAULT\_TRANSLATION\_PROPAGATION*.

**WEBLATE\_DEFAULT\_COMMITER\_EMAIL**

Configures *DEFAULT\_COMMITER\_EMAIL*.

**WEBLATE\_DEFAULT\_COMMITER\_NAME**

Configures *DEFAULT\_COMMITER\_NAME*.

**WEBLATE\_DEFAULT\_SHARED\_TM**

Configures *DEFAULT\_SHARED\_TM*.

**WEBLATE\_AKISMET\_API\_KEY**

Configures the Akismet API key, see *AKISMET\_API\_KEY*.

### **WEBLATE\_GPG\_IDENTITY**

Configures GPG signing of commits, see [WEBLATE\\_GPG\\_IDENTITY](#).

#### **Shihni edhe:**

*Signing Git commits with GnuPG*

### **WEBLATE\_URL\_PREFIX**

Configures URL prefix where Weblate is running, see [URL\\_PREFIX](#).

### **WEBLATE\_SILENCED\_SYSTEM\_CHECKS**

Configures checks which you do not want to be displayed, see [SILENCED\\_SYSTEM\\_CHECKS](#).

### **WEBLATE\_CSP\_SCRIPT\_SRC**

### **WEBLATE\_CSP\_IMG\_SRC**

### **WEBLATE\_CSP\_CONNECT\_SRC**

### **WEBLATE\_CSP\_STYLE\_SRC**

### **WEBLATE\_CSP\_FONT\_SRC**

Allows to customize Content-Security-Policy HTTP header.

#### **Shihni edhe:**

*Content security policy, CSP\_SCRIPT\_SRC, CSP\_IMG\_SRC, CSP\_CONNECT\_SRC, CSP\_STYLE\_SRC, CSP\_FONT\_SRC*

### **WEBLATE\_LICENSE\_FILTER**

Configures [LICENSE\\_FILTER](#).

### **WEBLATE\_LICENSE\_REQUIRED**

Configures [LICENSE\\_REQUIRED](#)

### **WEBLATE\_WEBSITE\_REQUIRED**

Configures [WEBSITE\\_REQUIRED](#)

### **WEBLATE\_HIDE\_VERSION**

Configures [HIDE\\_VERSION](#).

### **WEBLATE\_BASIC\_LANGUAGES**

Configures [BASIC\\_LANGUAGES](#).

### **WEBLATE\_DEFAULT\_AUTO\_WATCH**

Configures [DEFAULT\\_AUTO\\_WATCH](#).

### **WEBLATE\_RATELIMIT\_ATTEMPTS**

### **WEBLATE\_RATELIMIT\_LOCKOUT**

### **WEBLATE\_RATELIMIT\_WINDOW**

Të reja në versionin 4.6.

Configures rate limiter.

---

**Ndihmëz:** You can set configuration for any rate limiter scopes. To do that add `WEBLATE_` prefix to any of setting described in [Rate limiting](#).

---

#### **Shihni edhe:**

*Rate limiting, RATELIMIT\_ATTEMPTS, RATELIMIT\_WINDOW, RATELIMIT\_LOCKOUT*

### **WEBLATE\_API\_RATELIMIT\_ANON**



**WEBLATE\_API\_RATELIMIT\_USER**

Të reja në versionin 4.11.

Configures API rate limiting. Defaults to 100/day for anonymous and 5000/hour for authenticated users.

**Shihni edhe:**

*API rate limiting*

**WEBLATE\_ENABLE\_HOOKS**

Të reja në versionin 4.13.

Configures *ENABLE\_HOOKS*.

**WEBLATE\_ENABLE\_AVATARS**

Të reja në versionin 4.6.1.

Configures *ENABLE\_AVATARS*.

**WEBLATE\_AVATAR\_URL\_PREFIX**

Të reja në versionin 4.15.

Configures *AVATAR\_URL\_PREFIX*.

**WEBLATE\_LIMIT\_TRANSLATION\_LENGTH\_BY\_SOURCE\_LENGTH**

Të reja në versionin 4.9.

Configures *LIMIT\_TRANSLATION\_LENGTH\_BY\_SOURCE\_LENGTH*.

**WEBLATE\_SSH\_EXTRA\_ARGS**

Të reja në versionin 4.9.

Configures *SSH\_EXTRA\_ARGS*.

**WEBLATE\_BORG\_EXTRA\_ARGS**

Të reja në versionin 4.9.

Configures *BORG\_EXTRA\_ARGS*.

**WEBLATE\_ENABLE\_SHARING**

Të reja në versionin 4.14.1.

Configures *ENABLE\_SHARING*.

**WEBLATE\_EXTRA\_HTML\_HEAD**

Të reja në versionin 4.15.

Configures *EXTRA\_HTML\_HEAD*.

**WEBLATE\_PRIVATE\_COMMIT\_EMAIL\_TEMPLATE**

Të reja në versionin 4.15.

Configures *PRIVATE\_COMMIT\_EMAIL\_TEMPLATE*.

**WEBLATE\_PRIVATE\_COMMIT\_EMAIL\_OPT\_IN**

Të reja në versionin 4.15.

Configures *PRIVATE\_COMMIT\_EMAIL\_OPT\_IN*.

**WEBLATE\_CORS\_ALLOWED\_ORIGINS**

Të reja në versionin 4.16.

Allow CORS requests from given origins.

**Example:**

```
environment:
  WEBLATE_CORS_ALLOWED_ORIGINS: https://example.com,https://weblate.org
```

### CLIENT\_MAX\_BODY\_SIZE

Të reja në versionin 4.16.3.

Configures maximal body size accepted by the built-in web server.

```
environment:  
  CLIENT_MAX_BODY_SIZE: 200m
```

---

**Ndihmëz:** This variable intentionally lacks `WEBLATE_` prefix as it is shared with third-party container used in *Automatic SSL certificates using Let's Encrypt*.

---

## Automatic suggestion settings

Ndryshuar në versionin 4.13: Automatic suggestion services are now configured in the user interface, see [Configuring automatic suggestions](#).

The existing environment variables are imported during the migration to Weblate 4.13, but changing them will not have any further effect.

## Rregullime për mirëfilltësim

### LDAP

**WEBLATE\_AUTH\_LDAP\_SERVER\_URI**

**WEBLATE\_AUTH\_LDAP\_USER\_DN\_TEMPLATE**

**WEBLATE\_AUTH\_LDAP\_USER\_ATTR\_MAP**

**WEBLATE\_AUTH\_LDAP\_BIND\_DN**

**WEBLATE\_AUTH\_LDAP\_BIND\_PASSWORD**

**WEBLATE\_AUTH\_LDAP\_BIND\_PASSWORD\_FILE**

Path to the file containing the LDAP server bind password.

**Shihni edhe:**

`WEBLATE_AUTH_LDAP_BIND_PASSWORD`

**WEBLATE\_AUTH\_LDAP\_CONNECTION\_OPTION\_REFERRALS**

**WEBLATE\_AUTH\_LDAP\_USER\_SEARCH**

**WEBLATE\_AUTH\_LDAP\_USER\_SEARCH\_FILTER**

**WEBLATE\_AUTH\_LDAP\_USER\_SEARCH\_UNION**

**WEBLATE\_AUTH\_LDAP\_USER\_SEARCH\_UNION\_DELIMITER**

LDAP authentication configuration.

**Example for direct bind:**

```
environment:  
  WEBLATE_AUTH_LDAP_SERVER_URI: ldap://ldap.example.org  
  WEBLATE_AUTH_LDAP_USER_DN_TEMPLATE: uid=%(user)s,ou=People,dc=example,dc=net  
  # map weblate 'full_name' to ldap 'name' and weblate 'email' attribute to  
  ↪ 'mail' ldap attribute.  
  # another example that can be used with OpenLDAP: 'full_name:cn,email:mail'  
  WEBLATE_AUTH_LDAP_USER_ATTR_MAP: full_name:name,email:mail
```

**Example for search and bind:**

```
environment:
  WEBLATE_AUTH_LDAP_SERVER_URI: ldap://ldap.example.org
  WEBLATE_AUTH_LDAP_BIND_DN: CN=ldap,CN=Users,DC=example,DC=com
  WEBLATE_AUTH_LDAP_BIND_PASSWORD: password
  WEBLATE_AUTH_LDAP_USER_ATTR_MAP: full_name:name,email:mail
  WEBLATE_AUTH_LDAP_USER_SEARCH: CN=Users,DC=example,DC=com
```

**Example for union search and bind:**

```
environment:
  WEBLATE_AUTH_LDAP_SERVER_URI: ldap://ldap.example.org
  WEBLATE_AUTH_LDAP_BIND_DN: CN=ldap,CN=Users,DC=example,DC=com
  WEBLATE_AUTH_LDAP_BIND_PASSWORD: password
  WEBLATE_AUTH_LDAP_USER_ATTR_MAP: full_name:name,email:mail
  WEBLATE_AUTH_LDAP_USER_SEARCH_UNION: ou=users,dc=example,
  ↪dc=com|ou=otherusers,dc=example,dc=com
```

**Example with search and bind against Active Directory:**

```
environment:
  WEBLATE_AUTH_LDAP_BIND_DN: CN=ldap,CN=Users,DC=example,DC=com
  WEBLATE_AUTH_LDAP_BIND_PASSWORD: password
  WEBLATE_AUTH_LDAP_SERVER_URI: ldap://ldap.example.org
  WEBLATE_AUTH_LDAP_CONNECTION_OPTION_REFERRALS: 0
  WEBLATE_AUTH_LDAP_USER_ATTR_MAP: full_name:name,email:mail
  WEBLATE_AUTH_LDAP_USER_SEARCH: CN=Users,DC=example,DC=com
  WEBLATE_AUTH_LDAP_USER_SEARCH_FILTER: (sAMAccountName=%(user)s)
```

**Shihni edhe:**

*Mirëfilltësim LDAP*

**GitHub**

**WEBLATE\_SOCIAL\_AUTH\_GITHUB\_KEY**

**WEBLATE\_SOCIAL\_AUTH\_GITHUB\_SECRET**

**WEBLATE\_SOCIAL\_AUTH\_GITHUB\_ORG\_KEY**

**WEBLATE\_SOCIAL\_AUTH\_GITHUB\_ORG\_SECRET**

**WEBLATE\_SOCIAL\_AUTH\_GITHUB\_ORG\_NAME**

**WEBLATE\_SOCIAL\_AUTH\_GITHUB\_TEAM\_KEY**

**WEBLATE\_SOCIAL\_AUTH\_GITHUB\_TEAM\_SECRET**

**WEBLATE\_SOCIAL\_AUTH\_GITHUB\_TEAM\_ID**

Enables *Mirëfilltësim GitHub*.

## Bitbucket

WEBLATE\_SOCIAL\_AUTH\_BITBUCKET\_OAUTH2\_KEY

WEBLATE\_SOCIAL\_AUTH\_BITBUCKET\_OAUTH2\_SECRET

WEBLATE\_SOCIAL\_AUTH\_BITBUCKET\_KEY

WEBLATE\_SOCIAL\_AUTH\_BITBUCKET\_SECRET

Enables *Mirëfilltësim Bitbucket*.

## Facebook

WEBLATE\_SOCIAL\_AUTH\_FACEBOOK\_KEY

WEBLATE\_SOCIAL\_AUTH\_FACEBOOK\_SECRET

Enables *Facebook OAuth 2*.

## Google

WEBLATE\_SOCIAL\_AUTH\_GOOGLE\_OAUTH2\_KEY

WEBLATE\_SOCIAL\_AUTH\_GOOGLE\_OAUTH2\_SECRET

WEBLATE\_SOCIAL\_AUTH\_GOOGLE\_OAUTH2\_WHITELISTED\_DOMAINS

WEBLATE\_SOCIAL\_AUTH\_GOOGLE\_OAUTH2\_WHITELISTED\_EMAILS

Enables *Google OAuth 2*.

## GitLab

WEBLATE\_SOCIAL\_AUTH\_GITLAB\_KEY

WEBLATE\_SOCIAL\_AUTH\_GITLAB\_SECRET

WEBLATE\_SOCIAL\_AUTH\_GITLAB\_API\_URL

Enables *GitLab OAuth 2*.

## Gitea

WEBLATE\_SOCIAL\_AUTH\_GITEA\_API\_URL

WEBLATE\_SOCIAL\_AUTH\_GITEA\_KEY

WEBLATE\_SOCIAL\_AUTH\_GITEA\_SECRET

Enables Gitea authentication.

## Azure Active Directory

**WEBLATE\_SOCIAL\_AUTH\_AZUREAD\_OAUTH2\_KEY**

**WEBLATE\_SOCIAL\_AUTH\_AZUREAD\_OAUTH2\_SECRET**

Enables Azure Active Directory authentication, see *Microsoft Azure Active Directory*.

## Azure Active Directory with Tenant support

**WEBLATE\_SOCIAL\_AUTH\_AZUREAD\_TENANT\_OAUTH2\_KEY**

**WEBLATE\_SOCIAL\_AUTH\_AZUREAD\_TENANT\_OAUTH2\_SECRET**

**WEBLATE\_SOCIAL\_AUTH\_AZUREAD\_TENANT\_OAUTH2\_TENANT\_ID**

Enables Azure Active Directory authentication with Tenant support, see *Microsoft Azure Active Directory*.

## Keycloak

**WEBLATE\_SOCIAL\_AUTH\_KEYCLOAK\_KEY**

**WEBLATE\_SOCIAL\_AUTH\_KEYCLOAK\_SECRET**

**WEBLATE\_SOCIAL\_AUTH\_KEYCLOAK\_PUBLIC\_KEY**

**WEBLATE\_SOCIAL\_AUTH\_KEYCLOAK\_ALGORITHM**

**WEBLATE\_SOCIAL\_AUTH\_KEYCLOAK\_AUTHORIZATION\_URL**

**WEBLATE\_SOCIAL\_AUTH\_KEYCLOAK\_ACCESS\_TOKEN\_URL**

**WEBLATE\_SOCIAL\_AUTH\_KEYCLOAK\_TITLE**

**WEBLATE\_SOCIAL\_AUTH\_KEYCLOAK\_IMAGE**

Enables Keycloak authentication, see [documentation](#).

## Linux vendors

You can enable authentication using Linux vendors authentication services by setting following variables to any value.

**WEBLATE\_SOCIAL\_AUTH\_FEDORA**

**WEBLATE\_SOCIAL\_AUTH\_OPENSUSE**

**WEBLATE\_SOCIAL\_AUTH\_OPENINFRA**

**WEBLATE\_SOCIAL\_AUTH\_UBUNTU**

### Slack

**WEBLATE\_SOCIAL\_AUTH\_SLACK\_KEY**

**SOCIAL\_AUTH\_SLACK\_SECRET**

Enables Slack authentication, see *Slack*.

### OpenID Connect

Të reja në versionin 4.13-1.

**WEBLATE\_SOCIAL\_AUTH\_OIDC\_OIDC\_ENDPOINT**

**WEBLATE\_SOCIAL\_AUTH\_OIDC\_KEY**

**WEBLATE\_SOCIAL\_AUTH\_OIDC\_SECRET**

**WEBLATE\_SOCIAL\_AUTH\_OIDC\_USERNAME\_KEY**

Configures generic OpenID Connect integration.

**Shihni edhe:**

[OIDC \(OpenID Connect\)](#)

### SAML

Self-signed SAML keys are automatically generated on first container startup. In case you want to use own keys, place the certificate and private key in `/app/data/ssl/saml.crt` and `/app/data/ssl/saml.key`.

**WEBLATE\_SAML\_IDP\_ENTITY\_ID**

**WEBLATE\_SAML\_IDP\_URL**

**WEBLATE\_SAML\_IDP\_X509CERT**

**WEBLATE\_SAML\_IDP\_IMAGE**

**WEBLATE\_SAML\_IDP\_TITLE**

SAML Identity Provider settings, see *Mirëfilltësim SAML*.

### Other authentication settings

**WEBLATE\_NO\_EMAIL\_AUTH**

Disables e-mail authentication when set to any value. See *Çaktivizim mirëfilltësimesh me fjalëkalim*.

### Ujdisje baze të dhënash PostgreSQL

The database is created by `docker-compose.yml`, so these settings affect both Weblate and PostgreSQL containers.

**Shihni edhe:**

*Ujdisje baze të dhënash për Weblate*

**POSTGRES\_PASSWORD**

Fjalëkalim PostgreSQL.

**POSTGRES\_PASSWORD\_FILE**

Path to the file containing the PostgreSQL password. Use as an alternative to POSTGRES\_PASSWORD.

**POSTGRES\_USER**

Emër përdoruesi PostgreSQL.

**POSTGRES\_DATABASE**

Emër baze të dhënash PostgreSQL.

**POSTGRES\_HOST**

PostgreSQL server hostname or IP address. Defaults to `database`.

**POSTGRES\_PORT**

PostgreSQL server port. Defaults to none (uses the default value).

**POSTGRES\_SSL\_MODE**

Configure how PostgreSQL handles SSL in connection to the server, for possible choices see [SSL Mode Descriptions](#)

**POSTGRES\_ALTER\_ROLE**

Configures name of role to alter during migrations, see *Formësim i Weblate-it që të përdorë PostgreSQL-in*.

**POSTGRES\_CONN\_MAX\_AGE**

Të reja në versionin 4.8.1.

The lifetime of a database connection, as an integer of seconds. Use 0 to close database connections at the end of each request (this is the default behavior).

Enabling connection persistence will typically, cause more open connection to the database. Please adjust your database configuration prior enabling.

Formësim shembull:

```
environment:
  POSTGRES_CONN_MAX_AGE: 3600
```

**Shihni edhe:**

`CONN_MAX_AGE`, [Persistent connections](#)

**POSTGRES\_DISABLE\_SERVER\_SIDE\_CURSORS**

Të reja në versionin 4.9.1.

Disable server side cursors in the database. This is necessary in some **pgbouncer** setups.

Formësim shembull:

```
environment:
  POSTGRES_DISABLE_SERVER_SIDE_CURSORS: 1
```

**Shihni edhe:**

`DISABLE_SERVER_SIDE_CURSORS`, [Transaction pooling and server-side cursors](#)

### Database backup settings

#### Shihni edhe:

*Dumped data for backups*

#### **WEBLATE\_DATABASE\_BACKUP**

Configures the daily database dump using `DATABASE_BACKUP`. Defaults to `plain`.

### Caching server setup

Using Redis is strongly recommended by Weblate and you have to provide a Redis instance when running Weblate in Docker.

#### Shihni edhe:

*Aktivizoni përdorim fshehtine*

#### **REDIS\_HOST**

The Redis server hostname or IP address. Defaults to `cache`.

#### **REDIS\_PORT**

The Redis server port. Defaults to `6379`.

#### **REDIS\_DB**

The Redis database number, defaults to `1`.

#### **REDIS\_PASSWORD**

The Redis server password, not used by default.

#### **REDIS\_PASSWORD\_FILE**

Path to the file containing the Redis server password.

#### Shihni edhe:

`REDIS_PASSWORD`

#### **REDIS\_TLS**

Enables using SSL for Redis connection.

#### **REDIS\_VERIFY\_SSL**

Can be used to disable SSL certificate verification for Redis connection.

### Ujdisje shërbyesi email-esh

To make outgoing e-mail work, you need to provide a mail server.

Shembull formësimi TLS-je:

```
environment:
  WEBLATE_EMAIL_HOST: smtp.example.com
  WEBLATE_EMAIL_HOST_USER: user
  WEBLATE_EMAIL_HOST_PASSWORD: pass
```

Shembull formësimi SSL-je:

```
environment:
  WEBLATE_EMAIL_HOST: smtp.example.com
  WEBLATE_EMAIL_PORT: 465
  WEBLATE_EMAIL_HOST_USER: user
  WEBLATE_EMAIL_HOST_PASSWORD: pass
```

(vazhdon në faqen pasuese)



(vazhduar nga faqja e mëparshme)

```
WEBLATE_EMAIL_USE_TLS: 0
WEBLATE_EMAIL_USE_SSL: 1
```

**Shihni edhe:***Formësim i email-eve që dërgohen***WEBLATE\_EMAIL\_HOST**

Mail server hostname or IP address.

**Shihni edhe:**

`WEBLATE_EMAIL_PORT`, `WEBLATE_EMAIL_USE_SSL`, `WEBLATE_EMAIL_USE_TLS`,  
`EMAIL_HOST`

**WEBLATE\_EMAIL\_PORT**

Mail server port, defaults to 25.

**Shihni edhe:**`EMAIL_PORT`**WEBLATE\_EMAIL\_HOST\_USER**

E-mail authentication user.

**Shihni edhe:**`EMAIL_HOST_USER`**WEBLATE\_EMAIL\_HOST\_PASSWORD**

E-mail authentication password.

**Shihni edhe:**`EMAIL_HOST_PASSWORD`**WEBLATE\_EMAIL\_HOST\_PASSWORD\_FILE**

Path to the file containing the e-mail authentication password.

**Shihni edhe:**`WEBLATE_EMAIL_HOST_PASSWORD`**WEBLATE\_EMAIL\_USE\_SSL**

Whether to use an implicit TLS (secure) connection when talking to the SMTP server. In most e-mail documentation, this type of TLS connection is referred to as SSL. It is generally used on port 465. If you are experiencing problems, see the explicit TLS setting `WEBLATE_EMAIL_USE_TLS`.

Ndryshuar në versionin 4.11: The SSL/TLS support is automatically enabled based on the `WEBLATE_EMAIL_PORT`.

**Shihni edhe:**`WEBLATE_EMAIL_PORT`, `WEBLATE_EMAIL_USE_TLS`, `EMAIL_USE_SSL`**WEBLATE\_EMAIL\_USE\_TLS**

Whether to use a TLS (secure) connection when talking to the SMTP server. This is used for explicit TLS connections, generally on port 587 or 25. If you are experiencing connections that hang, see the implicit TLS setting `WEBLATE_EMAIL_USE_SSL`.

Ndryshuar në versionin 4.11: The SSL/TLS support is automatically enabled based on the `WEBLATE_EMAIL_PORT`.

**Shihni edhe:**`WEBLATE_EMAIL_PORT`, `WEBLATE_EMAIL_USE_SSL`, `EMAIL_USE_TLS`

### **WEBLATE\_EMAIL\_BACKEND**

Configures Django back-end to use for sending e-mails.

**Shihni edhe:**

*Formësoni dërgimi email-esh, EMAIL\_BACKEND*

### **WEBLATE\_AUTO\_UPDATE**

Configures if and how Weblate should update repositories.

**Shihni edhe:**

*AUTO\_UPDATE*

---

**Shënim:** This is a Boolean setting (use "true" or "false").

---

## Site integration

### **WEBLATE\_GET\_HELP\_URL**

Configures *GET\_HELP\_URL*.

### **WEBLATE\_STATUS\_URL**

Configures *STATUS\_URL*.

### **WEBLATE\_LEGAL\_URL**

Configures *LEGAL\_URL*.

### **WEBLATE\_PRIVACY\_URL**

Configures *PRIVACY\_URL*.

## Error reporting

It is recommended to collect errors from the installation systematically, see *Collecting error reports*.

To enable support for Rollbar, set the following:

### **ROLLBAR\_KEY**

Your Rollbar post server access token.

### **ROLLBAR\_ENVIRONMENT**

Your Rollbar environment, defaults to `production`.

To enable support for Sentry, set following:

### **SENTRY\_DSN**

Your Sentry DSN.

### **SENTRY\_ENVIRONMENT**

Your Sentry Environment (optional).

## CDN përkthimesh

**WEBLATE\_LOCALIZE\_CDN\_URL**

**WEBLATE\_LOCALIZE\_CDN\_PATH**

Të reja në versionin 4.2.1.

Configuration for *CDN përkthimesh JavaScript*.

The `WEBLATE_LOCALIZE_CDN_PATH` is path within the container. It should be stored on the persistent volume and not in the transient storage.

One of possibilities is storing that inside the Weblate data dir:

```
environment:
  WEBLATE_LOCALIZE_CDN_URL: https://cdn.example.com/
  WEBLATE_LOCALIZE_CDN_PATH: /app/data/l10n-cdn
```

**Shënim:** You are responsible for setting up serving of the files generated by Weblate, it only does stores the files in configured location.

**Shihni edhe:**

weblate-cdn, `LOCALIZE_CDN_URL`, `LOCALIZE_CDN_PATH`

## Changing enabled apps, checks, add-ons or autofixes

Të reja në versionin 3.8-5.

The built-in configuration of enabled checks, add-ons or autofixes can be adjusted by the following variables:

**WEBLATE\_ADD\_APPS**

**WEBLATE\_REMOVE\_APPS**

**WEBLATE\_ADD\_CHECK**

**WEBLATE\_REMOVE\_CHECK**

**WEBLATE\_ADD\_AUTOFIX**

**WEBLATE\_REMOVE\_AUTOFIX**

**WEBLATE\_ADD\_ADDONS**

**WEBLATE\_REMOVE\_ADDONS**

**Example:**

```
environment:
  WEBLATE_REMOVE_AUTOFIX: weblate.trans.autofixes.whitespace.
  ↳ SameBookendingWhitespace
  WEBLATE_ADD_ADDONS: customize.addons.MyAddon,customize.addons.OtherAddon
```

**Shihni edhe:**

`CHECK_LIST`, `AUTOFIX_LIST`, `WEBLATE_ADDONS`, `INSTALLED_APPS`

### Container settings

#### WEBLATE\_WORKERS

Të reja në versionin 4.6.1.

Base number of worker processes running in the container. When not set it is determined automatically on container startup based on number of CPU cores available.

It is used to determine `CELERY_MAIN_OPTIONS`, `CELERY_NOTIFY_OPTIONS`, `CELERY_MEMORY_OPTIONS`, `CELERY_TRANSLATE_OPTIONS`, `CELERY_BACKUP_OPTIONS`, `CELERY_BEAT_OPTIONS`, and `WEB_WORKERS`. You can use these settings to fine-tune.

#### CELERY\_MAIN\_OPTIONS

#### CELERY\_NOTIFY\_OPTIONS

#### CELERY\_MEMORY\_OPTIONS

#### CELERY\_TRANSLATE\_OPTIONS

#### CELERY\_BACKUP\_OPTIONS

#### CELERY\_BEAT\_OPTIONS

These variables allow you to adjust Celery worker options. It can be useful to adjust concurrency (`--concurrency 16`) or use different pool implementation (`--pool=gevent`).

By default, the number of concurrent workers is based on `WEBLATE_WORKERS`.

#### Example:

```
environment:  
  CELERY_MAIN_OPTIONS: --concurrency 16
```

#### Shihni edhe:

Celery worker options, *Background tasks using Celery*

#### WEB\_WORKERS

Configure how many uWSGI workers should be executed.

It defaults to `WEBLATE_WORKERS`.

#### Example:

```
environment:  
  WEB_WORKERS: 32
```

#### WEBLATE\_SERVICE

Defines which services should be executed inside the container. Use this for *Scaling horizontally*.

Following services are defined:

##### **celery-beat**

Celery task scheduler, only one instance should be running. This container is also responsible for the database structure migrations and it should be started prior others.

##### **celery-backup**

Celery worker for backups, only one instance should be running.

##### **celery-celery**

Generic Celery worker.

##### **celery-memory**

Translation memory Celery worker.

**celery-notify**

Notifications Celery worker.

**celery-translate**

Automatic translation Celery worker.

**web**

Web server.

## Docker container volumes

There are two volumes (data and cache) exported by the Weblate container. The other service containers (PostgreSQL or Redis) have their data volumes as well, but those are not covered by this document.

The data volume is used to store Weblate persistent data such as cloned repositories or to customize Weblate installation.

The placement of the Docker volume on host system depends on your Docker configuration, but usually it is stored in `/var/lib/docker/volumes/weblate-docker_weblate-data/_data/` (the path consist of name of your docker-compose directory, container, and volume names). In the container it is mounted as `/app/data`.

The cache volume is mounted as `/app/cache` and is used to store static files and `CACHE_DIR`. Its content is recreated on container startup and the volume can be mounted using ephemeral filesystem such as `tmpfs`.

When creating the volumes manually, the directories should be owned by UID 1000 as that is user used inside the container.

**Shihni edhe:**

[Docker volumes documentation](#)

## Configuration beyond environment variables

*Docker environment variables* are intended to expose most *configuration settings* of relevance for Weblate installations.

If you find a setting that is not exposed as an environment variable, and you believe that it should be, feel free to *ask for it to be exposed in a future version of Weblate*.

If you need to modify a setting that is not exposed as a Docker environment variable, you can still do so, either *from the data volume* or *extending the Docker image*.

**Shihni edhe:**

*Përshtatje e Weblate-it*

## Overriding settings from the data volume

You can create a file at `/app/data/settings-override.py`, i.e. at the root of the *data volume*, to extend or override settings defined through environment variables.

## Overriding settings by extending the Docker image

To override settings at the Docker image level instead of from the data volume:

1. *Create a custom Python package.*
2. Add a module to your package that imports all settings from `weblate.settings_docker`.

For example, within the example package structure defined at *Krijim i një moduli Python*, you could create a file at `weblate_customization/weblate_customization/settings.py` with the following initial code:

```
from weblate.settings_docker import *
```

3. Create a custom `Dockerfile` that inherits from the official Weblate Docker image, and then installs your package and points the `DJANGO_SETTINGS_MODULE` environment variable to your settings module:

```
FROM weblate/weblate

USER root

COPY weblate_customization /usr/src/weblate_customization
RUN pip install --no-cache-dir /usr/src/weblate_customization
ENV DJANGO_SETTINGS_MODULE=weblate_customization.settings

USER 1000
```

4. Instead of using the official Weblate Docker image, build a custom image from this `Dockerfile` file.

There is **no clean way** to do this with `docker-compose.override.yml`. You *could* add `build: .` to the `weblate` node in that file, but then your custom image will be tagged as `weblate/weblate` in your system, which could be problematic.

So, instead of using the `docker-compose.yml` straight from the [official repository](#), unmodified, and extending it through `docker-compose.override.yml`, you may want to make a copy of the official `docker-compose.yml` file, and edit your copy to replace `image: weblate/weblate` with `build: ..`

See the [Compose file build reference](#) for details on building images from source when using `docker-compose`.

5. Extend your custom settings module to define or redefine settings.

You can define settings before or after the import statement above to determine which settings take precedence. Settings defined before the import statement can be overridden by environment variables and setting overrides defined in the data volume. Setting defined after the import statement cannot be overridden.

You can also go further. For example, you can reproduce some of the things that `weblate.docker_settings` [does](#), such as exposing settings as environment variables, or allow overriding settings from Python files in the data volume.

## Replacing logo and other static files

Të reja në versionin 3.8-5.

The static files coming with Weblate can be overridden by placing into `/app/data/python/customize/static` (see [Docker container volumes](#)). For example creating `/app/data/python/customize/static/favicon.ico` will replace the favicon.

---

**Ndihmëz:** The files are copied to the corresponding location upon container startup, so a restart of Weblate is needed after changing the content of the volume.

---

This approach can be also used to override Weblate templates. For example *Ligjore* documents can be placed into `/app/data/python/customize/templates/legal/documents`.

Alternatively you can also include own module (see *Përshatje e Weblate-it*) and add it as separate volume to the Docker container, for example:

```
weblate:
  volumes:
    - weblate-data:/app/data
    - ./weblate_customization/weblate_customization:/app/data/python/weblate_
      ↪ customization
  environment:
    WEBLATE_ADD_APPS: weblate_customization
```

## Configuring PostgreSQL server

The PostgreSQL container uses default PostgreSQL configuration and it won't effectively utilize your CPU cores or memory. It is recommended to customize the configuration to improve the performance.

The configuration can be adjusted as described in *Database Configuration* at [https://hub.docker.com/\\_/postgres](https://hub.docker.com/_/postgres). The configuration matching your environment can be generated using <https://pgtune.leopard.in.ua/>.

## Container internals

The container is using **supervisor** to start individual services. In case of *Scaling horizontally*, it only starts single service in a container.

To check the services status use:

```
docker-compose exec --user weblate weblate supervisorctl status
```

There are individual services for each Celery queue (see *Background tasks using Celery* for details). You can stop processing some tasks by stopping the appropriate worker:

```
docker-compose exec --user weblate weblate supervisorctl stop celery-translate
```

## Installing on Debian and Ubuntu

### Domosdoshmëri hardware

Weblate should run on any contemporary hardware without problems, the following is the minimal configuration required to run Weblate on a single host (Weblate, database and webserver):

- 3 GB of RAM
- 2 CPU cores
- 1 GB of storage space

The more memory the better - it is used for caching on all levels (filesystem, database and Weblate).

Many concurrent users increases the amount of needed CPU cores. For hundreds of translation components at least 4 GB of RAM is recommended.

The typical database storage usage is around 300 MB per 1 million hosted words. Storage space needed for cloned repositories varies, but Weblate tries to keep their size minimal by doing shallow clones.

**Shënim:** Actual requirements for your installation of Weblate vary heavily based on the size of the translations managed in it.

---

### Instalim

#### System requirements

Install the dependencies needed to build the Python modules (see *Domosdoshmëri software*):

```
apt install -y \
    libxml2-dev libxslt-dev libfreetype6-dev libjpeg-dev libz-dev libyaml-dev \
    libffi-dev libcairo-dev gir1.2-pango-1.0 libgirepository1.0-dev \
    libacl1-dev libssl-dev libpq-dev libjpeg-dev build-essential \
    python3-gdbm python3-dev python3-pip python3-virtualenv virtualenv git
```

Install wanted optional dependencies depending on features you intend to use (see *Varësi opsionale*):

```
apt install -y \
    tesseract-ocr libtesseract-dev libleptonica-dev \
    libldap2-dev libldap-common libsasl2-dev \
    libxmlsec1-dev
```

Optionally install software for running production server, see *Running server*, *Ujdisje baze të dhënash për Weblate*, *Background tasks using Celery*. Depending on size of your installation you might want to run these components on dedicated servers.

The local installation instructions:

```
# Web server option 1: NGINX and uWSGI
apt install -y nginx uwsgi uwsgi-plugin-python3

# Web server option 2: Apache with ``mod_wsgi``
apt install -y apache2 libapache2-mod-wsgi-py3

# Caching backend: Redis
apt install -y redis-server

# Database server: PostgreSQL
apt install -y postgresql postgresql-contrib

# SMTP server
apt install -y exim4
```

#### Python modules

**Ndihmëz:** We're using virtualenv to install Weblate in a separate environment from your system. If you are not familiar with it, check virtualenv [User Guide](#).

---

1. Create the virtualenv for Weblate:

```
virtualenv ~/weblate-env
```

2. Activate the virtualenv for Weblate:



```
. ~/weblate-env/bin/activate
```

3. Install Weblate including all optional dependencies:

```
# Install Weblate with all optional dependencies
pip install "Weblate[all]"
```

Please check *Varësi opsionale* for fine-tuning of optional dependencies.

**Shënim:** On some Linux distributions running Weblate fails with libffi error:

```
ffi_prep_closure(): bad user_data (it seems that the version of the libffi
↪library seen at runtime is different from the 'ffi.h' file seen at compile-
↪time)
```

This is caused by incompatibility of binary packages distributed via PyPI with the distribution. To address this, you need to rebuild the package on your system:

```
pip install --force-reinstall --no-binary :all: cffi
```

## Configuring Weblate

**Shënim:** The following assumes the virtualenv used by Weblate is activated (by executing `. ~/weblate-env/bin/activate`). If not, specify the full path to the **weblate** command as `~/weblate-env/bin/weblate`.

1. Copy the file `~/weblate-env/lib/python3.9/site-packages/weblate/settings_example.py` to `~/weblate-env/lib/python3.9/site-packages/weblate/settings.py`.
2. Adjust the values in the new `settings.py` file to your liking. You will need to provide at least the database credentials and Django secret key, but you will want more changes for production setup, see *Përshtatje formësimi*.
3. Create the database and its structure for Weblate (the example settings use PostgreSQL, check *Ujdisje baze të dhënash për Weblate* for a production-ready setup):

```
weblate migrate
```

4. Create an account for the administrator user and copy its password to the clipboard, and also save it for later use:

```
weblate createadmin
```

5. Collect the static files for your web server (see *Running server* and *Serving static files*):

```
weblate collectstatic
```

6. Compress the JavaScript and CSS files (optional, see *Compressing client assets*):

```
weblate compress
```

7. Start the Celery workers. This is not necessary for development purposes, but strongly recommended otherwise. *Background tasks using Celery* has more info:

```
~/weblate-env/lib/python3.9/site-packages/weblate/examples/celery start
```

8. Start the development server (*Running server* details a production setup):

```
weblate runserver
```

### After installation

Congratulations, your Weblate server is now running and you can start using it.

- You can now access Weblate on `http://localhost:8000/`.
- Sign in with admin credentials obtained during installation or register with new users.
- You can now run Weblate commands using **weblate** command when Weblate virtualenv is active, see *Management commands*.
- You can stop the test server with Ctrl+C.
- Review potential issues with your installation either on `/manage/performance/` URL (see *Ndërfaqe administrimi*) or using **weblate check --deploy**, see *Production setup*.

### Adding translation

1. Open the admin interface (`http://localhost:8000/create/project/`) and create the project you want to translate. See *Project configuration* for more details.

All you need to specify here is the project name and its website.

2. Create a component which is the real object for translation - it points to the VCS repository, and selects which files to translate. See *Component configuration* for more details.

The important fields here are: *Emër përbërësi*, *Depo kodi burim*, and *Maskë kartele* for finding translatable files. Weblate supports a wide range of formats including *GNU gettext*, *Burime vargësh Android*, *Vargje Apple iOS*, *Veti Java*, *Stringsdict format* or *Fluent format*, see *Formate të mbuluar kartelash* for more details.

3. Once the above is completed (it can be lengthy process depending on the size of your VCS repository, and number of messages to translate), you can start translating.

### Installing on SUSE and openSUSE

#### Domosdoshmëri hardware

Weblate should run on any contemporary hardware without problems, the following is the minimal configuration required to run Weblate on a single host (Weblate, database and webserver):

- 3 GB of RAM
- 2 CPU cores
- 1 GB of storage space

The more memory the better - it is used for caching on all levels (filesystem, database and Weblate).

Many concurrent users increases the amount of needed CPU cores. For hundreds of translation components at least 4 GB of RAM is recommended.

The typical database storage usage is around 300 MB per 1 million hosted words. Storage space needed for cloned repositories varies, but Weblate tries to keep their size minimal by doing shallow clones.

---

**Shënim:** Actual requirements for your installation of Weblate vary heavily based on the size of the translations managed in it.

---

## Instalim

### System requirements

Install the dependencies needed to build the Python modules (see *Domosdoshmëri software*):

```
zypper install \
  libxslt-devel libxml2-devel freetype-devel libjpeg-devel zlib-devel \
  libyaml-devel libffi-devel cairo-devel pango-devel \
  gobject-introspection-devel libacl-devel python3-pip python3-virtualenv \
  python3-devel git
```

Install wanted optional dependencies depending on features you intend to use (see *Varësi opsionale*):

```
zypper install tesseract-ocr tesseract-devel leptonica-devel
zypper install libldap2-devel libsasl2-devel
zypper install libxmlsec1-devel
```

Optionally install software for running production server, see *Running server*, *Ujdisje baze të dhënash për Weblate*, *Background tasks using Celery*. Depending on size of your installation you might want to run these components on dedicated servers.

The local installation instructions:

```
# Web server option 1: NGINX and uWSGI
zypper install nginx uwsgi uwsgi-plugin-python3

# Web server option 2: Apache with ``mod_wsgi``
zypper install apache2 apache2-mod_wsgi

# Caching backend: Redis
zypper install redis-server

# Database server: PostgreSQL
zypper install postgresql postgresql-contrib

# SMTP server
zypper install postfix
```

### Python modules

**Ndihmëz:** We're using virtualenv to install Weblate in a separate environment from your system. If you are not familiar with it, check virtualenv [User Guide](#).

1. Create the virtualenv for Weblate:

```
virtualenv ~/weblate-env
```

2. Activate the virtualenv for Weblate:

```
. ~/weblate-env/bin/activate
```

3. Install Weblate including all optional dependencies:

```
# Install Weblate with all optional dependencies
pip install "Weblate[all]"
```

Please check *Varësi opsionale* for fine-tuning of optional dependencies.

---

**Shënim:** On some Linux distributions running Weblate fails with libffi error:

```
ffi_prep_closure(): bad user_data (it seems that the version of the libffi_
→library seen at runtime is different from the 'ffi.h' file seen at compile-
→time)
```

This is caused by incompatibility of binary packages distributed via PyPI with the distribution. To address this, you need to rebuild the package on your system:

```
pip install --force-reinstall --no-binary :all: cffi
```

---

## Configuring Weblate

---

**Shënim:** The following assumes the virtualenv used by Weblate is activated (by executing `. ~/weblate-env/bin/activate`). If not, specify the full path to the **weblate** command as `~/weblate-env/bin/weblate`.

---

1. Copy the file `~/weblate-env/lib/python3.9/site-packages/weblate/settings_example.py` to `~/weblate-env/lib/python3.9/site-packages/weblate/settings.py`.
2. Adjust the values in the new `settings.py` file to your liking. You will need to provide at least the database credentials and Django secret key, but you will want more changes for production setup, see *Përshtatje formësimi*.
3. Create the database and its structure for Weblate (the example settings use PostgreSQL, check *Ujdisje baze të dhënash për Weblate* for a production-ready setup):

```
weblate migrate
```

4. Create an account for the administrator user and copy its password to the clipboard, and also save it for later use:

```
weblate createadmin
```

5. Collect the static files for your web server (see *Running server* and *Serving static files*):

```
weblate collectstatic
```

6. Compress the JavaScript and CSS files (optional, see *Compressing client assets*):

```
weblate compress
```

7. Start the Celery workers. This is not necessary for development purposes, but strongly recommended otherwise. *Background tasks using Celery* has more info:

```
~/weblate-env/lib/python3.9/site-packages/weblate/examples/celery start
```

8. Start the development server (*Running server* details a production setup):

```
weblate runserver
```

## After installation

Congratulations, your Weblate server is now running and you can start using it.

- You can now access Weblate on `http://localhost:8000/`.
- Sign in with admin credentials obtained during installation or register with new users.
- You can now run Weblate commands using **weblate** command when Weblate virtualenv is active, see *Management commands*.
- You can stop the test server with Ctrl+C.
- Review potential issues with your installation either on `/manage/performance/` URL (see *Ndërfaqe administrimi*) or using **weblate check --deploy**, see *Production setup*.

## Adding translation

1. Open the admin interface (`http://localhost:8000/create/project/`) and create the project you want to translate. See *Project configuration* for more details.

All you need to specify here is the project name and its website.

2. Create a component which is the real object for translation - it points to the VCS repository, and selects which files to translate. See *Component configuration* for more details.

The important fields here are: *Emër përbërësi*, *Depo kodi burim*, and *Maskë kartele* for finding translatable files. Weblate supports a wide range of formats including *GNU gettext*, *Burime vargësh Android*, *Vargje Apple iOS*, *Veti Java*, *Stringsdict format* or *Fluent format*, see *Formate të mbuluar kartelash* for more details.

3. Once the above is completed (it can be lengthy process depending on the size of your VCS repository, and number of messages to translate), you can start translating.

## Installing on RedHat, Fedora and CentOS

### Domosdoshmëri hardware

Weblate should run on any contemporary hardware without problems, the following is the minimal configuration required to run Weblate on a single host (Weblate, database and webserver):

- 3 GB of RAM
- 2 CPU cores
- 1 GB of storage space

The more memory the better - it is used for caching on all levels (filesystem, database and Weblate).

Many concurrent users increases the amount of needed CPU cores. For hundreds of translation components at least 4 GB of RAM is recommended.

The typical database storage usage is around 300 MB per 1 million hosted words. Storage space needed for cloned repositories varies, but Weblate tries to keep their size minimal by doing shallow clones.

---

**Shënim:** Actual requirements for your installation of Weblate vary heavily based on the size of the translations managed in it.

---

### Instalim

#### System requirements

Install the dependencies needed to build the Python modules (see *Domosdoshmëri software*):

```
dnf install \
    libxslt-devel libxml2-devel freetype-devel libjpeg-devel zlib-devel \
    libyaml-devel libffi-devel cairo-devel pango-devel \
    gobject-introspection-devel libacl-devel python3-pip python3-virtualenv \
    python3-devel git
```

Install wanted optional dependencies depending on features you intend to use (see *Varësi opsionale*):

```
dnf install tesseract-langpack-eng tesseract-devel leptonica-devel
dnf install libldap2-devel libsasl2-devel
dnf install libxmlsec1-devel
```

Optionally install software for running production server, see *Running server*, *Ujdisje baze të dhënash për Weblate*, *Background tasks using Celery*. Depending on size of your installation you might want to run these components on dedicated servers.

The local installation instructions:

```
# Web server option 1: NGINX and uWSGI
dnf install nginx uwsgi uwsgi-plugin-python3

# Web server option 2: Apache with ``mod_wsgi``
dnf install apache2 apache2-mod_wsgi

# Caching backend: Redis
dnf install redis

# Database server: PostgreSQL
dnf install postgresql postgresql-contrib

# SMTP server
dnf install postfix
```

#### Python modules

---

**Ndihmëz:** We're using virtualenv to install Weblate in a separate environment from your system. If you are not familiar with it, check virtualenv [User Guide](#).

---

1. Create the virtualenv for Weblate:

```
virtualenv ~/weblate-env
```

2. Activate the virtualenv for Weblate:

```
. ~/weblate-env/bin/activate
```

3. Install Weblate including all optional dependencies:

```
# Install Weblate with all optional dependencies
pip install "Weblate[all]"
```

Please check *Varësi opsionale* for fine-tuning of optional dependencies.

**Shënim:** On some Linux distributions running Weblate fails with libffi error:

```
ffi_prep_closure(): bad user_data (it seems that the version of the libffi
→library seen at runtime is different from the 'ffi.h' file seen at compile-
→time)
```

This is caused by incompatibility of binary packages distributed via PyPI with the distribution. To address this, you need to rebuild the package on your system:

```
pip install --force-reinstall --no-binary :all: cffi
```

## Configuring Weblate

**Shënim:** The following assumes the virtualenv used by Weblate is activated (by executing `. ~/weblate-env/bin/activate`). If not, specify the full path to the **weblate** command as `~/weblate-env/bin/weblate`.

1. Copy the file `~/weblate-env/lib/python3.9/site-packages/weblate/settings_example.py` to `~/weblate-env/lib/python3.9/site-packages/weblate/settings.py`.
2. Adjust the values in the new `settings.py` file to your liking. You will need to provide at least the database credentials and Django secret key, but you will want more changes for production setup, see *Përshtatje formësimi*.
3. Create the database and its structure for Weblate (the example settings use PostgreSQL, check *Ujdisje baze të dhënash për Weblate* for a production-ready setup):

```
weblate migrate
```

4. Create an account for the administrator user and copy its password to the clipboard, and also save it for later use:

```
weblate createadmin
```

5. Collect the static files for your web server (see *Running server* and *Serving static files*):

```
weblate collectstatic
```

6. Compress the JavaScript and CSS files (optional, see *Compressing client assets*):

```
weblate compress
```

7. Start the Celery workers. This is not necessary for development purposes, but strongly recommended otherwise. *Background tasks using Celery* has more info:

```
~/weblate-env/lib/python3.9/site-packages/weblate/examples/celery start
```

8. Start the development server (*Running server* details a production setup):

```
weblate runserver
```

### After installation

Congratulations, your Weblate server is now running and you can start using it.

- You can now access Weblate on `http://localhost:8000/`.
- Sign in with admin credentials obtained during installation or register with new users.
- You can now run Weblate commands using **weblate** command when Weblate virtualenv is active, see *Management commands*.
- You can stop the test server with Ctrl+C.
- Review potential issues with your installation either on `/manage/performance/` URL (see *Ndërfaqe administrimi*) or using **weblate check --deploy**, see *Production setup*.

### Adding translation

1. Open the admin interface (`http://localhost:8000/create/project/`) and create the project you want to translate. See *Project configuration* for more details.

All you need to specify here is the project name and its website.

2. Create a component which is the real object for translation - it points to the VCS repository, and selects which files to translate. See *Component configuration* for more details.

The important fields here are: *Emër përbërësi*, *Depo kodi burim*, and *Maskë kartele* for finding translatable files. Weblate supports a wide range of formats including *GNU gettext*, *Burime vargësh Android*, *Vargje Apple iOS*, *Veti Java*, *Stringsdict format* or *Fluent format*, see *Formate të mbuluar kartelash* for more details.

3. Once the above is completed (it can be lengthy process depending on the size of your VCS repository, and number of messages to translate), you can start translating.

### Installing on macOS

#### Domosdoshmëri hardware

Weblate should run on any contemporary hardware without problems, the following is the minimal configuration required to run Weblate on a single host (Weblate, database and webserver):

- 3 GB of RAM
- 2 CPU cores
- 1 GB of storage space

The more memory the better - it is used for caching on all levels (filesystem, database and Weblate).

Many concurrent users increases the amount of needed CPU cores. For hundreds of translation components at least 4 GB of RAM is recommended.

The typical database storage usage is around 300 MB per 1 million hosted words. Storage space needed for cloned repositories varies, but Weblate tries to keep their size minimal by doing shallow clones.

---

**Shënim:** Actual requirements for your installation of Weblate vary heavily based on the size of the translations managed in it.

---



## Instalim

### System requirements

Install the dependencies needed to build the Python modules (see *Domosdoshmëri software*):

```
brew install python pango cairo gobject-introspection libffi glib libyaml
pip install virtualenv
```

Make sure pip will be able to find the libffi and openssl versions provided by homebrew — this will be needed during the installation build step.

```
export PKG_CONFIG_PATH="/usr/local/opt/libffi/lib/pkgconfig:/usr/local/opt/
↳openssl@3/lib/pkgconfig"
```

Install wanted optional dependencies depending on features you intend to use (see *Varësi opsionale*):

```
brew install tesseract
```

Optionally install software for running production server, see *Running server*, *Ujdisje baze të dhënash për Weblate*, *Background tasks using Celery*. Depending on size of your installation you might want to run these components on dedicated servers.

The local installation instructions:

```
# Web server option 1: NGINX and uWSGI
brew install nginx uwsgi

# Web server option 2: Apache with ``mod_wsgi``
brew install httpd

# Caching backend: Redis
brew install redis

# Database server: PostgreSQL
brew install postgresql
```

## Python modules

**Ndihmëz:** We're using virtualenv to install Weblate in a separate environment from your system. If you are not familiar with it, check virtualenv [User Guide](#).

1. Create the virtualenv for Weblate:

```
virtualenv ~/weblate-env
```

2. Activate the virtualenv for Weblate:

```
. ~/weblate-env/bin/activate
```

3. Install Weblate including all optional dependencies:

```
# Install Weblate with all optional dependencies
pip install "Weblate[all]"
```

Please check *Varësi opsionale* for fine-tuning of optional dependencies.

**Shënim:** On some Linux distributions running Weblate fails with libffi error:

```
ffi_prep_closure(): bad user_data (it seems that the version of the libffi_
→library seen at runtime is different from the 'ffi.h' file seen at compile-
→time)
```

This is caused by incompatibility of binary packages distributed via PyPI with the distribution. To address this, you need to rebuild the package on your system:

```
pip install --force-reinstall --no-binary :all: cffi
```

## Configuring Weblate

**Shënim:** The following assumes the virtualenv used by Weblate is activated (by executing `. ~/weblate-env/bin/activate`). If not, specify the full path to the **weblate** command as `~/weblate-env/bin/weblate`.

1. Copy the file `~/weblate-env/lib/python3.9/site-packages/weblate/settings_example.py` to `~/weblate-env/lib/python3.9/site-packages/weblate/settings.py`.
2. Adjust the values in the new `settings.py` file to your liking. You will need to provide at least the database credentials and Django secret key, but you will want more changes for production setup, see [Përshatje formësimi](#).
3. Create the database and its structure for Weblate (the example settings use PostgreSQL, check [Ujdisje baze të dhënash për Weblate](#) for a production-ready setup):

```
weblate migrate
```

4. Create an account for the administrator user and copy its password to the clipboard, and also save it for later use:

```
weblate createadmin
```

5. Collect the static files for your web server (see [Running server](#) and [Serving static files](#)):

```
weblate collectstatic
```

6. Compress the JavaScript and CSS files (optional, see [Compressing client assets](#)):

```
weblate compress
```

7. Start the Celery workers. This is not necessary for development purposes, but strongly recommended otherwise. [Background tasks using Celery](#) has more info:

```
~/weblate-env/lib/python3.9/site-packages/weblate/examples/celery start
```

8. Start the development server ([Running server](#) details a production setup):

```
weblate runserver
```

## After installation

Congratulations, your Weblate server is now running and you can start using it.

- You can now access Weblate on `http://localhost:8000/`.
- Sign in with admin credentials obtained during installation or register with new users.
- You can now run Weblate commands using **weblate** command when Weblate virtualenv is active, see *Management commands*.
- You can stop the test server with `Ctrl+C`.
- Review potential issues with your installation either on `/manage/performance/` URL (see *Ndërfaqe administrimi*) or using **weblate check --deploy**, see *Production setup*.

## Adding translation

1. Open the admin interface (`http://localhost:8000/create/project/`) and create the project you want to translate. See *Project configuration* for more details.

All you need to specify here is the project name and its website.

2. Create a component which is the real object for translation - it points to the VCS repository, and selects which files to translate. See *Component configuration* for more details.

The important fields here are: *Emër përbërësi*, *Depo kodi burim*, and *Maskë kartele* for finding translatable files. Weblate supports a wide range of formats including *GNU gettext*, *Burime vargësh Android*, *Vargje Apple iOS*, *Veti Java*, *Stringsdict format* or *Fluent format*, see *Formate të mbuluar kartelash* for more details.

3. Once the above is completed (it can be lengthy process depending on the size of your VCS repository, and number of messages to translate), you can start translating.

## Installing from sources

1. Please follow the installation instructions for your system first up to installing Weblate:

- *Installing on Debian and Ubuntu*
- *Installing on SUSE and openSUSE*
- *Installing on RedHat, Fedora and CentOS*

2. Grab the latest Weblate sources using Git (or download a tarball and unpack that):

```
git clone https://github.com/WeblateOrg/weblate.git weblate-src
```

Alternatively you can use released archives. You can download them from our website <<https://weblate.org/>>. Those downloads are cryptographically signed, please see *Verifying release signatures*.

3. Install current Weblate code into the virtualenv:

```
./weblate-env/bin/activate
pip install -e weblate-src
```

4. Copy `weblate/settings_example.py` to `weblate/settings.py`.
5. Adjust the values in the new `settings.py` file to your liking. You will need to provide at least the database credentials and Django secret key, but you will want more changes for production setup, see *Përshtatje formësimi*.
6. Create the database used by Weblate, see *Ujdisje baze të dhënash për Weblate*.
7. Build Django tables, static files and initial data (see *Mbushje e bazës së të dhënave* and *Serving static files*):

```
weblate migrate
weblate collectstatic
weblate compress
```

---

**Shënim:** This step should be repeated whenever you update the repository.

---

### Installing on OpenShift

With the OpenShift Weblate template you can get your personal Weblate instance up and running in seconds. All of Weblate's dependencies are already included. PostgreSQL is set up as the default database and persistent volume claims are used.

You can find the template at <<https://github.com/WeblateOrg/openshift/>>.

### Instalim

The following examples assume you have a working OpenShift v3.x environment, with `oc` client tool installed. Please check the OpenShift documentation for instructions.

The `template.yml` is suited for running all components in OpenShift. There is also `template-external-postgresql.yml` which does not start a PostgreSQL server and allows you to configure external PostgreSQL server.

### Web Console

Copy the raw content from [template.yml](#) and import them into your project, then use the `Create` button in the OpenShift web console to create your application. The web console will prompt you for the values for all of the parameters used by the template.

### CLI

To upload the Weblate template to your current project's template library, pass the `template.yml` file with the following command:

```
$ oc create -f https://raw.githubusercontent.com/WeblateOrg/openshift/main/
→template.yml \
-n <PROJECT>
```

The template is now available for selection using the web console or the CLI.

### Parameters

The parameters that you can override are listed in the parameters section of the template. You can list them with the CLI by using the following command and specifying the file to be used:

```
$ oc process --parameters -f https://raw.githubusercontent.com/WeblateOrg/
→openshift/main/template.yml

# If the template is already uploaded
$ oc process --parameters -n <PROJECT> weblate
```

## Provisioning

You can also use the CLI to process templates and use the configuration that is generated to create objects immediately.

```
$ oc process -f https://raw.githubusercontent.com/WeblateOrg/openshift/main/
→template.yml \
  -p APPLICATION_NAME=weblate \
  -p WEBLATE_VERSION=4.3.1-1 \
  -p WEBLATE_SITE_DOMAIN=weblate.app-openshift.example.com \
  -p POSTGRESQL_IMAGE=docker-registry.default.svc:5000/openshift/postgresql:9.6 \
  -p REDIS_IMAGE=docker-registry.default.svc:5000/openshift/redis:3.2 \
  | oc create -f
```

The Weblate instance should be available after successful migration and deployment at the specified WEBLATE\_SITE\_DOMAIN parameter.

After container setup, you can sign in as *admin* user with password provided in WEBLATE\_ADMIN\_PASSWORD, or a random password generated on first start if that was not set.

To reset *admin* password, restart the container with WEBLATE\_ADMIN\_PASSWORD set to new password in the respective Secret.

## Eliminate

```
$ oc delete all -l app=<APPLICATION_NAME>
$ oc delete configmap -l app= <APPLICATION_NAME>
$ oc delete secret -l app=<APPLICATION_NAME>
# ATTENTION! The following command is only optional and will permanently delete
→all of your data.
$ oc delete pvc -l app=<APPLICATION_NAME>

$ oc delete all -l app=weblate \
  && oc delete secret -l app=weblate \
  && oc delete configmap -l app=weblate \
  && oc delete pvc -l app=weblate
```

## Formësim

By processing the template a respective ConfigMap will be created and which can be used to customize the Weblate image. The ConfigMap is directly mounted as environment variables and triggers a new deployment every time it is changed. For further configuration options, see *Ndryshore mjedisi Docker* for full list of environment variables.

## Installing on Kubernetes

---

**Shënim:** This guide is looking for contributors experienced with Kubernetes to cover the setup in more details.

---

With the Kubernetes Helm chart you can get your personal Weblate instance up and running in seconds. All of Weblate's dependencies are already included. PostgreSQL is set up as the default database and persistent volume claims are used.

You can find the chart at <<https://github.com/WeblateOrg/helm/>> and it can be displayed at <<https://artifacthub.io/packages/helm/weblate/weblate>>.

### Instalim

```
helm repo add weblate https://helm.weblate.org
helm install my-release weblate/weblate
```

### Formësim

For further configuration options, see *Ndryshore mjedisi Docker* for full list of environment variables.

Depending on your setup and experience, choose an appropriate installation method for you:

- *Installing using Docker*, recommended for production setups.
- Virtualenv installation, recommended for production setups:
  - *Installing on Debian and Ubuntu*
  - *Installing on SUSE and openSUSE*
  - *Installing on RedHat, Fedora and CentOS*
  - *Installing on macOS*
- *Installing from sources*, recommended for development.
- *Installing on OpenShift*
- *Installing on Kubernetes*

## 2.1.2 Domosdoshmëri software

### Sistem operativ

Weblate is known to work on Linux, FreeBSD and macOS. Other Unix like systems will most likely work too.

Weblate is not supported on Windows. But it may still work and patches are happily accepted.

### Shërbime të tjera

Weblate is using other services for its operation. You will need at least following services running:

- PostgreSQL database server, see *Ujdisje baze të dhënash për Weblate*.
- Redis server for cache and tasks queue, see *Background tasks using Celery*.
- SMTP server for outgoing e-mail, see *Formësim i email-eve që dërgohen*.

### Varësi Python

Weblate is written in [Python](#) and supports Python 3.6 or newer. You can install dependencies using pip or from your distribution packages, full list is available in `requirements.txt`.

Varësitë më të rëndësishme:

#### Django

<https://www.djangoproject.com/>

#### Celery

<https://docs.celeryq.dev/>

#### Translate Toolkit

<https://toolkit.translatehouse.org/>

**translation-finder**

<https://github.com/WeblateOrg/translation-finder>

**Python Social Auth**

<https://python-social-auth.readthedocs.io/>

**Django REST Framework**

<https://www.django-rest-framework.org/>

**Varësi opsionale**

Following modules are necessary for some Weblate features. You can find all of them in `requirements-optional.txt`.

**Mercurial** (optional for *Mercurial* repositories support)

<https://www.mercurial-scm.org/>

**phply** (optional for *Vargje PHP*)

<https://github.com/viraptor/phply>

**tesseract** (optional for OCR in *Visual context for strings*)

<https://github.com/sirfz/tesseract>

**python-akismet** (optional for *Spam protection*)

<https://github.com/Nekmo/python-akismet>

**ruamel.yaml** (optional for *Kartela YAML*)

<https://pypi.org/project/ruamel.yaml/>

**Zeep** (optional for *Microsoft Terminology*)

<https://docs.python-zeep.org/>

**aeidon** (optional for *Kartela titrash*)

<https://pypi.org/project/aeidon/>

**fluent.syntax** (optional for *Fluent format*)

<https://projectfluent.org/>

---

**Ndihmëz:** When installing using pip, you can directly specify desired features when installing:

```
pip install "Weblate[PHP,Fluent]"
```

Or you can install Weblate with all optional features:

```
pip install "Weblate[all]"
```

Or you can install Weblate without any optional features:

```
pip install Weblate
```

---

### Database backend dependencies

Weblate supports PostgreSQL, MySQL and MariaDB, see *Ujdisje baze të dhënash për Weblate* and backends documentation for more details.

### Domosdoshmëri të tjera sistemi

Varësitë vijuese duhet të instalohen te sistemi:

#### Git

<https://git-scm.com/>

#### Pango, Cairo and related header files and GObject introspection data

<https://cairographics.org/>, <https://pango.gnome.org/>, see *Pango dhe Cairo*

#### git-review (optional for Gerrit support)

<https://pypi.org/project/git-review/>

#### git-svn (optional for Subversion support)

<https://git-scm.com/docs/git-svn>

#### tesseract and its data (optional for screenshots OCR)

<https://github.com/tesseract-ocr/tesseract>

#### licensee (optional for detecting license when creating component)

<https://github.com/licensee/licensee>

### Build-time dependencies

To build some of the *Varësi Python* you might need to install their dependencies. This depends on how you install them, so please consult individual packages for documentation. You won't need those if using prebuilt *Wheels* while installing using `pip` or when you use distribution packages.

### Pango dhe Cairo

Ndryshuar në versionin 3.7.

Weblate uses Pango and Cairo for rendering bitmap widgets (see *promotion*) and rendering checks (see *Administrim shkronjash*). To properly install Python bindings for those you need to install system libraries first - you need both Cairo and Pango, which in turn need GLib. All those should be installed with development files and GObject introspection data.

## 2.1.3 Verifying release signatures

Weblate release are cryptographically signed by the releasing developer. Currently this is Michal Čihař. Fingerprint of his PGP key is:

`63CB 1DF1 EF12 CF2A C0EE 5A32 9C27 B313 42B7 511D`

and you can get more identification information from <https://keybase.io/nijel>.

You should verify that the signature matches the archive you have downloaded. This way you can be sure that you are using the same code that was released. You should also verify the date of the signature to make sure that you downloaded the latest version.

Each archive is accompanied with `.asc` files which contain the PGP signature for it. Once you have both of them in the same folder, you can verify the signature:



```
$ gpg --verify Weblate-3.5.tar.xz.asc
gpg: assuming signed data in 'Weblate-3.5.tar.xz'
gpg: Signature made Ne 3. března 2019, 16:43:15 CET
gpg:          using RSA key 87E673AF83F6C3A0C344C8C3F4AA229D4D58C245
gpg: Can't check signature: public key not found
```

As you can see GPG complains that it does not know the public key. At this point you should do one of the following steps:

- Përdorni *wkd* për të shkarkuar kyçin:

```
$ gpg --auto-key-locate wkd --locate-keys michal@cihar.com
pub  rsa4096 2009-06-17 [SC]
    63CB1DF1EF12CF2AC0EE5A329C27B31342B7511D
uid          [ultimate] Michal Čihař <michal@cihar.com>
uid          [ultimate] Michal Čihař <nijel@debian.org>
uid          [ultimate] [jpeg image of size 8848]
uid          [ultimate] Michal Čihař (Braiiins) <michal.cihar@braiiins.cz>
sub  rsa4096 2009-06-17 [E]
sub  rsa4096 2015-09-09 [S]
```

- Download the keyring from [Michal's server](#), then import it with:

```
$ gpg --import wmxth3chu9jfxdxywj1skpmhsj311mzm
```

- Download and import the key from one of the key servers:

```
$ gpg --keyserver hkp://pgp.mit.edu --recv-keys_
↪87E673AF83F6C3A0C344C8C3F4AA229D4D58C245
gpg: key 9C27B31342B7511D: "Michal Čihař <michal@cihar.com>" imported
gpg: Total number processed: 1
gpg:          unchanged: 1
```

This will improve the situation a bit - at this point you can verify that the signature from the given key is correct but you still can not trust the name used in the key:

```
$ gpg --verify Weblate-3.5.tar.xz.asc
gpg: assuming signed data in 'Weblate-3.5.tar.xz'
gpg: Signature made Ne 3. března 2019, 16:43:15 CET
gpg:          using RSA key 87E673AF83F6C3A0C344C8C3F4AA229D4D58C245
gpg: Good signature from "Michal Čihař <michal@cihar.com>" [ultimate]
gpg:          aka "Michal Čihař <nijel@debian.org>" [ultimate]
gpg:          aka "[jpeg image of size 8848]" [ultimate]
gpg:          aka "Michal Čihař (Braiiins) <michal.cihar@braiiins.cz>"_
↪[ultimate]
gpg: WARNING: This key is not certified with a trusted signature!
gpg:          There is no indication that the signature belongs to the owner.
Primary key fingerprint: 63CB 1DF1 EF12 CF2A C0EE  5A32 9C27 B313 42B7 511D
```

The problem here is that anybody could issue the key with this name. You need to ensure that the key is actually owned by the mentioned person. The GNU Privacy Handbook covers this topic in the chapter [Validating other keys on your public keyring](#). The most reliable method is to meet the developer in person and exchange key fingerprints, however you can also rely on the web of trust. This way you can trust the key transitively through signatures of others, who have met the developer in person.

Once the key is trusted, the warning will not occur:

```
$ gpg --verify Weblate-3.5.tar.xz.asc
gpg: assuming signed data in 'Weblate-3.5.tar.xz'
gpg: Signature made Sun Mar  3 16:43:15 2019 CET
gpg:          using RSA key 87E673AF83F6C3A0C344C8C3F4AA229D4D58C245
```

(vazhdon në faqen pasuese)

(vazhduar nga faqja e mëparshme)

```
gpg: Good signature from "Michal Čihař <michal@cihar.com>" [ultimate]
gpg:          aka "Michal Čihař <nijel@debian.org>" [ultimate]
gpg:          aka "[jpeg image of size 8848]" [ultimate]
gpg:          aka "Michal Čihař (Brains) <michal.cihar@brains.cz>" [ultimate]
↪[ultimate]
```

Should the signature be invalid (the archive has been changed), you would get a clear error regardless of the fact that the key is trusted or not:

```
$ gpg --verify Weblate-3.5.tar.xz.asc
gpg: Signature made Sun Mar  3 16:43:15 2019 CET
gpg:          using RSA key 87E673AF83F6C3A0C344C8C3F4AA229D4D58C245
gpg: BAD signature from "Michal Čihař <michal@cihar.com>" [ultimate]
```

### 2.1.4 Leje sistemi kartelash

The Weblate process needs to be able to read and write to the directory where it keeps data - `DATA_DIR`. All files within this directory should be owned and writable by the user running all Weblate processes (typically WSGI and Celery, see *Running server* and *Background tasks using Celery*).

The default configuration places them in the same tree as the Weblate sources, however you might prefer to move these to a better location such as: `/var/lib/weblate`.

Weblate tries to create these directories automatically, but it will fail when it does not have permissions to do so.

You should also take care when running *Management commands*, as they should be ran under the same user as Weblate itself is running, otherwise permissions on some files might be wrong.

In the Docker container, all files in the `/app/data` volume have to be owned by the `weblate` user inside the container (UID 1000).

#### Shihni edhe:

*Serving static files*

### 2.1.5 Ujdisje baze të dhënash për Weblate

It is recommended to run Weblate with a PostgreSQL database server.

#### Shihni edhe:

*Përdorni një mekanizëm të fuqishëm baze të dhënash, Databases, Migrating from other databases to PostgreSQL*

#### PostgreSQL

PostgreSQL is usually the best choice for Django-based sites. It's the reference database used for implementing Django database layer.

---

**Shënim:** Weblate uses trigram extension which has to be installed separately in some cases. Look for `postgresql-contrib` or a similarly named package.

---

#### Shihni edhe:

*PostgreSQL notes*

## Krijim i një baze të dhënash në PostgreSQL

It is usually a good idea to run Weblate in a separate database, and separate user account:

```
# If PostgreSQL was not installed before, set the main password
sudo -u postgres psql postgres -c "\password postgres"

# Create a database user called "weblate"
sudo -u postgres createuser --superuser --pwprompt weblate

# Create the database "weblate" owned by "weblate"
sudo -u postgres createdb -E UTF8 -O weblate weblate
```

**Ndihmëz:** If you don't want to make the Weblate user a superuser in PostgreSQL, you can omit that. In that case you will have to perform some of the migration steps manually as a PostgreSQL superuser in schema Weblate will use:

```
CREATE EXTENSION IF NOT EXISTS pg_trgm WITH SCHEMA weblate;
CREATE EXTENSION IF NOT EXISTS btree_gin WITH SCHEMA weblate;
```

## Formësim i Weblate-it që të përdorë PostgreSQL-in

The settings.py snippet for PostgreSQL:

```
DATABASES = {
    "default": {
        # Database engine
        "ENGINE": "django.db.backends.postgresql",
        # Database name
        "NAME": "weblate",
        # Database user
        "USER": "weblate",
        # Name of role to alter to set parameters in PostgreSQL,
        # use in case role name is different than user used for authentication.
        # "ALTER_ROLE": "weblate",
        # Database password
        "PASSWORD": "password",
        # Set to empty string for localhost
        "HOST": "database.example.com",
        # Set to empty string for default
        "PORT": "",
    }
}
```

The database migration performs **ALTER ROLE** on database role used by Weblate. In most cases the name of the role matches username. In more complex setups the role name is different than username and you will get error about non-existing role during the database migration (`psycopg2.errors.UndefinedObject: role "weblate@hostname" does not exist`). This is known to happen with Azure Database for PostgreSQL, but it's not limited to this environment. Please set **ALTER\_ROLE** to change name of the role Weblate should alter during the database migration.

### MySQL dhe MariaDB

---

**Ndihmëz:** Some Weblate features will perform better with *PostgreSQL*. This includes searching and translation memory, which both utilize full-text features in the database and PostgreSQL implementation is superior.

---

Weblate can be also used with MySQL or MariaDB, please see [MySQL notes](#) and [MariaDB notes](#) for caveats using Django with those. Because of the limitations it is recommended to use *PostgreSQL* for new installations.

Weblate requires MySQL at least 5.7.8 or MariaDB at least 10.2.7.

Following configuration is recommended for Weblate:

- Use the `utf8mb4` charset to allow representation of higher Unicode planes (for example emojis).
- Configure the server with `innodb_large_prefix` to allow longer indices on text fields.
- Set the isolation level to `READ COMMITTED`.
- The SQL mode should be set to `STRICT_TRANS_TABLES`.

MySQL 8.x, MariaDB 10.5.x or newer have reasonable default configuration so that no server tweaking should be necessary and all what is needed can be configured on the client side.

Below is an example `/etc/my.cnf.d/server.cnf` for a server with 8 GB of RAM. These settings should be sufficient for most installs. MySQL and MariaDB have tunables that will increase the performance of your server that are considered not necessary unless you are planning on having large numbers of concurrent users accessing the system. See the various vendors documentation on those details.

It is absolutely critical to reduce issues when installing that the setting `innodb_file_per_table` is set properly and MySQL/MariaDB restarted before you start your Weblate install.

```
[mysqld]
character-set-server = utf8mb4
character-set-client = utf8mb4
collation-server = utf8mb4_unicode_ci

datadir=/var/lib/mysql

log-error=/var/log/mariadb/mariadb.log

innodb_large_prefix=1
innodb_file_format=Barracuda
innodb_file_per_table=1
innodb_buffer_pool_size=2G
sql_mode=STRICT_TRANS_TABLES
```

---

**Ndihmëz:** In case you are getting `#1071 - Specified key was too long; max key length is 767 bytes` error, please update your configuration to include the `innodb` settings above and restart your install.

---

---

**Ndihmëz:** In case you are getting `#2006 - MySQL server has gone away` error, configuring `CONN_MAX_AGE` might help.

---

## Configuring Weblate to use MySQL/MariaDB

The `settings.py` snippet for MySQL and MariaDB:

```
DATABASES = {
    "default": {
        # Database engine
        "ENGINE": "django.db.backends.mysql",
        # Database name
        "NAME": "weblate",
        # Database user
        "USER": "weblate",
        # Database password
        "PASSWORD": "password",
        # Set to empty string for localhost
        "HOST": "127.0.0.1",
        # Set to empty string for default
        "PORT": "3306",
        # In case you wish to use additional
        # connection options
        "OPTIONS": {},
    }
}
```

You should also create the `weblate` user account in MySQL or MariaDB before you begin the install. Use the commands below to achieve that:

```
GRANT ALL ON weblate.* to 'weblate'@'localhost' IDENTIFIED BY 'password';
FLUSH PRIVILEGES;
```

## 2.1.6 Formësim të tjera

### Formësim i email-eve që dërgohen

Weblate sends out e-mails on various occasions - for account activation and on various notifications configured by users. For this it needs access to an SMTP server.

The mail server setup is configured using these settings: `EMAIL_HOST`, `EMAIL_HOST_PASSWORD`, `EMAIL_USE_TLS`, `EMAIL_USE_SSL`, `EMAIL_HOST_USER` and `EMAIL_PORT`. Their names are quite self-explanatory, but you can find more info in the Django documentation.

---

**Ndihmëz:** In case you get error about not supported authentication (for example SMTP AUTH extension not supported by server), it is most likely caused by using insecure connection and server refuses to authenticate this way. Try enabling `EMAIL_USE_TLS` in such case.

---

### Shihni edhe:

*Not receiving e-mails from Weblate, Configuring outgoing e-mail in Docker container*

### Running behind reverse proxy

Several features in Weblate rely on being able to get client IP address. This includes *Rate limiting*, *Spam protection* or *Auditim regjistri*.

In default configuration Weblate parses IP address from `REMOTE_ADDR` which is set by the WSGI handler.

In case you are running a reverse proxy, this field will most likely contain its address. You need to configure Weblate to trust additional HTTP headers and parse the IP address from these. This can not be enabled by default as it would allow IP address spoofing for installations not using a reverse proxy. Enabling `IP_BEHIND_REVERSE_PROXY` might be enough for the most usual setups, but you might need to adjust `IP_PROXY_HEADER` and `IP_PROXY_OFFSET` as well.

Another thing to take care of is the `Host` header. It should match to whatever is configured as `SITE_DOMAIN`. Additional configuration might be needed in your reverse proxy (for example use `ProxyPreserveHost On` for Apache or `proxy_set_header Host $host;` with nginx).

**Shihni edhe:**

*Spam protection*, *Rate limiting*, *Auditim regjistri*, `IP_BEHIND_REVERSE_PROXY`, `IP_PROXY_HEADER`, `IP_PROXY_OFFSET`, `SECURE_PROXY_SSL_HEADER`

### Ndërmjetës HTTP

Weblate does execute VCS commands and those accept proxy configuration from environment. The recommended approach is to define proxy settings in `settings.py`:

```
import os

os.environ["http_proxy"] = "http://proxy.example.com:8080"
os.environ["HTTPS_PROXY"] = "http://proxy.example.com:8080"
```

**Shihni edhe:**

*Proxy Environment Variables*

### 2.1.7 Përshtatje formësimi

**Shihni edhe:**

*Sample configuration*

Copy `weblate/settings_example.py` to `weblate/settings.py` and adjust it to match your setup. You will probably want to adjust the following options: `ADMINS`

List of site administrators to receive notifications when something goes wrong, for example notifications on failed merges, or Django errors.

**Shihni edhe:**

*ADMINS*, *Properly configure admins*

`ALLOWED_HOSTS`

You need to set this to list the hosts your site is supposed to serve. For example:

```
ALLOWED_HOSTS = ["demo.weblate.org"]
```

Ndryshe, mund të përdorni shenjë të gjithëpushtetshme:

```
ALLOWED_HOSTS = ["*"]
```

**Shihni edhe:**

`ALLOWED_HOSTS`, `WEBLATE_ALLOWED_HOSTS`, *Allowed hosts setup*

`SESSION_ENGINE`

Configure how your sessions will be stored. In case you keep the default database backend engine, you should schedule: **`weblate clearsessions`** to remove stale session data from the database.

If you are using Redis as cache (see *Aktivizoni përdorim fshehtine*) it is recommended to use it for sessions as well:

```
SESSION_ENGINE = "django.contrib.sessions.backends.cache"
```

**Shihni edhe:**

*Configuring the session engine*, `SESSION_ENGINE`

`DATABASES`

Connectivity to database server, please check Django's documentation for more details.

**Shihni edhe:**

*Udhëzime baze të dhënash për Weblate*, `DATABASES`, *Databases*

`DEBUG`

Disable this for any production server. With debug mode enabled, Django will show backtraces in case of error to users, when you disable it, errors will be sent per e-mail to ADMINS (see above).

Debug mode also slows down Weblate, as Django stores much more info internally in this case.

**Shihni edhe:**

`DEBUG`, *Disable debug mode*

`DEFAULT_FROM_EMAIL`

E-mail sender address for outgoing e-mail, for example registration e-mails.

**Shihni edhe:**

`DEFAULT_FROM_EMAIL`

`SECRET_KEY`

Key used by Django to sign some info in cookies, see *Django secret key* for more info.

**Shihni edhe:**

`SECRET_KEY`

`SERVER_EMAIL`

E-mail used as sender address for sending e-mails to the administrator, for example notifications on failed merges.

**Shihni edhe:**

`SERVER_EMAIL`

## 2.1.8 Mbushje e bazës së të dhënave

After your configuration is ready, you can run `weblate migrate` to create the database structure. Now you should be able to create translation projects using the admin interface.

In case you want to run an installation non interactively, you can use `weblate migrate --noinput`, and then create an admin user using `createadmin` command.

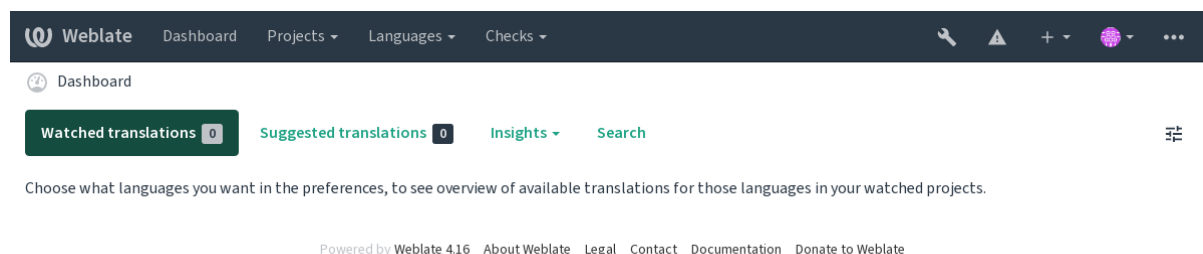
Once you are done, you should also check the *Performance report* in the admin interface, which will give you hints of potential non optimal configuration on your site.

**Shihni edhe:**

*Formësim, List of privileges and built-in roles*

## 2.1.9 Production setup

For a production setup you should carry out adjustments described in the following sections. The most critical settings will trigger a warning, which is indicated by an exclamation mark in the top bar if signed in as a superuser:



It is also recommended to inspect checks triggered by Django (though you might not need to fix all of them):

```
weblate check --deploy
```

You can also review the very same checklist from the *Ndërfaqe administrimi*.

**Shihni edhe:**

[Deployment checklist](#)

## Disable debug mode

Disable Django's debug mode (*DEBUG*) by:

```
DEBUG = False
```

With debug mode on, Django stores all executed queries and shows users backtraces of errors, which is not desired in a production setup.

**Shihni edhe:**

*Përshatje formësimi*



## Properly configure admins

Set the correct admin addresses to the `ADMINS` setting to defining who will receive e-mails in case something goes wrong on the server, for example:

```
ADMINS = (("Your Name", "your_email@example.com"),)
```

### Shihni edhe:

*Përshtatje formësimi*

## Set correct site domain

Adjust site name and domain in the admin interface, otherwise links in RSS or registration e-mails will not work. This is configured using `SITE_DOMAIN` which should contain site domain name.

Ndryshuar në versionin 4.2: Prior to the 4.2 release the Django sites framework was used instead, please see [The “sites” framework](#).

### Shihni edhe:

*Allowed hosts setup, Formësoni si duhet HTTPS-në `SITE_DOMAIN`, `WEBLATE_SITE_DOMAIN`, `ENABLE_HTTPS`*

## Formësoni si duhet HTTPS-në

It is strongly recommended to run Weblate using the encrypted HTTPS protocol. After enabling it, you should set `ENABLE_HTTPS` in the settings:

```
ENABLE_HTTPS = True
```

---

**Ndihmëz:** You might want to set up HSTS as well, see [SSL/HTTPS](#) for more details.

---

### Shihni edhe:

*`ENABLE_HTTPS`, [Allowed hosts setup](#), [Set correct site domain](#)*

## Set properly `SECURE_HSTS_SECONDS`

If your site is served over SSL, you have to consider setting a value for `SECURE_HSTS_SECONDS` in the `settings.py` to enable HTTP Strict Transport Security. By default it's set to 0 as shown below.

```
SECURE_HSTS_SECONDS = 0
```

If set to a non-zero integer value, the `django.middleware.security.SecurityMiddleware` sets the HTTP Strict Transport Security header on all responses that do not already have it.

**Sinjalizim:** Setting this incorrectly can irreversibly (for some time) break your site. Read the [HTTP Strict Transport Security](#) documentation first.

### Përdorni një mekanizëm të fuqishëm baze të dhënash

- Please use PostgreSQL for a production environment, see *Ujdisje baze të dhënash për Weblate* for more info.
- Use adjacent location for running the database server, otherwise the networking performance or reliability might ruin your Weblate experience.
- Check the database server performance or tweak its configuration, for example using [PGTune](#).

#### Shihni edhe:

*Ujdisje baze të dhënash për Weblate, Migrating from other databases to PostgreSQL, Përshtatje formësimi, Databases*

### Aktivizoni përdorim fshehtine

If possible, use Redis from Django by adjusting the CACHES configuration variable, for example:

```
CACHES = {
    "default": {
        "BACKEND": "django_redis.cache.RedisCache",
        "LOCATION": "redis://127.0.0.1:6379/0",
        # If redis is running on same host as Weblate, you might
        # want to use unix sockets instead:
        # 'LOCATION': 'unix:///var/run/redis/redis.sock?db=0',
        "OPTIONS": {
            "CLIENT_CLASS": "django_redis.client.DefaultClient",
            "PARSER_CLASS": "redis.connection.HiredisParser",
        },
    },
}
```

---

**Ndihmëz:** In case you change Redis settings for the cache, you might need to adjust them for Celery as well, see *Background tasks using Celery*.

---

#### Shihni edhe:

*Avatar caching*, Django's cache framework

### Avatar caching

In addition to caching of Django, Weblate performs caching of avatars. It is recommended to use a separate, file-backed cache for this purpose:

```
CACHES = {
    "default": {
        # Default caching backend setup, see above
        "BACKEND": "django_redis.cache.RedisCache",
        "LOCATION": "unix:///var/run/redis/redis.sock?db=0",
        "OPTIONS": {
            "CLIENT_CLASS": "django_redis.client.DefaultClient",
            "PARSER_CLASS": "redis.connection.HiredisParser",
        },
    },
    "avatar": {
        "BACKEND": "django.core.cache.backends.filebased.FileBasedCache",
        "LOCATION": os.path.join(DATA_DIR, "avatar-cache"),
        "TIMEOUT": 604800,
        "OPTIONS": {
            "MAX_ENTRIES": 1000,
        },
    },
}
```

(vazhdon në faqen pasuese)

(vazhduar nga faqja e mëparshme)

```

    },
  },
}

```

**Shihni edhe:**

`ENABLE_AVATARS`, `AVATAR_URL_PREFIX`, *Avatars*, *Aktivizoni përdorim fshehtine*, Django's cache framework

**Formësoni dërgimi email-esh**

Weblate needs to send out e-mails on several occasions, and these e-mails should have a correct sender address, please configure `SERVER_EMAIL` and `DEFAULT_FROM_EMAIL` to match your environment, for example:

```

SERVER_EMAIL = "admin@example.org"
DEFAULT_FROM_EMAIL = "weblate@example.org"

```

**Shënim:** To disable sending e-mails by Weblate set `EMAIL_BACKEND` to `django.core.mail.backends.dummy.EmailBackend`.

This will disable *all* e-mail delivery including registration or password reset e-mails.

**Shihni edhe:**

*Përshtatje formësimi*, *Formësim i email-eve që dërgohen*, `EMAIL_BACKEND`, `DEFAULT_FROM_EMAIL`, `SERVER_EMAIL`

**Allowed hosts setup**

Django requires `ALLOWED_HOSTS` to hold a list of domain names your site is allowed to serve, leaving it empty will block any requests.

In case this is not configured to match your HTTP server, you will get errors like Invalid HTTP\_HOST header: '1.1.1.1'. You may need to add '1.1.1.1' to `ALLOWED_HOSTS`.

**Ndihmëz:** On Docker container, this is available as `WEBLATE_ALLOWED_HOSTS`.

**Shihni edhe:**

`ALLOWED_HOSTS`, `WEBLATE_ALLOWED_HOSTS`, *Set correct site domain*

**Django secret key**

The `SECRET_KEY` setting is used by Django to sign cookies, and you should really generate your own value rather than using the one from the example setup.

You can generate a new key using `weblate-generate-secret-key` shipped with Weblate.

**Shihni edhe:**

`SECRET_KEY`

### Xhirim aktesh mirëmbajtjeje

For optimal performance, it is good idea to run some maintenance tasks in the background. This is now automatically done by *Background tasks using Celery* and covers following tasks:

- Configuration health check (hourly).
- Committing pending changes (hourly), see *Lazy commits* and *commit\_pending*.
- Updating component alerts (daily).
- Update remote branches (nightly), see *AUTO\_UPDATE*.
- Translation memory backup to JSON (daily), see *dump\_memory*.
- Fulltext and database maintenance tasks (daily and weekly tasks), see *cleanuptrans*.

Ndryshuar në versionin 3.2: Since version 3.2, the default way of executing these tasks is using Celery and Weblate already comes with proper configuration, see *Background tasks using Celery*.

### Vendore dhe kodim sistemi

The system locales should be configured to UTF-8 capable ones. On most Linux distributions this is the default setting. In case it is not the case on your system, please change locales to UTF-8 variant.

For example by editing `/etc/default/locale` and setting there `LANG="C.UTF-8"`.

In some cases the individual services have separate configuration for locales. This varies between distribution and web servers, so check documentation of your web server packages for that.

Apache on Ubuntu uses `/etc/apache2/envvars`:

```
export LANG='en_US.UTF-8'
export LC_ALL='en_US.UTF-8'
```

Apache on CentOS uses `/etc/sysconfig/httpd` (or `/opt/rh/httpd24/root/etc/sysconfig/httpd`):

```
LANG='en_US.UTF-8'
```

### Using custom certificate authority

Weblate does verify SSL certificates during HTTP requests. In case you are using custom certificate authority which is not trusted in default bundles, you will have to add its certificate as trusted.

The preferred approach is to do this at system level, please check your distro documentation for more details (for example on debian this can be done by placing the CA certificate into `/usr/local/share/ca-certificates/` and running **update-ca-certificates**).

Once this is done, system tools will trust the certificate and this includes Git.

For Python code, you will need to configure requests to use system CA bundle instead of the one shipped with it. This can be achieved by placing following snippet to `settings.py` (the path is Debian specific):

```
import os

os.environ["REQUESTS_CA_BUNDLE"] = "/etc/ssl/certs/ca-certificates.crt"
```

## Compressing client assets

Weblate comes with a bunch of JavaScript and CSS files. For performance reasons it is good to compress them before sending to a client. In default configuration this is done on the fly at cost of little overhead. On big installations, it is recommended to enable offline compression mode. This needs to be done in the configuration and the compression has to be triggered on every Weblate upgrade.

The configuration switch is simple by enabling `django.conf.settings.COMPRESS_OFFLINE` and configuring `django.conf.settings.COMPRESS_OFFLINE_CONTEXT` (the latter is already included in the example configuration):

```
COMPRESS_OFFLINE = True
```

On each deploy you need to compress the files to match current version:

```
weblate compress
```

---

**Ndihmëz:** The official Docker image has this feature already enabled.

---

### Shihni edhe:

Common Deployment Scenarios, *Serving static files*

## 2.1.10 Running server

---

**Ndihmëz:** In case you are not experienced with services described below, you might want to try *Installing using Docker*.

---

You will need several services to run Weblate, the recommended setup consists of:

- Database server (see *Ujdisje baze të dhënash për Weblate*)
- Cache server (see *Aktivizoni përdorim fshehtine*)
- Frontend web server for static files and SSL termination (see *Serving static files*)
- WSGI server for dynamic content (see *Sample configuration for NGINX and uWSGI*)
- Celery for executing background tasks (see *Background tasks using Celery*)

---

**Shënim:** There are some dependencies between the services, for example cache and database should be running when starting up Celery or uwsgi processes.

---

In most cases, you will run all services on single (virtual) server, but in case your installation is heavy loaded, you can split up the services. The only limitation on this is that Celery and Wsgi servers need access to `DATA_DIR`.

---

**Shënim:** The WSGI process has to be executed under the same user the Celery process, otherwise files in the `DATA_DIR` will be stored with mixed ownership, leading to runtime issues.

See also *Leje sistemi kartelash* and *Background tasks using Celery*.

---

### Running web server

Running Weblate is not different from running any other Django based program. Django is usually executed as uWSGI or fcgi (see examples for different web servers below).

For testing purposes, you can use the built-in web server in Django:

```
weblate runserver
```

**Sinjalizim:** DO NOT USE THIS SERVER IN A PRODUCTION SETTING. It has not gone through security audits or performance tests. See also Django documentation on [runserver](#).

---

**Ndihmëz:** The Django built-in server serves static files only with *DEBUG* enabled as it is intended for development only. For production use, please see wsgi setups in *Sample configuration for NGINX and uWSGI*, *Sample configuration for Apache*, *Sample configuration for Apache and Gunicorn*, and *Serving static files*.

---

### Serving static files

Ndryshuar në versionin 2.4: Prior to version 2.4, Weblate didn't properly use the Django static files framework and the setup was more complex.

Django needs to collect its static files in a single directory. To do so, execute `weblate collectstatic --noinput`. This will copy the static files into a directory specified by the `STATIC_ROOT` setting (this defaults to a `static` directory inside `DATA_DIR`).

It is recommended to serve static files directly from your web server, you should use that for the following paths:

**/static/**

Serves static files for Weblate and the admin interface (from defined by `STATIC_ROOT`).

**/media/**

Used for user media uploads (e.g. screenshots).

**/favicon.ico**

Should be rewritten to rewrite a rule to serve `/static/favicon.ico`.

**Shihni edhe:**

*Sample configuration for NGINX and uWSGI*, *Sample configuration for Apache*, *Sample configuration for Apache and Gunicorn*, *Compressing client assets*, *How to deploy Django*, *How to deploy static files*

### Content security policy

The default Weblate configuration enables `weblate.middleware.SecurityMiddleware` middleware which sets security related HTTP headers like `Content-Security-Policy` or `X-XSS-Protection`. These are by default set up to work with Weblate and its configuration, but this might need customization for your environment.

**Shihni edhe:**

*CSP\_SCRIPT\_SRC*, *CSP\_IMG\_SRC*, *CSP\_CONNECT\_SRC*, *CSP\_STYLE\_SRC*, *CSP\_FONT\_SRC*

## Sample configuration for NGINX and uWSGI

To run production webserver, use the wsgi wrapper installed with Weblate (in virtual env case it is installed as `~/weblate-env/lib/python3.9/site-packages/weblate/wsgi.py`). Don't forget to set the Python search path to your virtualenv as well (for example using `virtualenv = /home/user/weblate-env` in uWSGI).

The following configuration runs Weblate as uWSGI under the NGINX webserver.

Configuration for NGINX (also available as `weblate/examples/weblate.nginx.conf`):

```
#
# nginx configuration for Weblate
#
# You will want to change:
#
# - server_name
# - change /home/weblate/weblate-env to location where Weblate virtualenv is placed
# - change /home/weblate/data to match your DATA_DIR
# - change python3.9 to match your Python version
# - change weblate user to match your Weblate user
#
server {
    listen 80;
    server_name weblate;
    # Not used
    root /var/www/html;

    location ~ ^/favicon.ico$ {
        # DATA_DIR/static/favicon.ico
        alias /home/weblate/data/static/favicon.ico;
        expires 30d;
    }

    location /static/ {
        # DATA_DIR/static/
        alias /home/weblate/data/static/;
        expires 30d;
    }

    location /media/ {
        # DATA_DIR/media/
        alias /home/weblate/data/media/;
        expires 30d;
    }

    location / {
        include uwsgi_params;
        # Needed for long running operations in admin interface
        uwsgi_read_timeout 3600;
        # Adjust based to uwsgi configuration:
        uwsgi_pass unix:///run/uwsgi/app/weblate/socket;
        # uwsgi_pass 127.0.0.1:8080;
    }
}
```

Configuration for uWSGI (also available as `weblate/examples/weblate.uwsgi.ini`):

```
#
# uWSGI configuration for Weblate
#
# You will want to change:
#
```

(vazhdon në faqen pasuese)

(vazhduar nga faqja e mëparshme)

```
# - change /home/weblate/weblate-env to location where Weblate virtualenv is placed
# - change /home/weblate/data to match your DATA_DIR
# - change python3.9 to match your Python version
# - change weblate user to match your Weblate user
#
[uwsgi]
plugins      = python3
master       = true
protocol     = uwsgi
socket       = 127.0.0.1:8080
wsgi-file    = /home/weblate/weblate-env/lib/python3.9/site-packages/weblate/wsgi.
↳py

# Add path to Weblate checkout if you did not install
# Weblate by pip
# python-path = /path/to/weblate

# In case you're using virtualenv uncomment this:
virtualenv = /home/weblate/weblate-env

# Needed for OAuth/OpenID
buffer-size  = 8192

# Reload when consuming too much of memory
reload-on-rss = 250

# Increase number of workers for heavily loaded sites
workers      = 8

# Enable threads for Sentry error submission
enable-threads = true

# Child processes do not need file descriptors
close-on-exec = true

# Avoid default 0000 umask
umask = 0022

# Run as weblate user
uid = weblate
gid = weblate

# Enable harakiri mode (kill requests after some time)
# harakiri = 3600
# harakiri-verbose = true

# Enable uWSGI stats server
# stats = :1717
# stats-http = true

# Do not log some errors caused by client disconnects
ignore-sigpipe = true
ignore-write-errors = true
disable-write-exception = true
```

### Shihni edhe:

How to use Django with uWSGI



## Sample configuration for Apache

It is recommended to use prefork MPM when using WSGI with Weblate.

The following configuration runs Weblate as WSGI, you need to have enabled `mod_wsgi` (available as `weblate/examples/apache.conf`):

```
#
# VirtualHost for Weblate
#
# You will want to change:
#
# - ServerAdmin and ServerName
# - change /home/weblate/weblate-env to location where Weblate virtualenv is placed
# - change /home/weblate/data to match your DATA_DIR
# - change python3.9 to match your Python version
# - change weblate user to match your Weblate user
#
<VirtualHost *:80>
    ServerAdmin admin@weblate.example.org
    ServerName weblate.example.org

    # DATA_DIR/static/favicon.ico
    Alias /favicon.ico /home/weblate/data/static/favicon.ico

    # DATA_DIR/static/
    Alias /static/ /home/weblate/data/static/
    <Directory /home/weblate/data/static/>
        Require all granted
    </Directory>

    # DATA_DIR/media/
    Alias /media/ /home/weblate/data/media/
    <Directory /home/weblate/data/media/>
        Require all granted
    </Directory>

    # Path to your Weblate virtualenv
    WSGIDaemonProcess weblate python-home=/home/weblate/weblate-env user=weblate_
↪request-timeout=600
    WSGIProcessGroup weblate
    WSGIApplicationGroup %{GLOBAL}

    WSGIScriptAlias / /home/weblate/weblate-env/lib/python3.9/site-packages/
↪weblate/wsgi.py process-group=weblate
    WSGIPassAuthorization On

    <Directory /home/weblate/weblate-env/lib/python3.9/site-packages/weblate/>
        <Files wsgi.py>
            Require all granted
        </Files>
    </Directory>
</VirtualHost>
```

**Shënim:** Weblate requires Python 3, so please make sure you are running Python 3 variant of the `modwsgi`. Usually it is available as a separate package, for example `libapache2-mod-wsgi-py3`.

### Shihni edhe:

*Vendore dhe kodim sistemi*, How to use Django with Apache and `mod_wsgi`

### Sample configuration for Apache and Gunicorn

The following configuration runs Weblate in Gunicorn and Apache 2.4 (available as `weblate/examples/apache.gunicorn.conf`):

```
#
# VirtualHost for Weblate using gunicorn on localhost:8000
#
# You will want to change:
#
# - ServerAdmin and ServerName
# - change /home/weblate/weblate-env to location where Weblate virtualenv is placed
# - change /home/weblate/data to match your DATA_DIR
# - change python3.9 to match your Python version
# - change weblate user to match your Weblate user
#
<VirtualHost *:443>
    ServerAdmin admin@weblate.example.org
    ServerName weblate.example.org

    # DATA_DIR/static/favicon.ico
    Alias /favicon.ico /home/weblate/data/static/favicon.ico

    # DATA_DIR/static/
    Alias /static/ /home/weblate/data/static/
    <Directory /home/weblate/data/static/>
        Require all granted
    </Directory>

    # DATA_DIR/media/
    Alias /media/ /home/weblate/data/media/
    <Directory /home/weblate/data/media/>
        Require all granted
    </Directory>

    SSLEngine on
    SSLCertificateFile /etc/apache2/ssl/https_cert.cert
    SSLCertificateKeyFile /etc/apache2/ssl/https_key.pem
    SSLProxyEngine On

    ProxyPass /favicon.ico !
    ProxyPass /static/ !
    ProxyPass /media/ !

    ProxyPass / http://localhost:8000/
    ProxyPassReverse / http://localhost:8000/
    ProxyPreserveHost On
</VirtualHost>
```

**Shihni edhe:**

How to use Django with Gunicorn

## Running Weblate under path

Të reja në versionin 1.3.

It is recommended to use prefork MPM when using WSGI with Weblate.

A sample Apache configuration to serve Weblate under `/weblate`. Again using `mod_wsgi` (also available as `weblate/examples/apache-path.conf`):

```
#
# VirtualHost for Weblate, running under /weblate path
#
# You will want to change:
#
# - ServerAdmin and ServerName
# - change /home/weblate/weblate-env to location where Weblate virtualenv is placed
# - change /home/weblate/data to match your DATA_DIR
# - change python3.9 to match your Python version
# - change weblate user to match your Weblate user
#
<VirtualHost *:80>
    ServerAdmin admin@weblate.example.org
    ServerName weblate.example.org

    # DATA_DIR/static/favicon.ico
    Alias /weblate/favicon.ico /home/weblate/data/static/favicon.ico

    # DATA_DIR/static/
    Alias /weblate/static/ /home/weblate/data/static/
    <Directory /home/weblate/data/static/>
        Require all granted
    </Directory>

    # DATA_DIR/media/
    Alias /weblate/media/ /home/weblate/data/media/
    <Directory /home/weblate/data/media/>
        Require all granted
    </Directory>

    # Path to your Weblate virtualenv
    WSGIDaemonProcess weblate python-home=/home/weblate/weblate-env user=weblate_
↪request-timeout=600
    WSGIProcessGroup weblate
    WSGIApplicationGroup %{GLOBAL}

    WSGIScriptAlias /weblate /home/weblate/weblate-env/lib/python3.9/site-packages/
↪weblate/wsgi.py process-group=weblate
    WSGIPassAuthorization On

    <Directory /home/weblate/weblate-env/lib/python3.9/site-packages/weblate/>
        <Files wsgi.py>
            Require all granted
        </Files>
    </Directory>
</VirtualHost>
```

Additionally, you will have to adjust `weblate/settings.py`:

```
URL_PREFIX = "/weblate"
```

## 2.1.11 Background tasks using Celery

Të reja në versionin 3.2.

Weblate uses Celery to execute regular and background tasks. You are supposed to run a Celery service that will execute these. For example, it is responsible for handling following operations (this list is not complete):

- Receiving webhooks from external services (see *Hook-e njoftimesh*).
- Running regular maintenance tasks such as backups, cleanups, daily add-ons, or updates (see *Kopjeruajtje dhe zhvendosje e Weblate*, *BACKGROUND\_TASKS*, *Shtesa*).
- Running *Përkthim i automatizuar*.
- Sending digest notifications.
- Offloading expensive operations from the wsgi process.
- Committing pending changes (see *Lazy commits*).

A typical setup using Redis as a backend looks like this:

```
CELERY_TASK_ALWAYS_EAGER = False
CELERY_BROKER_URL = "redis://localhost:6379"
CELERY_RESULT_BACKEND = CELERY_BROKER_URL
```

### Shihni edhe:

[Redis broker configuration in Celery](#)

You should also start the Celery worker to process the tasks and start scheduled tasks, this can be done directly on the command-line (which is mostly useful when debugging or developing):

```
./weblate/examples/celery start
./weblate/examples/celery stop
```

---

**Shënim:** The Celery process has to be executed under the same user as the WSGI process, otherwise files in the *DATA\_DIR* will be stored with mixed ownership, leading to runtime issues.

See also *Leje sistemi kartelash* and *Running server*.

---

## Executing Celery tasks in the wsgi using eager mode

---

**Shënim:** This will have severe performance impact on the web interface, and will break features depending on regular trigger (for example committing pending changes, digest notifications, or backups).

---

For development, you might want to use eager configuration, which does process all tasks in place:

```
CELERY_TASK_ALWAYS_EAGER = True
CELERY_BROKER_URL = "memory://"
CELERY_TASK_EAGER_PROPAGATES = True
```

## Running Celery as system service

Most likely you will want to run Celery as a daemon and that is covered by [Daemonization](#). For the most common Linux setup using systemd, you can use the example files shipped in the `examples` folder listed below.

Systemd unit to be placed as `/etc/systemd/system/celery-weblate.service`:

```
[Unit]
Description=Celery Service (Weblate)
After=network.target

[Service]
Type=forking
User=weblate
Group=weblate
EnvironmentFile=/etc/default/celery-weblate
WorkingDirectory=/home/weblate
RuntimeDirectory=celery
RuntimeDirectoryPreserve=restart
LogsDirectory=celery
ExecStart=/bin/sh -c '${CELERY_BIN} multi start ${CELERYD_NODES} \
  -A ${CELERY_APP} --pidfile=${CELERYD_PID_FILE} \
  --logfile=${CELERYD_LOG_FILE} --loglevel=${CELERYD_LOG_LEVEL} ${CELERYD_OPTS}'
ExecStop=/bin/sh -c '${CELERY_BIN} multi stopwait ${CELERYD_NODES} \
  --pidfile=${CELERYD_PID_FILE}'
ExecReload=/bin/sh -c '${CELERY_BIN} multi restart ${CELERYD_NODES} \
  -A ${CELERY_APP} --pidfile=${CELERYD_PID_FILE} \
  --logfile=${CELERYD_LOG_FILE} --loglevel=${CELERYD_LOG_LEVEL} ${CELERYD_OPTS}'

[Install]
WantedBy=multi-user.target
```

Environment configuration to be placed as `/etc/default/celery-weblate`:

```
# Name of nodes to start
CELERYD_NODES="celery notify memory backup translate"

# Absolute or relative path to the 'celery' command:
CELERY_BIN="/home/weblate/weblate-env/bin/celery"

# App instance to use
# comment out this line if you don't use an app
CELERY_APP="weblate.utils"

# Extra command-line arguments to the worker,
# increase concurrency if you get weblate.E019
CELERYD_OPTS="--beat:celery --queues:celery=celery --prefetch-multiplier:celery=4 \
  --queues:notify=notify --prefetch-multiplier:notify=10 \
  --queues:memory=memory --prefetch-multiplier:memory=10 \
  --queues:translate=translate --prefetch-multiplier:translate=4 \
  --concurrency:backup=1 --queues:backup=backup --prefetch-multiplier:backup=2"

# Logging configuration
# - %n will be replaced with the first part of the nodename.
# - %I will be replaced with the current child process index
#   and is important when using the prefork pool to avoid race conditions.
CELERYD_PID_FILE="/run/celery/weblate-%n.pid"
CELERYD_LOG_FILE="/var/log/celery/weblate-%n%I.log"
CELERYD_LOG_LEVEL="INFO"
```

Additional configuration to rotate Celery logs using **logrotate** to be placed as `/etc/logrotate.d/celery`:

```
/var/log/celery/*.log {
    weekly
    missingok
    rotate 12
    compress
    notifempty
}
```

### Periodic tasks using Celery beat

Weblate comes with built-in setup for scheduled tasks. You can however define additional tasks in `settings.py`, for example see [Lazy commits](#).

The tasks are supposed to be executed by Celery beats daemon. In case it is not working properly, it might not be running or its database was corrupted. Check the Celery startup logs in such case to figure out root cause.

### Monitoring Celery status

You can find current length of the Celery task queues in the [Ndërfaqe administrimi](#) or you can use `celery_queues` on the command-line. In case the queue will get too long, you will also get configuration error in the admin interface.

**Sinjalizim:** The Celery errors are by default only logged into Celery log and are not visible to user. In case you want to have overview on such failures, it is recommended to configure [Collecting error reports](#).

#### Shihni edhe:

[Monitoring Weblate](#), [How can I check whether my Weblate is set up properly?](#), [Configuration and defaults](#), [Workers Guide](#), [Daemonization](#), [Monitoring and Management Guide](#), [celery\\_queues](#)

## 2.1.12 Monitoring Weblate

Weblate provides the `/healthz/` URL to be used in simple health checks, for example using Kubernetes. The Docker container has built-in health check using this URL.

For monitoring metrics of Weblate you can use `GET /api/metrics/` API endpoint.

#### Shihni edhe:

[How can I check whether my Weblate is set up properly?](#), [Monitoring Celery status](#), [Weblate plugin for Munin](#)

## 2.1.13 Collecting error reports

Weblate, as any other software, can fail. In order to collect useful failure states we recommend to use third party services to collect such information. This is especially useful in case of failing Celery tasks, which would otherwise only report error to the logs and you won't get notified on them. Weblate has support for the following services:

## Sentry

Weblate has built-in support for [Sentry](#). To use it, it's enough to set `SENTRY_DSN` in the `settings.py`:

```
SENTRY_DSN = "https://id@your.sentry.example.com/"
```

## Rollbar

Weblate has built-in support for [Rollbar](#). To use it, it's enough to follow instructions for [Rollbar notifier for Python](#).

In short, you need to adjust `settings.py`:

```
# Add rollbar as last middleware:
MIDDLEWARE = [
    # ... other middleware classes ...
    "rollbar.contrib.django.middleware.RollbarNotifierMiddleware",
]

# Configure client access
ROLLBAR = {
    "access_token": "POST_SERVER_ITEM_ACCESS_TOKEN",
    "client_token": "POST_CLIENT_ITEM_ACCESS_TOKEN",
    "environment": "development" if DEBUG else "production",
    "branch": "main",
    "root": "/absolute/path/to/code/root",
}
```

Everything else is integrated automatically, you will now collect both server and client side errors.

### 2.1.14 Migrating Weblate to another server

Migrating Weblate to another server should be pretty easy, however it stores data in few locations which you should migrate carefully. The best approach is to stop Weblate for the migration.

#### Migrim baze të dhënash

Depending on your database backend, you might have several options to migrate the database. The most straightforward approach is to use database native tools, as they are usually the most effective (e.g. **mysqldump** or **pg\_dump**). Alternatively you can use replication in case your database supports it.

#### Shihni edhe:

Migrating between databases described in [Migrating from other databases to PostgreSQL](#).

#### Migrating VCS repositories

The VCS repositories stored under `DATA_DIR` need to be migrated as well. You can simply copy them or use **rsync** to do the migration more effectively.

## Shënime të Tjera

Don't forget to move other services Weblate might have been using like Redis, Cron jobs or custom authentication backends.

## 2.2 Sendësrtime Weblate

Weblate can be easily installed in your cloud. Please find detailed guide for your platform:

- *Installing using Docker*
- *Installing on OpenShift*
- *Installing on Kubernetes*

### 2.2.1 Third-party deployments for Weblate

---

**Shënim:** Following deployments are not developed or supported by Weblate team. Parts of the setup might vary from what is described in this documentation.

---

#### Bitnami Weblate stack

Bitnami provides a Weblate stack for many platforms at <<https://bitnami.com/stack/weblate>>.

#### Shihni edhe:

Weblate packaged by Bitnami

#### Weblate Cloudron Package

Cloudron is a platform for self-hosting web applications. Weblate installed with Cloudron will be automatically kept up-to-date. The package is maintained by the Cloudron team at their [Weblate package repo](#).



#### Weblate në YunoHost

The self-hosting project [YunoHost](#) provides a package for Weblate. Once you have your YunoHost installation, you may install Weblate as any other application. It will provide you with a fully working stack with backup and restoration, but you may still have to edit your settings file for specific usages.

You may use your administration interface, or this button (it will bring you to your server):



It also is possible to use the command-line interface:

```
yunohost app install https://github.com/YunoHost-Apps/weblate_ynh
```



## 2.3 Upgrading Weblate

### 2.3.1 Docker image upgrades

The official Docker image (see *Installing using Docker*) has all Weblate upgrade steps integrated. There are typically no manual steps needed besides pulling latest version.

**Shihni edhe:**

*Upgrading the Docker container*

### 2.3.2 Generic upgrade instructions

Before upgrading, please check the current *Domosdoshmëri software* as they might have changed. Once all requirements are installed or updated, please adjust your `settings.py` to match changes in the configuration (consult `settings_example.py` for correct values).

Always check *Version specific instructions* before upgrade. In case you are skipping some versions, please follow instructions for all versions you are skipping in the upgrade. Sometimes it's better to upgrade to some intermediate version to ensure a smooth migration. Upgrading across multiple releases should work, but is not as well tested as single version upgrades.

---

**Shënim:** It is recommended to perform a full database backup prior to upgrade so that you can roll back the database in case upgrade fails, see *Kopjeruajtje dhe zhvendosje e Weblate*.

---

1. Stop wsgi and Celery processes. The upgrade can perform incompatible changes in the database, so it is always safer to avoid old processes running while upgrading.
2. Upgrade Weblate code.

For pip installs it can be achieved by:

```
pip install -U "Weblate[all]==version"
```

Or, if you just want to get the latest released version:

```
pip install -U "Weblate[all]"
```

If you don't want to install all of the optional dependencies do:

```
pip install -U Weblate
```

With Git checkout you need to fetch new source code and update your installation:

```
cd weblate-src
git pull
# Update Weblate inside your virtualenv
. ~/weblate-env/bin/pip install -e .
# Install dependencies directly when not using virtualenv
pip install --upgrade -r requirements.txt
# Install optional dependencies directly when not using virtualenv
pip install --upgrade -r requirements-optional.txt
```

3. New Weblate release might have new *Varësi opsionale*, please check if they cover features you want.
4. Upgrade configuration file, refer to `settings_example.py` or *Version specific instructions* for needed steps.
5. Upgrade database structure:

```
weblate migrate --noinput
```

6. Collect updated static files (see *Running server* and *Serving static files*):

```
weblate collectstatic --noinput --clear
```

7. Compress JavaScript and CSS files (optional, see *Compressing client assets*):

```
weblate compress
```

8. If you are running version from Git, you should also regenerate locale files every time you are upgrading. You can do this by invoking:

```
weblate compilemessages
```

9. Verify that your setup is sane (see also *Production setup*):

```
weblate check --deploy
```

10. Restart Celery worker (see *Background tasks using Celery*).

## 2.3.3 Version specific instructions

### Upgrade from 2.x

If you are upgrading from 2.x release, always first upgrade to 3.0.1 and then continue upgrading in the 3.x series. Upgrades skipping this step are not supported and will break.

#### Shihni edhe:

[Upgrade from 2.20 to 3.0 in Weblate 3.0 documentation](#)

### Upgrade from 3.x

If you are upgrading from 3.x release, always first upgrade to 4.0.4 or 4.1.1 and then continue upgrading in the 4.x series. Upgrades skipping this step are not supported and will break.

#### Shihni edhe:

[Upgrade from 3.11 to 4.0 in Weblate 4.0 documentation](#)

### Upgrade from 4.0 to 4.1

Please follow *Generic upgrade instructions* in order to perform update.

Notable configuration or dependencies changes:

- There are several changes in `settings_example.py`, most notable middleware changes, please adjust your settings accordingly.
- There are new file formats, you might want to include them in case you modified the `WEBLATE_FORMATS`.
- There are new quality checks, you might want to include them in case you modified the `CHECK_LIST`.
- There is change in `DEFAULT_THROTTLE_CLASSES` setting to allow reporting of rate limiting in the API.
- There are some new and updated requirements.
- There is a change in `INSTALLED_APPS`.

- The `MT_DEEPL_API_VERSION` setting has been removed in Version 4.7. The *DeepL* machine translation now uses the new `MT_DEEPL_API_URL` instead. You might need to adjust `MT_DEEPL_API_URL` to match your subscription.

**Shihni edhe:**

*Generic upgrade instructions*

## Upgrade from 4.1 to 4.2

Please follow *Generic upgrade instructions* in order to perform update.

Notable configuration or dependencies changes:

- Upgrade from 3.x releases is not longer supported, please upgrade to 4.0 or 4.1 first.
- There are some new and updated requirements.
- There are several changes in `settings_example.py`, most notable new middleware and changed application ordering.
- The keys for JSON based formats no longer include leading dot. The strings are adjusted during the database migration, but external components might need adjustment in case you rely on keys in exports or API.
- The Celery configuration was changed to no longer use `memory` queue. Please adjust your startup scripts and `CELERY_TASK_ROUTES` setting.
- The Weblate domain is now configured in the settings, see *SITE\_DOMAIN* (or *WEBLATE\_SITE\_DOMAIN*). You will have to configure it before running Weblate.
- The username and email fields on user database now should be case insensitive unique. It was mistakenly not enforced with PostgreSQL.

**Shihni edhe:**

*Generic upgrade instructions*

## Upgrade from 4.2 to 4.3

Please follow *Generic upgrade instructions* in order to perform update.

Notable configuration or dependencies changes:

- There are some changes in quality checks, you might want to include them in case you modified the *CHECK\_LIST*.
- The source language attribute was moved from project to a component what is exposed in the API. You will need to update *Klient Weblate* in case you are using it.
- The database migration to 4.3 might take long depending on number of strings you are translating (expect around one hour of migration time per 100,000 source strings).
- There is a change in *INSTALLED\_APPS*.
- There is a new setting *SESSION\_COOKIE\_AGE\_AUTHENTICATED* which complements *SESSION\_COOKIE\_AGE*.
- In case you were using **hub** or **lab** to integrate with GitHub or GitLab, you will need to reconfigure this, see *GITHUB\_CREDENTIALS* and *GITLAB\_CREDENTIALS*.

Ndryshuar në versionin 4.3.1:

- The Celery configuration was changed to add `memory` queue. Please adjust your startup scripts and `CELERY_TASK_ROUTES` setting.

Ndryshuar në versionin 4.3.2:

- The `post_update` method of add-ons now takes extra `skip_push` parameter.

### Shihni edhe:

*Generic upgrade instructions*

### Upgrade from 4.3 to 4.4

Please follow *Generic upgrade instructions* in order to perform update.

Notable configuration or dependencies changes:

- There is a change in `INSTALLED_APPS`, `weblate.configuration` has to be added there.
- Django 3.1 is now required.
- In case you are using MySQL or MariaDB, the minimal required versions have increased, see *MySQL dhe MariaDB*.

Ndryshuar në versionin 4.4.1:

- *Monolingual gettext* now uses both `msgid` and `msgctxt` when present. This will change identification of translation strings in such files breaking links to Weblate extended data such as screenshots or review states. Please make sure you commit pending changes in such files prior upgrading and it is recommended to force loading of affected component using *loadpo*.
- Increased minimal required version of `translate-toolkit` to address several file format issues.

### Shihni edhe:

*Generic upgrade instructions*

### Upgrade from 4.4 to 4.5

Please follow *Generic upgrade instructions* in order to perform update.

Notable configuration or dependencies changes:

- The migration might take considerable time if you had big glossaries.
- Glossaries are now stored as regular components.
- The glossary API is removed, use regular translation API to access glossaries.
- There is a change in `INSTALLED_APPS` - `weblate.metrics` should be added.

Ndryshuar në versionin 4.5.1:

- There is a new dependency on the *pyahocorasick* module.

### Shihni edhe:

*Generic upgrade instructions*

### Upgrade from 4.5 to 4.6

Please follow *Generic upgrade instructions* in order to perform update.

Notable configuration or dependencies changes:

- There are new file formats, you might want to include them in case you modified the `WEBLATE_FORMATS`.
- API for creating components now automatically uses *URL të brendshme Weblate*, see `POST /api/projects/(string:project)/components/`.
- There is a change in dependencies and `PASSWORD_HASHERS` to prefer Argon2 for passwords hashing.

### Shihni edhe:

*Generic upgrade instructions*

### Upgrade from 4.6 to 4.7

Please follow *Generic upgrade instructions* in order to perform update.

Notable configuration or dependencies changes:

- There are several changes in `settings_example.py`, most notable middleware changes (`MIDDLEWARE`), please adjust your settings accordingly.
- The *DeepL* machine translation now has a generic `MT_DEEPL_API_URL` setting to adapt to different subscription models more flexibly. The `MT_DEEPL_API_VERSION` setting is no longer used.
- Django 3.2 is now required.

**Shihni edhe:**

*Generic upgrade instructions*

### Upgrade from 4.7 to 4.8

Please follow *Generic upgrade instructions* in order to perform update.

There are no additional upgrade steps needed in this release.

**Shihni edhe:**

*Generic upgrade instructions*

### Upgrade from 4.8 to 4.9

Please follow *Generic upgrade instructions* in order to perform update.

- There is a change in storing metrics, the upgrade can take long time on larger sites.

**Shihni edhe:**

*Generic upgrade instructions*

### Upgrade from 4.9 to 4.10

Please follow *Generic upgrade instructions* in order to perform update.

- There is a change in per-project groups, the upgrade can take long time on sites with thousands of projects.
- Django 4.0 has made some incompatible changes, see [Backwards incompatible changes in 4.0](#). Weblate still supports Django 3.2 for now, in case any of these are problematic. Most notable changes which might affect Weblate:
  - Dropped support for PostgreSQL 9.6, Django 4.0 supports PostgreSQL 10 and higher.
  - Format of `CSRF_TRUSTED_ORIGINS` was changed.
- The Docker container now uses Django 4.0, see above for changes.

**Shihni edhe:**

*Generic upgrade instructions*

### Upgrade from 4.10 to 4.11

Please follow *Generic upgrade instructions* in order to perform update.

- Weblate now requires Python 3.7 or newer.
- The implementation of *Managing per-project access control* has changed, removing the project prefix from the group names. This affects API users.
- Weblate now uses `charset-normalizer` instead of `chardet` module for character set detection.
- **Changed in 4.11.1:** There is a change in `REST_FRAMEWORK` setting (removal of one of the backends in `DEFAULT_AUTHENTICATION_CLASSES`).

**Shihni edhe:**

*Generic upgrade instructions*

### Upgrade from 4.11 to 4.12

Please follow *Generic upgrade instructions* in order to perform update.

- There are no special steps required.

**Shihni edhe:**

*Generic upgrade instructions*

### Upgrade from 4.12 to 4.13

Please follow *Generic upgrade instructions* in order to perform update.

- The *Language definitions* are now automatically updated on upgrade, use `UPDATE_LANGUAGES` to disable that.
- Handling of context and location has been changed for *Kartela Windows RC*, *Kartela HTML*, *Format IDML*, and *Kartela tekst* file formats. In most cases the context is now shown as location.
- The machine translation services are now configured using the user interface, settings from the configuration file will be imported during the database migration.

**Shihni edhe:**

*Generic upgrade instructions*

### Upgrade from 4.13 to 4.14

Please follow *Generic upgrade instructions* in order to perform update.

- The Java formatting checks now match GNU gettext flags. The flags set in Weblate will be automatically migrated, but third-party scripts will need to use `java-printf-format` instead of `java-format` and `java-format` instead of `java-messageformat`.
- The *jellyfish* dependency has been replaced by *rapidfuzz*.
- **Changed in 4.14.2:** Deprecated insecure configuration of VCS service API keys via `_TOKEN/_USERNAME` configuration instead of `_CREDENTIALS` list. In Docker, please add matching `_HOST` directive. For example see `WEBLATE_GITHUB_HOST` and `GITHUB_CREDENTIALS`.

**Shihni edhe:**

*Generic upgrade instructions*

## Upgrade from 4.14 to 4.15

Please follow *Generic upgrade instructions* in order to perform update.

- Weblate now requires `btree_gin` extension in PostgreSQL. The migration process will install it if it has sufficient privileges. See *Krijim i një baze të dhënash në PostgreSQL* for manual setup.
- The Docker image no longer enables debug mode by default. In case you want it, enable it in the environment using `WEBLATE_DEBUG`.
- The database migration may take hours on larger instances due to recreating some of the indexes.
- **Changed in 4.15.1:** The default value for `DEFAULT_PAGINATION_CLASS` in rest framework settings was changed.

**Shihni edhe:**

*Generic upgrade instructions*

## Upgrade from 4.15 to 4.16

Please follow *Generic upgrade instructions* in order to perform update.

- Celery beat is now storing the tasks schedule in the database, `CELERY_BEAT_SCHEDULER` and `INSTALLED_APPS` need to be changed for that.
- The deprecated VCS setting for credentials is no longer supported, see *Upgrade from 4.13 to 4.14*.
- Upgrade of *django-crispy-forms* requires changes in `INSTALLED_APPS`.
- Integration of *django-cors-headers* requires changes in `INSTALLED_APPS` and `MIDDLEWARE`.

**Shihni edhe:**

*Generic upgrade instructions*

## 2.3.4 Upgrading from Python 2 to Python 3

Weblate no longer supports Python older than 3.6. In case you are still running on older version, please perform migration to Python 3 first on existing version and upgrade later. See *Upgrading from Python 2 to Python 3 in the Weblate 3.11.1 documentation*.

## 2.3.5 Migrating from other databases to PostgreSQL

If you are running Weblate on other database than PostgreSQL, you should consider migrating to PostgreSQL as Weblate performs best with it. The following steps will guide you in migrating your data between the databases. Please remember to stop both web and Celery servers prior to the migration, otherwise you might end up with inconsistent data.

### Krijim i një baze të dhënash në PostgreSQL

It is usually a good idea to run Weblate in a separate database, and separate user account:

```
# If PostgreSQL was not installed before, set the main password
sudo -u postgres psql postgres -c "\password postgres"

# Create a database user called "weblate"
sudo -u postgres createuser -D -P weblate

# Create the database "weblate" owned by "weblate"
sudo -u postgres createdb -E UTF8 -O weblate weblate
```

## Migrating using Django JSON dumps

The simplest approach for migration is to utilize Django JSON dumps. This works well for smaller installations. On bigger sites you might want to use pgloader instead, see [Migrating to PostgreSQL using pgloader](#).

1. Add PostgreSQL as additional database connection to the `settings.py`:

```
DATABASES = {
    "default": {
        # Database engine
        "ENGINE": "django.db.backends.mysql",
        # Database name
        "NAME": "weblate",
        # Database user
        "USER": "weblate",
        # Database password
        "PASSWORD": "password",
        # Set to empty string for localhost
        "HOST": "database.example.com",
        # Set to empty string for default
        "PORT": "",
        # Additional database options
        "OPTIONS": {
            # In case of using an older MySQL server, which has MyISAM as a
            # default storage
            # 'init_command': 'SET storage_engine=INNODB',
            # Uncomment for MySQL older than 5.7:
            # 'init_command': "SET sql_mode='STRICT_TRANS_TABLES'",
            # If your server supports it, see the Unicode issues above
            "charset": "utf8mb4",
            # Change connection timeout in case you get MySQL gone away error:
            "connect_timeout": 28800,
        },
    },
    "postgresql": {
        # Database engine
        "ENGINE": "django.db.backends.postgresql",
        # Database name
        "NAME": "weblate",
        # Database user
        "USER": "weblate",
        # Database password
        "PASSWORD": "password",
        # Set to empty string for localhost
        "HOST": "database.example.com",
        # Set to empty string for default
        "PORT": "",
    },
}
```

2. Run migrations and drop any data inserted into the tables:

```
weblate migrate --database=postgresql
weblate sqlflush --database=postgresql | weblate dbshell --database=postgresql
```

3. Dump legacy database and import to PostgreSQL

```
weblate dumpdata --all --output weblate.json
weblate loaddata weblate.json --database=postgresql
```

4. Adjust `DATABASES` to use just PostgreSQL database as default, remove legacy connection.

Weblate should be now ready to run from the PostgreSQL database.



## Migrating to PostgreSQL using pgloader

The [pgloader](#) is a generic migration tool to migrate data to PostgreSQL. You can use it to migrate Weblate database.

1. Adjust your `settings.py` to use PostgreSQL as a database.
2. Migrate the schema in the PostgreSQL database:

```
weblate migrate
weblate sqlflush | weblate dbshell
```

3. Run the `pgloader` to transfer the data. The following script can be used to migrate the database, but you might want to learn more about [pgloader](#) to understand what it does and tweak it to match your setup:

```
LOAD DATABASE
FROM      mysql://weblate:password@localhost/weblate
INTO      postgresql://weblate:password@localhost/weblate

WITH include no drop, truncate, create no tables, create no indexes, no_
↪foreign keys, disable triggers, reset sequences, data only

ALTER SCHEMA 'weblate' RENAME TO 'public'
;
```

### 2.3.6 Migrating from Pootle

As Weblate was originally written as replacement from Pootle, it is supported to migrate user accounts from Pootle. You can dump the users from Pootle and import them using [importusers](#).

## 2.4 Kopjeruajtje dhe zhvendosje e Weblate

### 2.4.1 Project level backups

Të reja në versionin 4.14.

**Sinjalizim:** Restoring backups is only supported when using PostgreSQL or MariaDB 10.5+ as a database.

The project backups all translation content from Weblate (project, components, translations, string comments, suggestions or checks). It is suitable for transferring a project to another Weblate instance.

You can perform a project backup in *Manage* ↓ *Backups*. The backup can be restored when creating a project (see *Adding translation projects and components*).

The backups currently do not include access control information and history.

The comments and suggestions are backed up with an username of user who did create them. Upon import it is assigned to a matching user. If there is no user with such username, it is assigned to anonymous user.

The generated backups are kept on the server as configured by `PROJECT_BACKUP_KEEP_DAYS` and `PROJECT_BACKUP_KEEP_COUNT` (it defaults to keep at most 3 backups for 30 days).

## 2.4.2 Kopjeruajtje e automatizuar duke përdorur BorgBackup


Të reja në versionin 3.9.

Weblate has built-in support for creating service backups using [BorgBackup](#). Borg creates space-effective encrypted backups which can be safely stored in the cloud. The backups can be controlled in the management interface from the *Backups* tab.

Ndryshuar në versionin 4.4.1: Both PostgreSQL and MySQL/MariaDB databases are included in the automated backups.

The backups using Borg are incremental and Weblate is configured to keep following backups:

- Daily backups for 14 days back
- Weekly backups for 8 weeks back
- Monthly backups for 6 months back

 Weblate
 Dashboard Projects Languages Checks

Manage / Backups

Backup process triggered

Weblate status
 **Backups**
 Translation memory
 Performance report
 SSH keys
 Alerts
 Repositories
 Users
 Teams

Appearance
 Tools
 Automatic suggestions
 Billing

Backup service: /tmp/tmp8o1nk\_tnweblate

Backup service credentials March 1, 2023

Backup repository /tmp/tmp8o1nk\_tnweblate
   
 Passphrase 2zwuVXXKVI5dr\$pyvuga fL6FwBdzr6CYBTUXwT\$z^OmHO&gc^
   
 The passphrase is used to encrypt the backups and is necessary to restore them.
   
 SSH key
   
 Download private key
   
 The private key is needed to access the remote backup repository.

Deleted the oldest backups March 1, 2023

Backup performed March 1, 2023

Repository initialization March 1, 2023

Turn off
 Perform backup
 Delete

Activate support package

The support packages include priority e-mail support, or cloud backups of your Weblate installation.

Activation token
   

  
 Please enter the activation token obtained when making the subscription.

Activate
 Purchase support package

Add backup service

Backup repository URL
   

  
 Use /path/to/repo for local backups or user@host:/path/to/repo or ssh://user@host:port/path/to/backups for remote SSH backups.

Add

Powered by Weblate 4.16
 About Weblate
 Legal
 Contact
 Documentation
 Donate to Weblate

### Kyç fshehtëzimesh Borg

**BorgBackup** creates encrypted backups and you wouldn't be able to restore them without the passphrase. The passphrase is generated when adding a new backup service and you should copy it and keep it in a secure place.

If you are using *Weblate provisioned backup storage*, please backup your private SSH key too, as it's used to access your backups.

**Shihni edhe:**

`borg init`

### Customizing backup

- The database backup can be configured via `DATABASE_BACKUP`.
- The backup creation can be customized using `BORG_EXTRA_ARGS`.

## 2.4.3 Weblate provisioned backup storage

The easiest way of backing up your Weblate instance is purchasing the backup service at [weblate.org](https://weblate.org). This is how you get it running:

1. Purchase the *Backup service* on <https://weblate.org/support/#backup>.
2. Enter the obtained key in the management interface, see *Integrating support*.
3. Weblate connects to the cloud service and obtains access info for the backups.
4. Turn on the new backup configuration from the *Backups* tab.
5. Backup your Borg credentials to be able to restore the backups, see *Kyç fshehtëzimesh Borg*.

---

**Ndihmëz:** The manual step of turning everything on is there for your safety. Without your consent no data is sent to the backup repository obtained through the registration process.

---

## 2.4.4 Using custom backup storage

You can also use your own storage for the backups. SSH can be used to store backups in the remote destination, the target server needs to have **BorgBackup** installed.

**Shihni edhe:**

*General* in the Borg documentation

### Sistem kartelash vendor

It is recommended to specify the absolute path for the local backup, for example `/path/to/backup`. The directory has to be writable by the user running Weblate (see *Leje sistemi kartelash*). If it doesn't exist, Weblate attempts to create it but needs the appropriate permissions to do so.

---

**Ndihmëz:** When running Weblate in Docker, please ensure the backup location is exposed as a volume from the Weblate container. Otherwise the backups will be discarded by Docker upon restarting the container it is in.

One option is to place backups into an existing volume, for example `/app/data/borgbackup`. This is an existing volume in the container.

You can also add a new container for the backups in the Docker Compose file for example by using `/borgbackup`:

```
services:
  weblate:
    volumes:
      - /home/weblate/data:/app/data
      - /home/weblate/borgbackup:/borgbackup
```

The directory where backups will be stored have to be owned by UID 1000, otherwise Weblate won't be able to write the backups there.

## Kopjeruajtje të largëta

For creating remote backups, you will have to install [BorgBackup](#) onto another server that's accessible for your Weblate deployment via SSH using the Weblate SSH key:

1. Prepare a server where your backups will be stored.
2. Install the SSH server on it (you will get it by default with most Linux distributions).
3. Install [BorgBackup](#) on that server; most Linux distributions have packages available (see [Installation](#)).
4. Choose an existing user or create a new user that will be used for backing up.
5. Add Weblate SSH key to the user so that Weblate can SSH to the server without a password (see [Kyç SSH Weblate-i](#)).
6. Configure the backup location in Weblate as `user@host:/path/to/backups` or `ssh://user@host:port/path/to/backups`.

---

**Ndihmëz:** [Weblate provisioned backup storage](#) provides you automated remote backups without any effort.

---

### Shihni edhe:

[Kyç SSH Weblate-i](#), [General](#)

## 2.4.5 Rikthim prej BorgBackup

1. Restore access to your backup repository and prepare your backup passphrase.
2. List all the backups on the server using `borg list REPOSITORY`.
3. Restore the desired backup to the current directory using `borg extract REPOSITORY::ARCHIVE`.
4. Restore the database from the SQL dump placed in the backup directory in the Weblate data dir (see [Dumped data for backups](#)).
5. Copy the Weblate configuration (`backups/settings.py`, see [Dumped data for backups](#)) to the correct location, see [Përshtatje formësimi](#).

When using Docker container, the settings file is already included in the container and you should restore the original environment variables. The `environment.yml` file might help you with this (see [Dumped data for backups](#)).

6. Copy the whole restored data dir to the location configured by `DATA_DIR`.

When using Docker container place the data into the data volume, see [Docker container volumes](#).

Please make sure the files have correct ownership and permissions, see [Leje sistemi kartelash](#).

The Borg session might look like this:

```
$ borg list /tmp/xxx
Enter passphrase for key /tmp/xxx:
2019-09-26T14:56:08 Thu, 2019-09-26 14:56:08
→ [de0e0f13643635d5090e9896bdaceb92a023050749ad3f3350e788f1a65576a5]
$ borg extract /tmp/xxx::2019-09-26T14:56:08
Enter passphrase for key /tmp/xxx:
```

**Shihni edhe:**

`borg list`, `borg extract`

### 2.4.6 Kopjeruajtje dorazi

Depending on what you want to save, back up the type of data Weblate stores in each respective place.

---

**Ndihmëz:** If you are doing the manual backups, you might want to silence Weblate's warning about a lack of backups by adding `weblate.I028` to `SILENCED_SYSTEM_CHECKS` in `settings.py` or `WEBLATE_SILENCED_SYSTEM_CHECKS` for Docker.

```
SILENCED_SYSTEM_CHECKS.append("weblate.I028")
```

---

#### Bazë të dhënash

The actual storage location depends on your database setup.

---

**Ndihmëz:** The database is the most important storage. Set up regular backups of your database. Without the database, all the translations are gone.

---

#### Native database backup

The recommended approach is to save a dump of the database using database-native tools such as `pg_dump` or `mysqldump`. It usually performs better than Django backup, and it restores complete tables with all their data.

You can restore this backup in a newer Weblate release, it will perform all the necessary migrations when running in `migrate`. Please consult *Upgrading Weblate* on more detailed info on how to upgrade between versions.

#### Django database backup

Alternatively, you can back up your database using Django's `dumpdata` command. That way the backup is database agnostic and can be used in case you want to change the database backend.

Prior to restoring the database you need to be running exactly the same Weblate version the backup was made on. This is necessary as the database structure does change between releases and you would end up corrupting the data in some way. After installing the same version, run all database migrations using `migrate`.

Afterwards some entries will already be created in the database and you will have them in the database backup as well. The recommended approach is to delete such entries manually using the management shell (see *Invoking management commands*):

```
weblate shell
>>> from weblate.auth.models import User
>>> User.objects.get(username='anonymous').delete()
```

## Kartela

If you have enough backup space, simply back up the whole `DATA_DIR`. This is a safe bet even if it includes some files you don't want. The following sections describe what you should back up and what you can skip in detail.

### Dumped data for backups

Ndryshuar në versionin 4.7: The environment dump was added as `environment.yml` to help in restoring in the Docker environments.

Stored in `DATA_DIR/backups`.

Weblate dumps various data here, and you can include these files for more complete backups. The files are updated daily (requires a running Celery beats server, see [Background tasks using Celery](#)). Currently, this includes:

- Weblate settings as `settings.py` (there is also expanded version in `settings-expanded.py`).
- PostgreSQL database backup as `database.sql`.
- Environment dump as `environment.yml`.

The database backups are saved as plain text by default, but they can also be compressed or entirely skipped using `DATABASE_BACKUP`.

To restore the database backup load it using database tools, for example:

```
psql --file=database.sql weblate
```

### Depo nën kontroll versionesh

Stored in `DATA_DIR/vcs`.

The version control repositories contain a copy of your upstream repositories with Weblate changes. If you have [Push on commit](#) enabled for all your translation components, all Weblate changes are included upstream. No need to back up the repositories on the Weblate side as they can be cloned again from the upstream location(s) with no data loss.

### Kyçe SSH dhe GPG

Stored in `DATA_DIR/ssh` and `DATA_DIR/home`.

If you are using SSH or GPG keys generated by Weblate, you should back up these locations. Otherwise you will lose the private keys and you will have to regenerate new ones.

### Kartela të ngarkuara nga përdoruesi

Stored in `DATA_DIR/media`.

You should back up all user uploaded files (e.g. [Visual context for strings](#)).

## Akte Celery

The Celery task queue might contain some info, but is usually not needed for a backup. At most you will lose updates not yet been processed to translation memory. It is recommended to perform the fulltext or repository update upon restoration anyhow, so there is no problem in losing these.

### Shihni edhe:

*Background tasks using Celery*

## Rresht urdhrash për kopjeruajtje dorazi

Using a cron job, you can set up a Bash command to be executed on a daily basis, for example:

```
$ XZ_OPT="-9" tar -Jcf ~/backup/weblate-backup-$(date -u +%Y-%m-%d_%H%M%S).xz \
↪backups vcs ssh home media fonts secret
```

The string between the quotes after *XZ\_OPT* allows you to choose your xz options, for instance the amount of memory used for compression; see <https://linux.die.net/man/1/xz>

You can adjust the list of folders and files to your needs. To avoid saving the translation memory (in backups folder), you can use:

```
$ XZ_OPT="-9" tar -Jcf ~/backup/weblate-backup-$(date -u +%Y-%m-%d_%H%M%S).xz \
↪backups/database.sql backups/settings.py vcs ssh home media fonts secret
```

## 2.4.7 Rikthim kopjeruajtje të bërë dorazi

1. Restore all data you have backed up.
2. Update all repositories using *updategit*.

```
weblate updategit --all
```

## 2.4.8 Zhvendosje e një instalimi Weblate

Relocate your installation to a different system by following the backing up and restoration instructions above.

### Shihni edhe:

*Upgrading from Python 2 to Python 3, Migrating from other databases to PostgreSQL*

## 2.5 Mirëfilltësim

### 2.5.1 Regjistrim përdoruesi

The default setup for Weblate is to use python-social-auth, a form on the website to handle registration of new users. After confirming their e-mail a new user can contribute or authenticate by using one of the third party services.

You can also turn off registration of new users using *REGISTRATION\_OPEN*.

The authentication attempts are subject to *Rate limiting*.



## 2.5.2 Authentication backends

The built-in solution of Django is used for authentication, including various social options to do so. Using it means you can import the user database of other Django-based projects (see *Migrating from Pootle*).

Django can additionally be set up to authenticate against other means too.

**Shihni edhe:**

*Rregullime për mirëfilltësim* describes how to configure authentication in the official Docker image.

## 2.5.3 Mirëfilltësim me rrjete shoqërore

Thanks to [Welcome to Python Social Auth's documentation!](#), Weblate support authentication using many third party services such as GitLab, Ubuntu, Fedora, etc.

Please check their documentation for generic configuration instructions in [Django Framework](#).

**Shënim:** By default, Weblate relies on third-party authentication services to provide a validated e-mail address. If some of the services you want to use don't support this, please enforce e-mail validation on the Weblate side by configuring `FORCE_EMAIL_VALIDATION` for them. For example:

```
SOCIAL_AUTH_OPENSUSE_FORCE_EMAIL_VALIDATION = True
```

**Shihni edhe:**

[Pipeline](#)

Enabling individual backends is quite easy, it's just a matter of adding an entry to the `AUTHENTICATION_BACKENDS` setting and possibly adding keys needed for a given authentication method. Please note that some backends do not provide user e-mail by default, you have to request it explicitly, otherwise Weblate will not be able to properly credit contributions users make.

**Ndihmëz:** Most of the authentication backends require HTTPS. Once HTTPS is enabled in your web server please configure Weblate to report it properly using `ENABLE_HTTPS`, or by `WEBLATE_ENABLE_HTTPS` in the Docker container.

**Shihni edhe:**

[Python Social Auth backend](#)

## Mirëfilltësim OpenID

For OpenID-based services it's usually just a matter of enabling them. The following section enables OpenID authentication for OpenSUSE, Fedora and Ubuntu:

```
# Authentication configuration
AUTHENTICATION_BACKENDS = (
    "social_core.backends.email.EmailAuth",
    "social_core.backends.suse.OpenSUSEOpenId",
    "social_core.backends.ubuntu.UbuntuOpenId",
    "social_core.backends.fedora.FedoraOpenId",
    "weblate.accounts.auth.WeblateUserBackend",
)
```

**Shihni edhe:**

[OpenID](#)

### Mirëfilltësim GitHub

You need to register an OAuth application on GitHub and then tell Weblate all its secrets:

```
# Authentication configuration
AUTHENTICATION_BACKENDS = (
    "social_core.backends.github.GithubOAuth2",
    "social_core.backends.email.EmailAuth",
    "weblate.accounts.auth.WeblateUserBackend",
)

# Social auth backends setup
SOCIAL_AUTH_GITHUB_KEY = "GitHub Client ID"
SOCIAL_AUTH_GITHUB_SECRET = "GitHub Client Secret"
SOCIAL_AUTH_GITHUB_SCOPE = ["user:email"]
```

The GitHub should be configured to have callback URL as `https://example.com/accounts/complete/github/`.

There are similar authentication backends for GitHub for Organizations and GitHub for Teams. Their settings are named `SOCIAL_AUTH_GITHUB_ORG_*` and `SOCIAL_AUTH_GITHUB_TEAM_*`, and they require additional setting of the scope - `SOCIAL_AUTH_GITHUB_ORG_NAME` or `SOCIAL_AUTH_GITHUB_TEAM_ID`. Their callback URLs are `https://example.com/accounts/complete/github-org/` and `https://example.com/accounts/complete/github-teams/`.

---

**Shënim:** Weblate provided callback URL during the authentication includes configured domain. In case you get errors about URL mismatch, you might want to fix this, see [Set correct site domain](#).

---

**Shihni edhe:**

GitHub

### Mirëfilltësim Bitbucket

You need to register an application on Bitbucket and then tell Weblate all its secrets:

```
# Authentication configuration
AUTHENTICATION_BACKENDS = (
    "social_core.backends.bitbucket.BitbucketOAuth2",
    "social_core.backends.email.EmailAuth",
    "weblate.accounts.auth.WeblateUserBackend",
)

# Social auth backends setup
SOCIAL_AUTH_BITBUCKET_OAUTH2_KEY = "Bitbucket Client ID"
SOCIAL_AUTH_BITBUCKET_OAUTH2_SECRET = "Bitbucket Client Secret"
SOCIAL_AUTH_BITBUCKET_OAUTH2_VERIFIED_EMAILS_ONLY = True
```

---

**Shënim:** Weblate provided callback URL during the authentication includes configured domain. In case you get errors about URL mismatch, you might want to fix this, see [Set correct site domain](#).

---

**Shihni edhe:**

Bitbucket

## Google OAuth 2

To use Google OAuth 2, you need to register an application on <<https://console.developers.google.com/>> and enable the Google+ API.

The redirect URL is `https://WEBLATE_SERVER/accounts/complete/google-oauth2/`

```
# Authentication configuration
AUTHENTICATION_BACKENDS = (
    "social_core.backends.google.GoogleOAuth2",
    "social_core.backends.email.EmailAuth",
    "weblate.accounts.auth.WeblateUserBackend",
)

# Social auth backends setup
SOCIAL_AUTH_GOOGLE_OAUTH2_KEY = "Client ID"
SOCIAL_AUTH_GOOGLE_OAUTH2_SECRET = "Client secret"
```

**Shënim:** Weblate provided callback URL during the authentication includes configured domain. In case you get errors about URL mismatch, you might want to fix this, see *Set correct site domain*.

### Shihni edhe:

Google

## Facebook OAuth 2

As per usual with OAuth 2 services, you need to register your application with Facebook. Once this is done, you can set up Weblate to use it:

The redirect URL is `https://WEBLATE_SERVER/accounts/complete/facebook/`

```
# Authentication configuration
AUTHENTICATION_BACKENDS = (
    "social_core.backends.facebook.FacebookOAuth2",
    "social_core.backends.email.EmailAuth",
    "weblate.accounts.auth.WeblateUserBackend",
)

# Social auth backends setup
SOCIAL_AUTH_FACEBOOK_KEY = "key"
SOCIAL_AUTH_FACEBOOK_SECRET = "secret"
SOCIAL_AUTH_FACEBOOK_SCOPE = ["email", "public_profile"]
```

**Shënim:** Weblate provided callback URL during the authentication includes configured domain. In case you get errors about URL mismatch, you might want to fix this, see *Set correct site domain*.

### Shihni edhe:

Facebook

### GitLab OAuth 2

For using GitLab OAuth 2, you need to register an application on <<https://gitlab.com/profile/applications>>.

The redirect URL is `https://WEBLATE_SERVER/accounts/complete/gitlab/` and ensure you mark the `read_user` scope.

```
# Authentication configuration
AUTHENTICATION_BACKENDS = (
    "social_core.backends.gitlab.GitLabOAuth2",
    "social_core.backends.email.EmailAuth",
    "weblate.accounts.auth.WeblateUserBackend",
)

# Social auth backends setup
SOCIAL_AUTH_GITLAB_KEY = "Application ID"
SOCIAL_AUTH_GITLAB_SECRET = "Secret"
SOCIAL_AUTH_GITLAB_SCOPE = ["read_user"]

# If you are using your own GitLab
# SOCIAL_AUTH_GITLAB_API_URL = 'https://gitlab.example.com/'
```

---

**Shënim:** Weblate provided callback URL during the authentication includes configured domain. In case you get errors about URL mismatch, you might want to fix this, see *Set correct site domain*.

---

#### Shihni edhe:

GitLab

### Microsoft Azure Active Directory

Weblate can be configured to use common or specific tenants for authentication.

The redirect URL is `https://WEBLATE_SERVER/accounts/complete/azuread-oauth2/` for common and `https://WEBLATE_SERVER/accounts/complete/azuread-tenant-oauth2/` for tenant-specific authentication.

```
# Azure AD common

# Authentication configuration
AUTHENTICATION_BACKENDS = (
    "social_core.backends.azuread.AzureADOAuth2",
    "social_core.backends.email.EmailAuth",
    "weblate.accounts.auth.WeblateUserBackend",
)

# OAuth2 keys
SOCIAL_AUTH_AZUREAD_OAUTH2_KEY = ""
SOCIAL_AUTH_AZUREAD_OAUTH2_SECRET = ""
```

```
# Azure AD Tenant

# Authentication configuration
AUTHENTICATION_BACKENDS = (
    "social_core.backends.azuread_tenant.AzureADTenantOAuth2",
    "social_core.backends.email.EmailAuth",
    "weblate.accounts.auth.WeblateUserBackend",
)
```

(vazhdon në faqen pasuese)

(vazhduar nga faqja e mëparshme)

```
# OAuth2 keys
SOCIAL_AUTH_AZUREAD_TENANT_OAUTH2_KEY = ""
SOCIAL_AUTH_AZUREAD_TENANT_OAUTH2_SECRET = ""
# Tenant ID
SOCIAL_AUTH_AZUREAD_TENANT_OAUTH2_TENANT_ID = ""
```

**Shënim:** Weblate provided callback URL during the authentication includes configured domain. In case you get errors about URL mismatch, you might want to fix this, see [Set correct site domain](#).

### Shihni edhe:

Microsoft Azure Active Directory

### Slack

For using Slack OAuth 2, you need to register an application on <https://api.slack.com/apps>.

The redirect URL is `https://WEBLATE_SERVER/accounts/complete/slack/`.

```
# Authentication configuration
AUTHENTICATION_BACKENDS = (
    "social_core.backends.slack.SlackOAuth2",
    "social_core.backends.email.EmailAuth",
    "weblate.accounts.auth.WeblateUserBackend",
)

# Social auth backends setup
SOCIAL_AUTH_SLACK_KEY = ""
SOCIAL_AUTH_SLACK_SECRET = ""
```

**Shënim:** Weblate provided callback URL during the authentication includes configured domain. In case you get errors about URL mismatch, you might want to fix this, see [Set correct site domain](#).

### Shihni edhe:

Slack

### Overriding authentication method names and icons

You can override the authentication method display name and icon using settings as `SOCIAL_AUTH_<NAME>_IMAGE` and `SOCIAL_AUTH_<NAME>_TITLE`. For example overriding naming for Auth0 would look like:

```
SOCIAL_AUTH_AUTH0_IMAGE = "custom.svg"
SOCIAL_AUTH_AUTH0_TITLE = "Custom auth"
```

### Çaktivizim mirëfilltësimesh me fjalëkalim

E-mail and password authentication can be turned off by removing `social_core.backends.email.EmailAuth` from `AUTHENTICATION_BACKENDS`. Always keep `weblate.accounts.auth.WeblateUserBackend` there, it is needed for core Weblate functionality.

Disabling e-mail authentication will disable all e-mail related functionality – user invitation or password reset feature.

---

**Ndihmëz:** You can still use password authentication for the admin interface, for users you manually create there. Just navigate to `/admin/login/`.

---

For example authentication using only the openSUSE Open ID provider can be achieved using the following:

```
# Authentication configuration
AUTHENTICATION_BACKENDS = (
    "social_core.backends.suse.OpenSUSEOpenId",
    "weblate.accounts.auth.WeblateUserBackend",
)
```

## 2.5.4 Mirëfilltësim me fjalëkalim

The default `settings.py` comes with a reasonable set of `AUTH_PASSWORD_VALIDATORS`:

- Fjalëkalimet s'mund të jetë shumë të ngjashëm me të tjera të dhëna personale tuajat.
- Fjalëkalimet duhet të përmbajnë të paktën 10 shenja.
- Fjalëkalimet s'mund të jenë fjalëkalim i përdorur rëndom.
- Fjalëkalimet s'mund të jenë tërësisht numerikë.
- Fjalëkalimet s'mund të përbëhen nga një shenjë e vetme ose nga vetëm një hapësirë.
- Fjalëkalimet s'mund të përputhen me një fjalëkalim që keni përdorur në të kaluarën.

You can customize this setting to match your password policy.

Additionally you can also install `django-zxcvbn-password` which gives quite realistic estimates of password difficulty and allows rejecting passwords below a certain threshold.

## 2.5.5 Mirëfilltësim SAML

Të reja në versionin 4.1.1.

Please follow the Python Social Auth instructions for configuration. Notable differences:

- Weblate supports single IDP which has to be called `weblate` in `SOCIAL_AUTH_SAML_ENABLED_IDPS`.
- The SAML XML metadata URL is `/accounts/metadata/saml/`.
- Following settings are automatically filled in: `SOCIAL_AUTH_SAML_SP_ENTITY_ID`, `SOCIAL_AUTH_SAML_TECHNICAL_CONTACT`, `SOCIAL_AUTH_SAML_SUPPORT_CONTACT`

Formësim shembull:

```
# Authentication configuration
AUTHENTICATION_BACKENDS = (
    "social_core.backends.email.EmailAuth",
    "social_core.backends.saml.SAMLAuth",
    "weblate.accounts.auth.WeblateUserBackend",
)
```

(vazhdon në faqen pasuese)

(vazhduar nga faqja e mëparshme)

```
# Social auth backends setup
SOCIAL_AUTH_SAML_SP_ENTITY_ID = f"https://{SITE_DOMAIN}/accounts/metadata/saml/"
SOCIAL_AUTH_SAML_SP_PUBLIC_CERT = "-----BEGIN CERTIFICATE-----"
SOCIAL_AUTH_SAML_SP_PRIVATE_KEY = "-----BEGIN PRIVATE KEY-----"
SOCIAL_AUTH_SAML_ENABLED_IDPS = {
    "weblate": {
        "entity_id": "https://idp.testshib.org/idp/shibboleth",
        "url": "https://idp.testshib.org/idp/profile/SAML2/Redirect/SSO",
        "x509cert": "MIIEDjCCAvagAwIBAgIBADA ... 8Bbnl+ev0peYzxFyF5sQA==",
        "attr_name": "full_name",
        "attr_username": "username",
        "attr_email": "email",
    }
}
SOCIAL_AUTH_SAML_ORG_INFO = {
    "en-US": {
        "name": "example",
        "displayname": "Example Inc.",
        "url": "http://example.com"
    }
}
SOCIAL_AUTH_SAML_TECHNICAL_CONTACT = {
    "givenName": "Tech Gal",
    "emailAddress": "technical@example.com"
}
SOCIAL_AUTH_SAML_SUPPORT_CONTACT = {
    "givenName": "Support Guy",
    "emailAddress": "support@example.com"
}
```

The default configuration extracts user details from following attributes, configure your IDP to provide them:

Attribute	SAML URI reference
Emër i plotë	urn:oid:2.5.4.3
First name	urn:oid:2.5.4.42
Last name	urn:oid:2.5.4.4
Email	urn:oid:0.9.2342.19200300.100.1.3
Emër përdoruesi	urn:oid:0.9.2342.19200300.100.1.1

**Ndihmëz:** The example above and the Docker image define an IDP called `weblate`. You might need to configure this string as *Relay* in your IDP.

### Shihni edhe:

*Configuring SAML in Docker*, [SAML](#)

## 2.5.6 Mirëfilltësim LDAP

LDAP authentication can be best achieved using the *django-auth-ldap* package. You can install it via usual means:

```
# Using PyPI
pip install django-auth-ldap>=1.3.0

# Using apt-get
apt-get install python-django-auth-ldap
```

---

**Ndihmëz:** This package is included in the Docker container, see *Installing using Docker*.

---

---

**Shënim:** There are some incompatibilities in the Python LDAP 3.1.0 module, which might prevent you from using that version. If you get error `AttributeError: <module> object has no attribute <_trace_level>`, downgrading python-ldap to 3.0.0 might help.

---

Once you have the package installed, you can hook it into the Django authentication:

```
# Add LDAP backed, keep Django one if you want to be able to sign in
# even without LDAP for admin account
AUTHENTICATION_BACKENDS = (
    "django_auth_ldap.backend.LDAPBackend",
    "weblate.accounts.auth.WeblateUserBackend",
)

# LDAP server address
AUTH_LDAP_SERVER_URI = "ldaps://ldap.example.net"

# DN to use for authentication
AUTH_LDAP_USER_DN_TEMPLATE = "cn=%(user)s,o=Example"
# Depending on your LDAP server, you might use a different DN
# like:
# AUTH_LDAP_USER_DN_TEMPLATE = 'ou=users,dc=example,dc=com'

# List of attributes to import from LDAP upon sign in
# Weblate stores full name of the user in the full_name attribute
AUTH_LDAP_USER_ATTR_MAP = {
    "full_name": "name",
    # Use the following if your LDAP server does not have full name
    # Weblate will merge them later
    # 'first_name': 'givenName',
    # 'last_name': 'sn',
    # Email is required for Weblate (used in VCS commits)
    "email": "mail",
}

# Hide the registration form
REGISTRATION_OPEN = False
```

---

**Shënim:** You should remove `'social_core.backends.email.EmailAuth'` from the `AUTHENTICATION_BACKENDS` setting, otherwise users will be able to set their password in Weblate, and authenticate using that. Keeping `'weblate.accounts.auth.WeblateUserBackend'` is still needed in order to make permissions and facilitate anonymous users. It will also allow you to sign in using a local admin account, if you have created it (e.g. by using *createadmin*).

---



## Using bind password

If you can not use direct bind for authentication, you will need to use search, and provide a user to bind for the search. For example:

```
import ldap
from django_auth_ldap.config import LDAPSearch

AUTH_LDAP_BIND_DN = ""
AUTH_LDAP_BIND_PASSWORD = ""
AUTH_LDAP_USER_SEARCH = LDAPSearch(
    "ou=users,dc=example,dc=com", ldap.SCOPE_SUBTREE, "(uid=%(user)s)"
)
```

## Integrim me Active Directory

```
import ldap
from django_auth_ldap.config import LDAPSearch, NestedActiveDirectoryGroupType

AUTH_LDAP_BIND_DN = "CN=ldap,CN=Users,DC=example,DC=com"
AUTH_LDAP_BIND_PASSWORD = "password"

# User and group search objects and types
AUTH_LDAP_USER_SEARCH = LDAPSearch(
    "CN=Users,DC=example,DC=com", ldap.SCOPE_SUBTREE, "(sAMAccountName=%(user)s)"
)

# Make selected group a superuser in Weblate
AUTH_LDAP_USER_FLAGS_BY_GROUP = {
    # is_superuser means user has all permissions
    "is_superuser": "CN=weblate_AdminUsers,OU=Groups,DC=example,DC=com",
}

# Map groups from AD to Weblate
AUTH_LDAP_GROUP_SEARCH = LDAPSearch(
    "OU=Groups,DC=example,DC=com", ldap.SCOPE_SUBTREE, "(objectClass=group)"
)
AUTH_LDAP_GROUP_TYPE = NestedActiveDirectoryGroupType()
AUTH_LDAP_FIND_GROUP_PERMS = True

# Optionally enable group mirroring from LDAP to Weblate
# AUTH_LDAP_MIRROR_GROUPS = True
```

### Shihni edhe:

Django Authentication Using LDAP, Authentication

## 2.5.7 Mirëfilltësim CAS

CAS authentication can be achieved using a package such as *django-cas-ng*.

Step one is disclosing the e-mail field of the user via CAS. This has to be configured on the CAS server itself, and requires you run at least CAS v2 since CAS v1 doesn't support attributes at all.

Step two is updating Weblate to use your CAS server and attributes.

To install *django-cas-ng*:

```
pip install django-cas-ng
```

Once you have the package installed you can hook it up to the Django authentication system by modifying the `settings.py` file:

```
# Add CAS backed, keep the Django one if you want to be able to sign in
# even without LDAP for the admin account
AUTHENTICATION_BACKENDS = (
    "django_cas_ng.backends.CASBackend",
    "weblate.accounts.auth.WeblateUserBackend",
)

# CAS server address
CAS_SERVER_URL = "https://cas.example.net/cas/"

# Add django_cas_ng somewhere in the list of INSTALLED_APPS
INSTALLED_APPS = (... , "django_cas_ng")
```

Finally, a signal can be used to map the e-mail field to the user object. For this to work you have to import the signal from the *django-cas-ng* package and connect your code with this signal. Doing this in settings file can cause problems, therefore it's suggested to put it:

- In your app config's `django.apps.AppConfig.ready()` method
- In the project's `urls.py` file (when no models exist)

```
from django_cas_ng.signals import cas_user_authenticated
from django.dispatch import receiver

@receiver(cas_user_authenticated)
def update_user_email_address(sender, user=None, attributes=None, **kwargs):
    # If your CAS server does not always include the email attribute
    # you can wrap the next two lines of code in a try/catch block.
    user.email = attributes["email"]
    user.save()
```

**Shihni edhe:**

Django CAS NG

### 2.5.8 Configuring third party Django authentication

Generally any Django authentication plugin should work with Weblate. Just follow the instructions for the plugin, just remember to keep the Weblate user backend installed.

**Shihni edhe:**

*Mirëfilltësim LDAP, Mirëfilltësim CAS*

Typically the installation will consist of adding an authentication backend to `AUTHENTICATION_BACKENDS` and installing an authentication app (if there is any) into `INSTALLED_APPS`:

```
AUTHENTICATION_BACKENDS = (
    # Add authentication backend here
    "weblate.accounts.auth.WeblateUserBackend",
)

INSTALLED_APPS += (
    # Install authentication app here
)
```

## 2.6 Kontroll hyrjesh

Weblate comes with a fine-grained privilege system to assign user permissions for the whole instance, or in a limited scope.

Ndryshuar në versionin 3.0: Before Weblate 3.0, the privilege system was based on Django privilege system only, but is specifically built for Weblate now. If using anything older, please consult the documentation for the specific version you are using.

### 2.6.1 Simple access control

If you are not administrating the whole Weblate installation and just have access to manage certain projects (like on [Hosted Weblate](#)), your access control management options are limited to following settings. If you don't need any complex setup, those are sufficient for you.

#### Kontroll hyrjesh te projekti

---

**Shënim:** This feature is unavailable for projects running the Libre plan on Hosted Weblate.

---

You can limit user's access to individual projects by selecting a different *Access control* setting. Available options are:

##### Publik

Publicly visible, translatable for all signed-in users.

##### I mbrojtur

Publicly visible, but translatable only for selected users.

##### Privat

Visible and translatable only for selected users.

##### Vetjake

*User management* features will be disabled; by default all users are forbidden to performed any actions on the project. You will have to set up all the permissions using *Custom access control*.

*Access control* can be changed in the *Access* tab of the configuration (*Manage* ↓ *Settings*) of each respective project.

Webplate Dashboard Projects Languages Checks

WeblateOrg / Settings

Basic Access Workflow Components

**Access control**

<input type="radio"/> <b>Public</b> Visible to everybody. Any authenticated user can contribute. VCS repository might be exposed to everybody.	<input type="radio"/> <b>Protected</b> Visible to everybody. Only chosen users can contribute. Only chosen users can access VCS repository.	<input type="radio"/> <b>Private</b> Visible only to chosen users. Only chosen users can contribute. Only chosen users can access VCS repository.	<input type="radio"/> <b>Custom</b> Permissions are not managed in Weblate. Only use this if you know what you are doing, enabling it might revoke your access to this project.
---	--	--	---

You do not have permission to change project access control. [Check your billing status](#)

Save

Powered by Weblate 4.16 About Weblate Legal Contact Documentation Donate to Weblate

The default value can be changed by `DEFAULT_ACCESS_CONTROL`.

---

**Shënim:** Even for *Private* projects, some info about your project will be exposed: statistics and language summary for the whole instance will include counts for all projects despite the access control setting. Your project name and other information can't be revealed through this.

---

---

**Shënim:** The actual set of permissions available for users by default in *Public*, *Protected*, and *Private* projects can be redefined by Weblate instance administrator using *custom settings*.

---

### Shihni edhe:

*Kontroll hyrjesh*

## Managing per-project access control

Users with the *Manage project access* privilege (see *List of privileges and built-in roles*) can manage users in projects via adding them to the teams. The initial collection of teams is provided by Weblate, but additional ones can be defined providing more fine-grained access control. You can limit teams to languages and assign them designated access roles (see *List of privileges and built-in roles*).

The following teams are automatically created for every project:

For *Public*, *Protected* and *Private* projects:

#### Administrim

Includes all permissions available for the project.

#### Review (only if *review workflow* is turned on)

Can approve translations during review.

For *Protected* and *Private* projects only:

#### Përktheni

Can translate the project and upload translations made offline.

#### Burime

Can edit source strings (if allowed in the *project settings*) and source string info.

#### Gjuhë

Can manage translated languages (add or remove translations).

#### Fjalorth

Can manage glossary (add or remove entries, also upload).

#### Kujtesë

Can manage translation memory.

#### Foto ekrani

Can manage screenshots (add or remove them, and associate them to source strings).

#### Përkthim i automatizuar

Can use automatic translation.

#### VCS

Can manage VCS and access the exported repository.

#### Faturim

Can access billing info and settings (see *Faturim*).

[Dashboard](#)
[Projects](#)
[Languages](#)
[Checks](#)

WeblateOrg / Access control

[Users](#)
[Teams](#)
[API access](#)

Users

Username	Full name	E-mail	Last sign in	Teams
testuser	Weblate Test	weblate@example.org	16 seconds ago	<div>Translate</div> <div></div>

Once all its permissions are removed, the user will be removed from the project.

Add a user

**User to add**


Please type in an existing Weblate account name or e-mail address.

Add

Block user

**User to block**


Please type in an existing Weblate account name or e-mail address.

**Block duration**

Block the user until I unblock

Block

Invite new user

**E-mail**

**Username**


Username may only contain letters, numbers or the following characters:  
@ . + - \_

**Full name**


Invite

Powered by Weblate 4.16
[About Weblate](#)
[Legal](#)
[Contact](#)
[Documentation](#)
[Donate to Weblate](#)

These features are available on the *Access control* page, which can be accessed from the project's menu *Manage* ↓ *Users*.

## Përgjegjës ekipi

Të reja në versionin 4.15.

Each team can have team administrator, who can add and remove users within the team. This is useful in case you want to build self-governed teams.

### New user invitation

Also, besides adding an existing user to the project, it is possible to invite new ones. Any new user will be created immediately, but the account will remain inactive until signing in with a link in the invitation sent via an e-mail. It is not required to have any site-wide privileges in order to do so, access management permission on the project's scope (e.g. a membership in the *Administration* team) would be sufficient.

---

**Ndihmëz:** If the invited user missed the validity of the invitation, they can set their password using invited e-mail address in the password reset form as the account is created already.

---

Të reja në versionin 3.11: It is possible to resend the e-mail for user invitations (invalidating any previously sent invitation).

The same kind of invitations are available site-wide from the *management interface* on the *Users* tab.

### Blocking users

Të reja në versionin 4.7.

In case some users behave badly in your project, you have an option to block them from contributing. The blocked user still will be able to see the project if he has permissions for that, but he won't be able to contribute.

### Per-project permission management

You can set your projects to *Protected* or *Private*, and *manage users* per-project in the Weblate user interface.

By default this prevents Weblate from granting access provided by *Users* and *Viewers default teams* due to these teams' own configuration. This doesn't prevent you from granting permissions to those projects site-wide by altering default teams, creating a new one, or creating additional custom settings for individual component as described in *Custom access control* below.

One of the main benefits of managing permissions through the Weblate user interface is that you can delegate it to other users without giving them the superuser privilege. In order to do so, add them to the *Administration* team of the project.

## 2.6.2 Custom access control

---

**Shënim:** This feature is unavailable for projects running the Libre plan on Hosted Weblate.

---

The permission system is based on teams and roles, where roles define a set of permissions, and teams link them to users and translations, see *Users, roles, teams, and permissions* for more details.

The most powerful features of the Weblate's access control system for now are available only through the *Django admin interface*. You can use it to manage permissions of any project. You don't necessarily have to switch it to *Custom access control* to utilize it. However you must have superuser privileges in order to use it.

If you are not interested in details of implementation, and just want to create a simple-enough configuration based on the defaults, or don't have a site-wide access to the whole Weblate installation (like on *Hosted Weblate*), please refer to the *Simple access control* section.

## Ujdisje të rëndomta

This section contains an overview of some common configurations you may be interested in.

### Site-wide permission management

To manage permissions for a whole instance at once, add users to appropriate *default teams*:

- *Users* (this is done by default by the *automatic team assignment*).
- *Reviewers* (if you are using *review workflow* with dedicated reviewers).
- *Managers* (if you want to delegate most of the management operations to somebody else).

You should keep all projects configured as *Public* (see *Kontroll hyrjesh te projekti*), otherwise the site-wide permissions provided by membership in the *Users* and *Reviewers* teams won't have any effect.

You may also grant some additional permissions of your choice to the default teams. For example, you may want to give a permission to manage screenshots to all the *Users*.

You can define some new custom teams as well. If you want to keep managing your permissions site-wide for these teams, choose an appropriate value for the *Project selection* (e.g. *All projects* or *All public projects*).

### Custom permissions for languages, components or projects

You can create your own dedicated teams to manage permissions for distinct objects such as languages, components, and projects. Although these teams can only grant additional privileges, you can't revoke any permission granted by site-wide or per-project teams by adding another custom team.

#### Example:

If you want (for whatever reason) to allow translation to a specific language (lets say *Czech*) only to a closed set of reliable translators while keeping translations to other languages public, you will have to:

1. Remove the permission to translate *Czech* from all the users. In the default configuration this can be done by altering the *Users default team*.

Tabela 1: Group *Users*

Përzgjedhje gjuhe	<i>As defined</i>
Gjuhë	All but <i>Czech</i>

2. Add a dedicated team for *Czech* translators.

Tabela 2: Group *Czech translators*

Role	<i>Power users</i>
Përzgjedhje projekti	<i>All public projects</i>
Përzgjedhje gjuhe	<i>As defined</i>
Gjuhë	<i>Czech</i>

3. Add users you wish to give the permissions to into this team.

As you can see, permissions management this way is powerful, but can be quite a tedious job. You can't delegate it to another user, unless granting superuser permissions.

### Users, roles, teams, and permissions

The authentication models consist of several objects:

#### *Leje*

Individual permission defined by Weblate. Permissions cannot be assigned to users. This can only be done through assignment of roles.

#### *Rol*

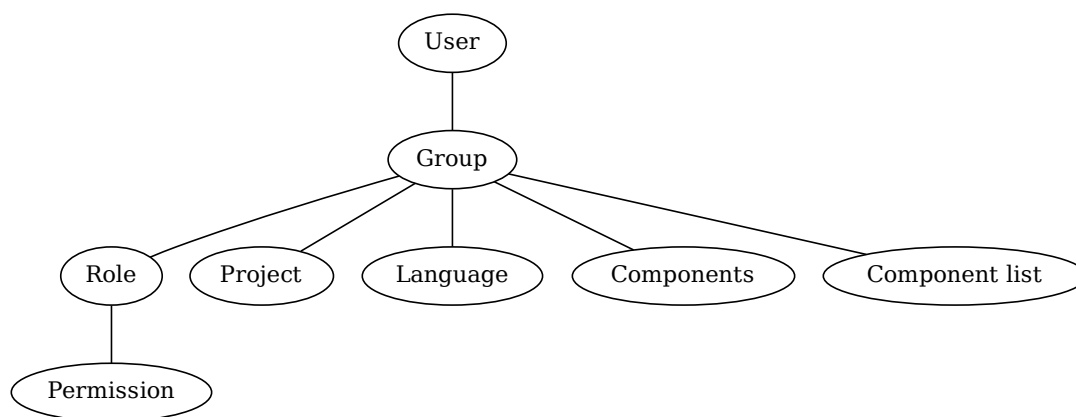
A role defines a set of permissions. This allows reuse of these sets in several places, making the administration easier.

#### *Përdorues*

User can belong to several teams.

#### *Grup*

Group connect roles, users, and authentication objects (projects, languages, and component lists).



---

**Shënim:** A team can have no roles assigned to it, in that case access to browse the project by anyone is assumed (see below).

---

### Access for browse to a project

A user has to be a member of a team linked to the project, or any component inside that project. Having membership is enough, no specific permissions are needed to browse the project (this is used in the default *Viewers* team, see [List of teams](#)).

### Access for browse to a component

A user can access unrestricted components once able to access the components' project (and will have all the permissions the user was granted for the project). With *Restricted access* turned on, access to the component requires explicit permissions for the component (or a component list the component is in).



## Scope of teams

The scope of the permission assigned by the roles in the teams are applied by the following rules:

- If the team specifies any *Component list*, all the permissions given to members of that team are granted for all the components in the component lists attached to the team, and an access with no additional permissions is granted for all the projects these components are in. *Components* and *Projects* are ignored.
- If the team specifies any *Components*, all the permissions given to the members of that team are granted for all the components attached to the team, and an access with no additional permissions is granted for all the projects these components are in. *Projects* are ignored.
- Otherwise, if the team specifies any *Projects*, either by directly listing them or by having *Projects selection* set to a value like *All public projects*, all those permissions are applied to all the projects, which effectively grants the same permissions to access all projects *unrestricted components*.
- The restrictions imposed by a team's *Languages* are applied separately, when it's verified if a user has an access to perform certain actions. Namely, it's applied only to actions directly related to the translation process itself like reviewing, saving translations, adding suggestions, etc.

---

**Ndihmëz:** Use *Language selection* or *Project selection* to automate inclusion of all languages or projects.

---

### Example:

Let's say there is a project `foo` with the components: `foo/bar` and `foo/baz` and the following team:

Tabela 3: Group *Spanish Admin-Reviewers*

Role	Review Strings, Manage repository
Përbërës	<code>foo/bar</code>
Gjuhë	<i>Spanish</i>

Members of that team will have following permissions (assuming the default role settings):

- General (browsing) access to the whole project `foo` including both components in it: `foo/bar` and `foo/baz`.
- Review strings in `foo/bar` Spanish translation (not elsewhere).
- Manage VCS for the whole `foo/bar` repository e.g. commit pending changes made by translators for all languages.

## Automatic team assignments

On the bottom of the *Group* editing page in the *Django admin interface*, you can specify *Automatic team assignments*, which is a list of regular expressions used to automatically assign newly created users to a team based on their e-mail addresses. This assignment only happens upon account creation.

The most common use-case for the feature is to assign all new users to some default team. In order to do so, you will probably want to keep the default value (`^.*$`) in the regular expression field. Another use-case for this option might be to give some additional privileges to employees of your company by default. Assuming all of them use corporate e-mail addresses on your domain, this can be accomplished with an expression like `^.*@mycompany.com`.

---

**Shënim:** Automatic team assignment to *Users* and *Viewers* is always recreated when upgrading from one Weblate version to another. If you want to turn it off, set the regular expression to `^$` (which won't match anything).

---



---

**Shënim:** As for now, there is no way to bulk-add already existing users to some team via the user interface. For that, you may resort to using the *REST API*.

---

## Default teams and roles

After installation, a default set of teams is created (see [List of teams](#)).

These roles and teams are created upon installation. The built-in roles are always kept up to date by the database migration when upgrading. You can't actually change them, please define a new role if you want to define your own set of permissions.

## List of privileges and built-in roles

Fokus	Leje	Role
Faturim (shihni <a href="#">Faturim</a> )	Shihni të dhëna faturimi	Administration, Billing
Ndryshime	Shkarkoni ndryshimet	Administration
Komente	Postoni koment	Administration, Edit source, Power user
	Fshije komentin	Administration
	Jepini udhë komentit	Administration, Review strings
Përbërës	Përpunoni rregullime përbërësi	Administration
	Kyçe përbërësin, për të penguar përkthime	Administration
Fjalorth	Shtoni zë fjalorthi	Administration, Manage glossary, Power user
	Përpunoni zë fjalorthi	Administration, Manage glossary, Power user
	Fshini zë fjalorthi	Administration, Manage glossary, Power user
	Përditësoni zëra fjalorthi	Administration, Manage glossary, Power user
Sugjerime të automatizuara	Përdor sugjerime të automatizuar	Administration, Edit source, Power user
Kujtesë përkthimesh	Përpunoni kujtesë përkthimesh	Administration, Manage translation memory
	Fshini kujtesë përkthimesh	Administration, Manage translation memory
Projekte	Përpunoni rregullime projekti	Administration
	Administroni hyrje te projekti	Administration
Raportime	Shkarkoni raporte	Administration
Foto ekrani	Shtoni foto ekrani	Administration, Manage screenshots
	Përpunoni foto ekrani	Administration, Manage screenshots
	Fshi foto ekrani	Administration, Manage screenshots
Vargjet e burimit	Përpunoni të dhëna shtesë vargjesh	Administration, Edit source
Vargje	Shtoni varg të ri	Administration
	Hiqni një varg	Administration
	Hidhe tej kontrollin e dështuar	Administration, Edit source, Power user
	Përpunoni vargje	Administration, Edit source, Power user
	Të shqyrtojë vargje	Administration, Review strings
	Të përpunojë varg kur zbatohen me detyrim sugjerimet	Administration, Review strings
	Përpunoni vargje burim	Administration, Edit source, Power user
Sugjerime	Pranoje sugjerimin	Administration, Edit source, Power user
	Të shtojë sugjerim	Administration, Edit source, Add suggestion
	Fshini sugjerim	Administration, Power user
	Votoni sugjerim	Administration, Edit source, Power user
Përkthime	Shtoni gjuhë për përkthim	Administration, Power user, Manage languages
	Të kryejë përkthim të automatizuar	Administration, Automatic translation
	Fshije përkthimin ekzistues	Administration, Manage languages
	Të shkarkojë kartelë përkthimi	Administration, Edit source, Access repository
	Shtoni disa gjuhë për përkthim	Administration, Manage languages
Ngarkime	Përcaktoni autor të përkthimit të ngarkuar	Administration
	Të mbishkruajë përkthime ekzistuese me ngarkimin	Administration, Edit source, Power user
	Përditësoni përkthime	Administration, Edit source, Power user
VCS	Të hyjë në depon e brendshme	Administration, Access repository, Power user
	Të depozitojë ndryshime te depoja e brendshme	Administration, Manage repository
	Të kryejë «push» për ndryshimin që nga depoja e brendshme	Administration, Manage repository
	Të kryejë «reset» për ndryshimet te depoja e brendshme	Administration, Manage repository

Tabela 4 – vazhduar nga faqja e mëparshme

Fokus	Leje	Role
Privilegje në mbarë sajtin	Të shohë vendndodhje depoje bazë zhvillimi	<i>Administration, Access repository, Pow</i>
	Të përditësojë depon e brendshme	<i>Administration, Manage repository</i>
	Të përdorë ndërfaqe administrimi	
	Të shtojë projekte të rinj	
	Të shtojë përkufizime gjuhësh	
	Të administrojë përkufizime gjuhësh	
	Të administrojë ekiye	
	Të administrojë përdorues	
	Të administrojë role	
	Të administrojë lajmërim	
	Të administrojë kujtesë përkthimesh	
	Të përdorë përkthim nga makina	
	Të administrojë listë përbërësish	

**Shënim:** Site-wide privileges are not granted to any default role. These are powerful and quite close to superuser status. Most of them affect all projects in your Weblate installation.

## List of teams

The following teams are created upon installation (or after executing *setupgroups*) and you are free to modify them. The migration will, however, re-create them if you delete or rename them.

### Vizitorë

Defines permissions for non-authenticated users.

This team only contains anonymous users (see *ANONYMOUS\_USER\_NAME*).

You can remove roles from this team to limit permissions for non-authenticated users.

Default roles: *Add suggestion, Access repository*

### Parës

This role ensures visibility of public projects for all users. By default, all users are members of this team.

By default, *automatic team assignment* makes all new accounts members of this team when they join.

Role parazgjedhje: asnjë

### Përdorues

Default team for all users.

By default, *automatic team assignment* makes all new accounts members of this team when they join.

Role parazgjedhje: *Përdorues i regjur*

### Shqyrtues

Group for reviewers (see *Rrjedha pune përkthimi*).

Role parazgjedhje: *Të shqyrtojë vargje*

### Managers

Grup për përgjegjësit.

Role parazgjedhje: *Administrim*

**Sinjalizim:** Never remove the predefined Weblate teams and users as this can lead to unexpected problems! If you have no use for them, you can removing all their privileges instead.

## 2.6.3 Additional access restrictions

If you want to use your Weblate installation in a less public manner, i.e. allow new users on an invitational basis only, it can be done by configuring Weblate in such a way that only known users have an access to it. In order to do so, you can set `REGISTRATION_OPEN` to `False` to prevent registrations of any new users, and set `REQUIRE_LOGIN` to `/*` to require signing in to access all the site pages. This is basically the way to lock your Weblate installation.

---

**Ndihmëz:** You can use built-in *New user invitation* to add new users.

---

## 2.7 Projekte përkthimi

### 2.7.1 Translation organization

Weblate organizes translatable VCS content of project/components into a tree-like structure.

- The bottom level object is *Project configuration*, which should hold all translations belonging together (for example translation of an application in several versions and/or accompanying documentation).
- On the level above, *Component configuration*, which is actually the component to translate, you define the VCS repository to use, and the mask of files to translate.
- Above *Component configuration* there are individual translations, handled automatically by Weblate as translation files (which match *Maskë kartele* defined in *Component configuration*) appear in the VCS repository.

Weblate supports a wide range of translation formats (both bilingual and monolingual ones) supported by Translate Toolkit, see *Formate të mbuluar kartelash*.

---

**Shënim:** You can share cloned VCS repositories using *URL të brendshme Weblate*. Using this feature is highly recommended when you have many components sharing the same VCS. It improves performance and decreases required disk space.

---

### 2.7.2 Adding translation projects and components

Ndryshuar në versionin 3.2: An interface for adding projects and components is included, and you no longer have to use *Ndërfaqe përgjegjësi Django*.

Ndryshuar në versionin 3.4: The process of adding components is now multi staged, with automated discovery of most parameters.

Based on your permissions, new translation projects and components can be created. It is always permitted for users with the *Add new projects* permission, and if your instance uses billing (e.g. like <https://hosted.weblate.org/> see *Faturim*), you can also create those based on your plans allowance from the user account that manages billing.

You can view your current billing plan on a separate page:

[Dashboard](#)
[Projects](#)
[Languages](#)
[Checks](#)

[Your profile](#) / [Billing](#)

Billing plan	
<b>Current plan</b>	Basic plan (Active)
<b>Monthly price</b>	19 EUR
<b>Yearly price</b>	199 EUR
<b>Strings limit</b>	Used 0 <div></div>
<b>Languages limit</b>	Used 0 <div></div>
<b>Last invoice</b>	2023-02-28 - 2023-03-02
<b>Projects limit</b>	Used 0 of 1 <div></div>
<b>Projects</b>	No projects currently assigned! <a href="#">Add new translation project</a>
<a href="#">Terminate billing plan</a>	

Invoices		
Invoice period	Invoice amount	Download invoice
02/28/2023 - 03/02/2023	19.0 EUR	Not available

Powered by Weblate 4.16
 [About Weblate](#)
[Legal](#)
[Contact](#)
[Documentation](#)
[Donate to Weblate](#)

The project creation can be initiated from there, or using the menu in the navigation bar, filling in basic info about the translation project to complete addition of it:

[Dashboard](#)
[Projects](#)
[Languages](#)
[Checks](#)

[Create project](#)

[Add new translation project](#)
[Import translation project](#)

**Project name**

Display name

**URL slug**

Name used in URLs and filenames.

**Project website**

Main website of translated project.

**Translation instructions**

https://weblate.org/contribute/

You can use Markdown and mention users by @username.

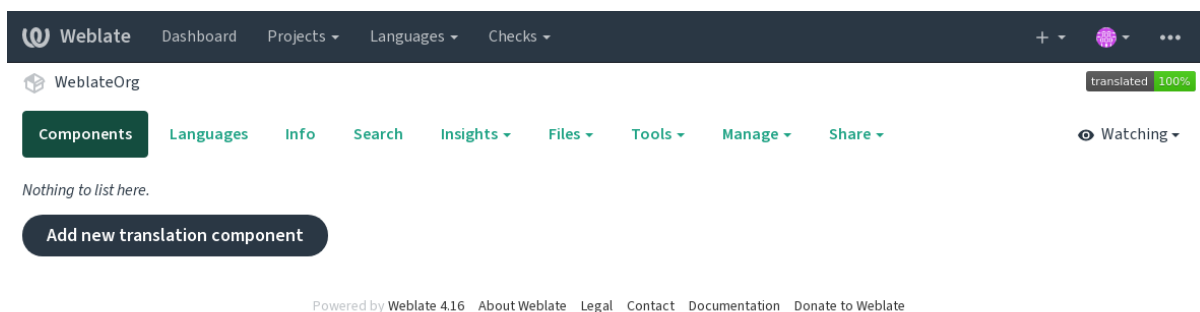
**Billing**

Weblate Test (Basic plan)

[Save](#)

Powered by Weblate 4.16
 [About Weblate](#)
[Legal](#)
[Contact](#)
[Documentation](#)
[Donate to Weblate](#)

After creating the project, you are taken directly to the project page:



Creating a new translation component can be initiated via a single click there. The process of creating a component is multi-staged and automatically detects most translation parameters. There are several approaches to creating component:

### **Prej kontrolli versionesh**

Creates component from remote version control repository.

### **Prej përbërësi ekzistues**

Creates additional component to existing one by choosing different files.

### **Degë shitesë**

Creates additional component to existing one, just for different branch.

### **Ngarkoni kartela përkthimesh**

Upload translation files to Weblate in case you do not have version control or do not want to integrate it with Weblate. You can later update the content using the web interface or [Weblate's REST API](#).

### **Përktheni dokument**

Upload single document or translation file and translate that.

### **Nisjani nga hiçi**

Create blank translation project and add strings manually.

Once you have existing translation components, you can also easily add new ones for additional files or branches using same repository.

First you need to fill in name and repository location:

[Dashboard](#)
[Projects](#)
[Languages](#)
[Checks](#)

Create component

[From version control](#)
[Upload translations files](#)
[Translate document](#)
[Start from scratch](#)

Create a new translation component from remote version control system repository.

**Component name** ⓘ

Display name

**URL slug** ⓘ

Name used in URLs and filenames.

☐ Use as a glossary ⓘ

**Project** ⓘ

**Source language** ⓘ

Language used for source strings in all components

**Version control system** ⓘ

Version control system to use to access your repository containing translations. You can also choose additional integration with third party providers to submit merge requests.

**Source code repository** ⓘ

URL of a repository, use weblate://project/component to share it with other component.

**Repository branch** ⓘ

Repository branch to translate

Continue

Powered by Weblate 4.16
 [About Weblate](#)
[Legal](#)
[Contact](#)
[Documentation](#)
[Donate to Weblate](#)

On the next page, you are presented with a list of discovered translatable resources:

[Dashboard](#)
[Projects](#)
[Languages](#)
[Checks](#)

Create component

Add new translation component ⓘ

**Choose translation files to import** ⓘ

☐ Specify configuration manually

☐ File format `Android String Resource`, File mask `app/src/main/res/values-*/strings.xml`

☐ File format `gettext PO file`, File mask `weblate/langdata/locale/*/LC_MESSAGES/django.po`

☐ File format `gettext PO file`, File mask `weblate/locale/*/LC_MESSAGES/django.po`

☐ File format `gettext PO file`, File mask `weblate/locale/*/LC_MESSAGES/djangojs.po`

Continue

Powered by Weblate 4.16
 [About Weblate](#)
[Legal](#)
[Contact](#)
[Documentation](#)
[Donate to Weblate](#)

As a last step, you review the translation component info and fill in optional details:

Web

late

Dashboard

Projects

Languages

Checks

Create component

Detected license as MIT, please check whether it is correct.

Add new translation component

Project

Web

lateOrg

Component name

Language names

Display name

URL slug

language-names

Name used in URLs and filenames.

Version control system

Git

Version control system to use to access your repository containing translations. You can also choose additional integration with third party providers to submit merge requests.

Source code repository

https://github.com/Web

lateOrg/demo.git

URL of a repository, use weblate://project/component to share it with other component.

Repository branch

Repository branch to translate

Repository push URL

URL of a push repository, pushing is turned off if empty.

Push branch

Branch for pushing changes, leave empty to use repository branch

Repository browser

https://github.com/Web

lateOrg/demo/blob/{{branch}}/{{filename}}#L{{line}}

Link to repository browser, use {{branch}} for branch, {{filename}} and {{line}} as filename and line placeholders. You might want to strip leading directory by using {{filename|parentdir}}.

File format

gettext PO file

File mask

app/src/main/res/values-\*/strings.xmlweblate/langdata/locale/\*/LC\_MESSAGES/django.po

Path of files to translate relative to repository root, use \* instead of language code, for example: po/\* .po or locale/\*/LC\_MESSAGES/django.po.

Monolingual base language file

app/src/main/res/values/strings.xml

Filename of translation base file, containing all strings and their source; it is recommended for monolingual translation formats.

☒ Edit base file

Whether users will be able to edit the base file for monolingual translations.

Intermediate language file

Filename of intermediate translation file. In most cases this is a translation file provided by developers and is used when creating actual source strings.

Adding new translation

Create new language file

How to handle requests for creating new translations.

Template for new translations

weblate/langdata/locale/django.pot

Filename of file used for creating new translations. For gettext choose .pot file.

Translation license

GNU General Public License v3.0 or later

Language code style

Default based on the file format

Customize language code used to generate the filename for translations created by Weblate.

Language filter

^(cs|he|hu)\$

Regular expression used to filter translation files when scanning for file mask.

Source language

English

Language used for source strings in all components

☐ Use as a glossary

You will be able to edit more options in the component settings after creating it.

Save

Powered by Weblate 4.16

About Weblate

Legal

Contact

Documentation

Donate to Weblate



**Shihni edhe:**

*Ndërfaqe përgjegjësi Django, Project configuration, Component configuration*

### 2.7.3 Project configuration

Create a translation project and then add a new component for translation in it. The project is like a shelf, in which real translations are stacked. All components in the same project share suggestions and their dictionary; the translations are also automatically propagated through all components in a single project (unless turned off in the component configuration), see *Kujtesë Përkthimesh*.

**Shihni edhe:**

/devel/integration

These basic attributes set up and inform translators of a project:

**Emër projekti**

Verbose project name, used to display the project name.

**Shihni edhe:**

`PROJECT_NAME_RESTRICT_RE`

**Identifikues URL-je**

Project name suitable for URLs.

**Sajt projekti**

URL where translators can find more info about the project.

This is a required parameter unless turned off by `WEBSITE_REQUIRED`.

**Shihni edhe:**

`PROJECT_WEB_RESTRICT_HOST,` `PROJECT_WEB_RESTRICT_NUMERIC,`  
`PROJECT_WEB_RESTRICT_RE`

**Udhëzime përkthimi**

Text describing localization process in the project, and any other information useful for translators. Markdown can be used for text formatting or inserting links.

**Caktoni krye «Language-Team»**

Whether Weblate should manage the Language-Team header (this is a *GNU gettext* only feature right now).

### Përdor kujtesë përkthimesh të përbashkët

Whether to use shared translation memory, see *Kujtesë përkthimesh e përbashkët* for more details.

The default value can be changed by `DEFAULT_SHARED_TM`.

### Kontribuoni te kujtesë përkthimesh të përbashkët

Whether to contribute to shared translation memory, see *Kujtesë përkthimesh e përbashkët* for more details.

The default value can be changed by `DEFAULT_SHARED_TM`.

### Kontroll hyrjesh

Configure per project access control, see *Kontroll hyrjesh te projekti* for more details.

The default value can be changed by `DEFAULT_ACCESS_CONTROL`.

### Aktivizoni shqyrtime

Enable review workflow for translations, see *Shqyrtues enkas*.

### Aktivizo shqyrtime burimi

Enable review workflow for source strings, see *Shqyrtim vargjes burim*.

#### Shihni edhe:

report-source, *Komente*

### Aktivizoni hook-e

Whether unauthenticated *Hook-e njoftimesh* are to be used for this repository.

#### Shihni edhe:

*Kartelë gjuhe ndërmjetëse*, *Quality gateway for the source strings*, *Formate dygjuhësh dhe njëgjuhësh*, *Language definitions*

### Aliase gjuhe

Define language codes mapping when importing translations into Weblate. Use this when language codes are inconsistent in your repositories and you want to get a consistent view in Weblate or in case you want to use non-standard naming of your translation files.

The typical use case might be mapping American English to English: `en_US:en`

Multiple mappings to be separated by comma: `en_GB:en,en_US:en`

Using non standard code: `ia_FOO:ia`

---

**Ndihmëz:** The language codes are mapped when matching the translation files and the matches are case sensitive, so make sure you use the source language codes in same form as used in the filenames.

---

#### Shihni edhe:

*Shtim përkthimesh të reja*, *Kod gjuhe*, *Parsing language codes*

## 2.7.4 Component configuration

A component is a grouping of something for translation. You enter a VCS repository location and file mask for which files you want translated, and Weblate automatically fetches from this VCS, and finds all matching translatable files.

### Shihni edhe:

/devel/integration

You can find some examples of typical configurations in the *Formate të mbuluar kartelash*.

---

**Shënim:** It is recommended to keep translation components to a reasonable size - split the translation by anything that makes sense in your case (individual apps or add-ons, book chapters or websites).

Weblate easily handles translations with 10000s of strings, but it is harder to split work and coordinate among translators with such large translation components.

---

Should the language definition for a translation be missing, an empty definition is created and named as «cs\_CZ (generated)». You should adjust the definition and report this back to the Weblate authors, so that the missing languages can be included in next release.

The component contains all important parameters for working with the VCS, and for getting translations out of it:

### Emër përbërësi

Verbose component name, used to display the component name.

### Component slug

Component name suitable for URLs.

### Component project

*Project configuration* where the component belongs.

### Sistem kontrolli versionesh

VCS to use, see *Integrim kontrolli versioni* for details.

### Shihni edhe:

*Pushing changes from Weblate*

### Depo kodi burim

VCS repository used to pull changes.

### Shihni edhe:

See *Hyrje në depo* for more details on specifying URLs.

---

**Ndihmëz:** This can either be a real VCS URL or `weblate://project/component` indicating that the repository should be shared with another component. See *URL të brendshme Weblate* for more details.

---

### URI push për depon

Repository URL used for pushing. This setting is used only for *Git* and *Mercurial* and push support is turned off for these when this is empty.

For linked repositories, this is not used and setting from linked component applies.

#### Shihni edhe:

See *Hyrje në depo* for more details on how to specify a repository URL and *Pushing changes from Weblate* for more details on pushing changes from Weblate.

### Shfletues depoje

URL of repository browser used to display source files (location of used messages). When empty, no such links will be generated. You can use *Template markup*.

For example on GitHub, use something like: `https://github.com/WeblateOrg/hello/blob/{{branch}}/{{filename}}#L{{line}}`

In case your paths are relative to different folder (path contains `..`), you might want to strip leading directory by `parentdir` filter (see *Template markup*): `https://github.com/WeblateOrg/hello/blob/{{branch}}/{{filename|parentdir}}#L{{line}}`

### URL depoje të eksportuar

URL where changes made by Weblate are exported. This is important when *Përkthim në vazhdimësi* is not used, or when there is a need to manually merge changes. You can use *Git exporter* to automate this for Git repositories.

### Degë depoje

Which branch to checkout from the VCS, and where to look for translations.

For linked repositories, this is not used and setting from linked component applies.

### Degë push

Branch for pushing changes, leave empty to use *Degë depoje*.

For linked repositories, this is not used and setting from linked component applies.

---

**Shënim:** This is currently only supported for Git, GitLab and GitHub, it is ignored for other VCS integrations.

---

#### Shihni edhe:

*Pushing changes from Weblate*

## Maskë kartele

Mask of files to translate, including path. It should include one «\*» replacing language code (see *Language definitions* for info on how this is processed). In case your repository contains more than one translation file (e.g. more gettext domains), you need to create a component for each of them.

For example `po/* .po` or `locale/*/LC_MESSAGES/django.po`.

In case your filename contains special characters such as `[ , ]`, these need to be escaped as `[ [ ]` or `[ ] ]`.

### Shihni edhe:

*Formate dygjuhësh dhe njëgjuhësh, What does mean «There are more files for the single language (en)»?*

## Kartelë njëgjuhëshe gjuhe bazë

Base file containing string definitions for *Përbërës njëgjuhësh*.

### Shihni edhe:

*Formate dygjuhësh dhe njëgjuhësh, What does mean «There are more files for the single language (en)»?*

## Përpunoni kartelën bazë

Whether to allow editing the base file for *Përbërës njëgjuhësh*.

## Kartelë gjuhe ndërmjetëse

Intermediate language file for *Përbërës njëgjuhësh*. In most cases this is a translation file provided by developers and is used when creating actual source strings.

When set, the source strings are based on this file, but all other languages are based on *Kartelë njëgjuhëshe gjuhe bazë*. In case the string is not translated into the source language, translating to other languages is prohibited. This provides *Quality gateway for the source strings*.

### Shihni edhe:

*Quality gateway for the source strings, Formate dygjuhësh dhe njëgjuhësh, What does mean «There are more files for the single language (en)»?*

## Gjedhe për përkthime të reja

Base file used to generate new translations, e.g. `.pot` file with gettext.

---

**Ndihmëz:** In many monolingual formats Weblate starts with empty file by default. Use this in case you want to have all strings present with empty value when creating new translation.

---

### Shihni edhe:

adding-translation, *Shtim përkthimesh të reja, Shtim përkthimi të ri, Formate dygjuhësh dhe njëgjuhësh, What does mean «There are more files for the single language (en)»?*

### Format kartelash

Translation file format, see also *Formate të mbuluar kartelash*.

### Adresë njoftimi të metash në vargje burim

Email address used for reporting upstream bugs. This address will also receive notification about any source string comments made in Weblate.

### Lejo përhapje përkthimesh

You can turn off propagation of translations to this component from other components within same project. This really depends on what you are translating, sometimes it's desirable to have make use of a translation more than once.

It's usually a good idea to turn this off for monolingual translations, unless you are using the same IDs across the whole project.

Default value can be changed by `DEFAULT_TRANSLATION_PROPAGATION`.

#### Shihni edhe:

*Keeping translations same across components*

### Enable suggestions

Whether translation suggestions are accepted for this component.

### Votim sugjerimesh

Turns on vote casting for suggestions, see *Votim sugjerimesh*.

### Vetëprano sugjerime

Automatically accept voted suggestions, see *Votim sugjerimesh*.

### Flamurka përkthimi

Customization of quality checks and other Weblate behavior, see *Customizing behavior using flags*.

### Kontrolle me detyrim

List of checks which can not be ignored, see *Enforcing checks*.

---

**Shënim:** Enforcing the check does not automatically enable it, you still should enabled it using *Customizing behavior using flags* in *Flamurka përkthimi* or *Additional info on source strings*.

---

## Licencë përkthimi

License of the translation (does not need to be the same as the source code license).

## Marrëveshje kontribuesi

Marrëveshje përdoruesi që duhet miratuar përpara se një përdorues të mund të përkthejë këtë përbërës.

## Shtim përkthimi të ri

How to handle requests for creation of new languages. Available options:

### Lidhuni me mirëmbajtësit

User can select desired language and the project maintainers will receive a notification about this. It is up to them to add (or not) the language to the repository.

### Shpjegim të URL udhëzimeve përkthimi

User is presented a link to page which describes process of starting new translations. Use this in case more formal process is desired (for example forming a team of people before starting actual translation).

### Krijoni kartelë gjuhe të re

User can select language and Weblate automatically creates the file for it and translation can begin.

### Çaktivizo shtim përkthimesh të reja

There will be no option for user to start new translation.

---

**Ndihmëz:** The project admins can add new translations even if it is disabled here when it is possible (either *Gjedhe për përkthime të reja* or the file format supports starting from an empty file).

---

### Shihni edhe:

adding-translation, *Shtim përkthimesh të reja*

## Administrimi vargje

Të reja në versionin 4.5.

Configures whether users in Weblate will be allowed to add new strings and remove existing ones. Adjust this to match your localization workflow - how the new strings are supposed to be introduced.

For bilingual formats, the strings are typically extracted from the source code (for example by using `xgettext`) and adding new strings in Weblate should be disabled (they would be discarded next time you update the translation files). In Weblate you can manage strings for every translation and it does not enforce the strings in all translations to be consistent.

For monolingual formats, the strings are managed only on source language and are automatically added or removed in the translations. The strings appear in the translation files once they are translated.

### Shihni edhe:

*Formate dygjuhësh dhe njëgjuhësh*, adding-new-strings, `POST /api/translations/(string:project)/(string:component)/(string:language)/units/`

### Stil kodi gjuhe

Përshtatni kod gjuhe të përdorur për të prodhuar emrin e kartelës për përkthime të krijuar nga Weblate.

#### Shihni edhe:

*Shtim përkthimesh të reja, Kod gjuhe, Parsing language codes*

### Stil përzierjeje

You can configure how updates from the upstream repository are handled. The actual implementation depends on VCS, see *Integrim kontrolli versioni*.

#### Rebase

Rebases Weblate commits on top of upstream repository on update. This provides clean history without extra merge commits.

Rebasing can cause you trouble in case of complicated merges, so carefully consider whether or not you want to enable them.

You might need to enable force pushing by choosing *Git me “force push”* as *Sistem kontrolli versionesh*, especially when pushing to a different branch.

#### Përzieji

Upstream repository changes are merged into Weblate one. This setting utilizes fast-forward when possible. This is the safest way, but might produce a lot of merge commits.

#### Përzieje pa fast-forward

Upstream repository changes are merged into Weblate one with doing a merge commit every time (even when fast-forward would be possible). Every Weblate change will appear as a merge commit in Weblate repository.

Default value can be changed by *DEFAULT\_MERGE\_STYLE*.

### Commit, add, delete, merge, add-on, and merge request messages

Message used when committing a translation, see *Template markup*.

Default value can be changed by *DEFAULT\_ADD\_MESSAGE*, *DEFAULT\_ADDON\_MESSAGE*, *DEFAULT\_COMMIT\_MESSAGE*, *DEFAULT\_DELETE\_MESSAGE*, *DEFAULT\_MERGE\_MESSAGE*, *DEFAULT\_PULL\_MESSAGE*.

### Push on commit

Whether committed changes should be automatically pushed to the upstream repository. When enabled, the push is initiated once Weblate commits changes to its underlying repository (see *Lazy commits*). To actually enable pushing *Repository push URL* has to be configured as well.

### Moshë ndryshimesh për depozitim

Sets how old (in hours) changes have to be before they are committed by background task or the *commit\_pending* management command. All changes in a component are committed once there is at least one change older than this period.

Default value can be changed by *COMMIT\_PENDING\_HOURS*.

---

**Ndihmëz:** There are other situations where pending changes might be committed, see *Lazy commits*.

---



## Kyçe, në rast gabimesh

Locks the component (and linked components, see [URL të brendshme Weblate](#)) upon the first failed push or merge into its upstream repository, or pull from it. This avoids adding another conflicts, which would have to be resolved manually.

The component will be automatically unlocked once there are no repository errors left.

## Gjuhë burimi

Language used for source strings. Change this if you are translating from something else than English.

---

**Ndihmëz:** In case you are translating bilingual files from English, but want to be able to do fixes in the English translation as well, choose *English (Developer)* as a source language to avoid conflict between the name of the source language and the existing translation.

For monolingual translations, you can use intermediate translation in this case, see [Kartelë gjuhe ndërmjetëse](#).

---

## Filtër gjuhësh

Regular expression used to filter the translation when scanning for file mask. It can be used to limit the list of languages managed by Weblate.

---

**Shënim:** You need to list language codes as they appear in the filename.

---

Some examples of filtering:

Filter description	Shprehje e rregullt
Selected languages only	<code>^(cs de es)\$</code>
Exclude languages	<code>^(?! (it fr) )\$</code> .+\$
Filter two letter codes only	<code>^[.]+\$</code>
Exclude non language files	<code>^(?! (blank) )\$</code> .+\$
Include all files (default)	<code>^[^.] +\$</code>

## Shprehje e rregullt variantesh

Regular expression used to determine the variants of a string, see variants.

---

**Shënim:** Most of the fields can be edited by project owners or administrators, in the Weblate interface.

---

## Shihni edhe:

*Does Weblate support other VCSes than Git and Mercurial?*, alerts

### Përparësi

Përbërësit me përparësi më të lartë u ofrohen të parat përkthyesve.

Ndryshuar në versionin 4.15: This now also affects ordering of matched glossary terms.

### Restricted access

By default the component is visible to anybody who has access to the project, even if the person can not perform any changes in the component. This makes it easier to keep translation consistency within the project.

Restricting access at a component, or component-list level takes over access permission to a component, regardless of project-level permissions. You will have to grant access to it explicitly. This can be done through granting access to a new user group and putting users in it, or using the default *custom* or *private* access control groups.

The default value can be changed in `DEFAULT_RESTRICTED_COMPONENT`.

---

**Ndihmëz:** This applies to project admins as well — please make sure you will not loose access to the component after toggling the status.

---

### Ndaje te projekte

You can choose additional projects where the component will be visible. Useful for shared libraries which you use in several projects.

---

**Shënim:** Sharing a component doesn't change its access control. It only makes it visible when browsing other projects. Users still need access to the actual component to browse or translate it.

---

### Përdore si fjalorth

Të reja në versionin 4.5.

Allows using this component as a glossary. You can configure how it will be listed using *Ngjyrë fjalorthi*.

The glossary will be accessible in all projects defined by *Ndaje te projekte*.

It is recommended to enable *Administroni vargje* on glossaries in order to allow adding new words to them.

**Shihni edhe:**

*Fjalorth*

### Ngjyrë fjalorthi

Display color for a glossary used when showing word matches.

## 2.7.5 Template markup

Weblate uses simple markup language in several places where text rendering is needed. It is based on [The Django template language](#), so it can be quite powerful.

Currently it is used in:

- Commit message formatting, see *Component configuration*
- **Several add-ons**
  - *Pikasje përbërësish*
  - *Prodhues statistikash*
  - *Executing scripts from add-on*

There following variables are available in the component templates:

```
{{ language_code }}
    Kod gjuhe

{{ language_name }}
    Emër gjuhe

{{ component_name }}
    Emër përbërësi

{{ component_slug }}
    Component slug

{{ project_name }}
    Emër projekti

{{ project_slug }}
    Project slug

{{ url }}
    Translation URL

{{ filename }}
    Emër karteletë përkthimi

{{ stats }}
    Translation stats, this has further attributes, examples below.

{{ stats.all }}
    Total strings count

{{ stats.fuzzy }}
    Count of strings needing review

{{ stats.fuzzy_percent }}
    Percent of strings needing review

{{ stats.translated }}
    Translated strings count

{{ stats.translated_percent }}
    Translated strings percent

{{ stats.allchecks }}
    Number of strings with failing checks

{{ stats.allchecks_percent }}
    Percent of strings with failing checks

{{ author }}
    Author of current commit, available only in the commit scope.
```

`{{ addon_name }}`

Name of currently executed add-on, available only in the add-on commit message.

The following variables are available in the repository browser or editor templates:

`{{branch}}`

current branch

`{{line}}`

line in file

`{{filename}}`

filename, you can also strip leading parts using the `parentdir` filter, for example  
`{{filename|parentdir}}`

You can combine them with filters:

```
{{ component|title }}
```

You can use conditions:

```
{% if stats.translated_percent > 80 %}Well translated!{% endif %}
```

There is additional tag available for replacing characters:

```
{% replace component "-" " " %}
```

You can combine it with filters:

```
{% replace component|capfirst "-" " " %}
```

There are also additional filter to manipulate with filenames:

```
Directory of a file: {{ filename|dirname }}
File without extension: {{ filename|striptext }}
File in parent dir: {{ filename|parentdir }}
It can be used multiple times: {{ filename|parentdir|parentdir }}
```

...and other Django template features.

## 2.7.6 Importing speed

Fetching VCS repository and importing translations to Weblate can be a lengthy process, depending on size of your translations. Here are some tips:

### Optimize configuration

The default configuration is useful for testing and debugging Weblate, while for a production setup, you should do some adjustments. Many of them have quite a big impact on performance. Please check [Production setup](#) for more details, especially:

- Configure Celery for executing background tasks (see [Background tasks using Celery](#))
- *Aktivizoni përdorim fshehtine*
- *Përdorni një mekanizëm të fuqishëm baze të dhënash*
- *Disable debug mode*

## Check resource limits

If you are importing huge translations or repositories, you might be hit by resource limitations of your server.

- Check the amount of free memory, having translation files cached by the operating system will greatly improve performance.
- Disk operations might be bottleneck if there is a lot of strings to process—the disk is pushed by both Weblate and the database.
- Additional CPU cores might help improve performance of background tasks (see *Background tasks using Celery*).

## Disable unneeded checks

Some quality checks can be quite expensive, and if not needed, can save you some time during import if omitted. See *CHECK\_LIST* for info on configuration.

### 2.7.7 Automatic creation of components

In case your project has dozen of translation files (e.g. for different gettext domains, or parts of Android apps), you might want to import them automatically. This can either be achieved from the command-line by using *import\_project* or *import\_json*, or by installing the *Pikasje përbërësish* add-on.

To use the add-on, you first need to create a component for one translation file (choose the one that is the least likely to be renamed or removed in future), and install the add-on on this component.

For the management commands, you need to create a project which will contain all components and then run *import\_project* or *import\_json*.

**Shihni edhe:**

*Management commands, Pikasje përbërësish*

## 2.8 Language definitions

To present different translations properly, info about language name, text direction, plural definitions and language code is needed.

### 2.8.1 Built-in language definitions

Definitions for about 600 languages are included in Weblate and the list is extended in every release. Whenever Weblate is upgraded (more specifically whenever **weblate migrate** is executed, see *Generic upgrade instructions*) the database of languages is updated to include all language definitions shipped in Weblate.

This feature can be disabled using *UPDATE\_LANGUAGES*. You can also enforce updating the database to match Weblate built-in data using *setuplang*.

**Shihni edhe:**

*Extending built-in language definitions, Current language definitions*

## 2.8.2 Parsing language codes

While parsing translations, Weblate attempts to map language code (usually the ISO 639-1 one) from the *Maskë kartele* to any existing language object.

You can further adjust this mapping at project level by *Aliase gjuhe*.

If no exact match can be found, an attempt will be made to best fit it into an existing language. Following steps are tried:

- Case insensitive lookups.
- Normalizing underscores and dashes.
- Looking up built-in language aliases.
- Looking up by language name.
- Ignoring the default country code for a given language—choosing `cs` instead of `cs_CZ`.

Should that also fail, a new language definition will be created using the defaults (left to right text direction, one plural). The automatically created language with code `xx_XX` will be named as *xx\_XX (generated)*. You might want to change this in the admin interface later, (see *Changing language definitions*) and report it to the issue tracker (see *Dhënie ndihmese te Weblate*), so that the proper definition can be added to the upcoming Weblate release.

---

**Ndihmëz:** In case you see something unwanted as a language, you might want to adjust *Filtër gjuhësh* to ignore such file when parsing translations.

---

### Shihni edhe:

*Kod gjuhe, Shtim përkthimesh të reja*

## 2.8.3 Changing language definitions

You can change language definitions in the languages interface (`/languages/` URL).

While editing, make sure all fields are correct (especially plurals and text direction), otherwise translators will be unable to properly edit those translations.

## 2.8.4 Ambiguous language codes and macrolanguages

In many cases it is not a good idea to use macrolanguage code for a translation. The typical problematic case might be Kurdish language, which might be written in Arabic or Latin script, depending on actual variant. To get correct behavior in Weblate, it is recommended to use individual language codes only and avoid macrolanguages.

### Shihni edhe:

*Macrolanguages definition, List of macrolanguages*

## 2.8.5 Language definitions

Each language consists of following fields:

## Kod gjuhe

Code identifying the language. Weblate prefers two letter codes as defined by [ISO 639-1](#), but uses [ISO 639-2](#) or [ISO 639-3](#) codes for languages that do not have two letter code. It can also support extended codes as defined by [BCP 47](#).

### Shihni edhe:

*Parsing language codes, Shtim përkthimesh të reja*

## Emër gjuhe

Visible name of the language. The language names included in Weblate are also being localized depending on user interface language.

## Drejtim teksti

Determines whether language is written right to left or left to right. This property is autodetected correctly for most of the languages.

## Plural number

Number of plurals used in the language.

## Formulë shumësi

Gettext compatible plural formula used to determine which plural form is used for given count.

### Shihni edhe:

*Shumësa*, GNU gettext utilities: Plural forms, Language Plural Rules by the Unicode Consortium

## Numër folësish

Number of worldwide speakers of this language.

## 2.8.6 Shtim përkthimesh të reja

Ndryshuar në versionin 2.18: In versions prior to 2.18 the behaviour of adding new translations was file format specific.

Weblate can automatically start new translation for all of the file formats.

Some formats expect to start with an empty file and only translated strings to be included (for example *Burime vargjeshe Android*), while others expect to have all keys present (for example *GNU gettext*). The document-based formats (for example *Format OpenDocument*) start with a copy of the source document and all strings marked as needing editing. In some situations this really doesn't depend on the format, but rather on the framework you use to handle the translation (for example with *Kartela JSON*).

When you specify *Gjedhe për përkthime të reja* in *Component configuration*, Weblate will use this file to start new translations. Any exiting translations will be removed from the file when doing so.

When *Gjedhe për përkthime të reja* is empty and the file format supports it, an empty file is created where new strings will be added once they are translated.

The *Stil kodi gjuhe* allows you to customize language code used in generated filenames:

### Parazgjedhje e bazuar te formati i kartelave

Dependent on file format, for most of them POSIX is used.

**Në stil POSIX, me përdorim të nënvijës si ndarës**

Typically used by gettext and related tools, produces language codes like `pt_BR`.

**Në stil POSIX, me përdorim të nënvijës si ndarës, përfshi kod vendi**

POSIX style language code including the country code even when not necessary (for example `cs_CZ`).

**Në stil BCP, me përdorim të vijës në mes si ndarës**

Typically used on web platforms, produces language codes like `pt-BR`.

**Në stil BCP, me përdorim të vijës në mes si ndarës, përfshi kod vendi**

BCP style language code including the country code even when not necessary (for example `cs-CZ`).

**Në stil BCP, me përdorim të vijës në mes si ndarës, kode të dikurshëm gjuhësh**

Uses legacy codes for Chinese and BCP style notation.

**Në stil BCP, me përdorim të vijës në mes si ndarës, me të vogla**

BCP style notation, all in lower case (for example `cs-cz`).

**Në stil tejtëdhënash Apple App Store**

Style suitable for uploading metadata to Apple App Store.

**Në stil tejtëdhënash Google Play**

Style suitable for uploading metadata to Google Play Store.

**Në stil Android**

Only used in Android apps, produces language codes like `pt-rBR`.

**Stil Linux**

Locales as used by Linux, uses legacy codes for Chinese and POSIX style notation.

Additionally, any mappings defined in *Alias gjuhe* are applied in reverse.

---

**Shënim:** Weblate recognizes any of these when parsing translation files, the above settings only influences how new files are created.

---

**Shihni edhe:**

*Kod gjuhe, Alias gjuhe, Parsing language codes*

## 2.9 Përkthim në vazhdimësi

There is infrastructure in place so that your translation closely follows development. This way translators can work on translations the entire time, instead of working through huge amount of new text just prior to release.

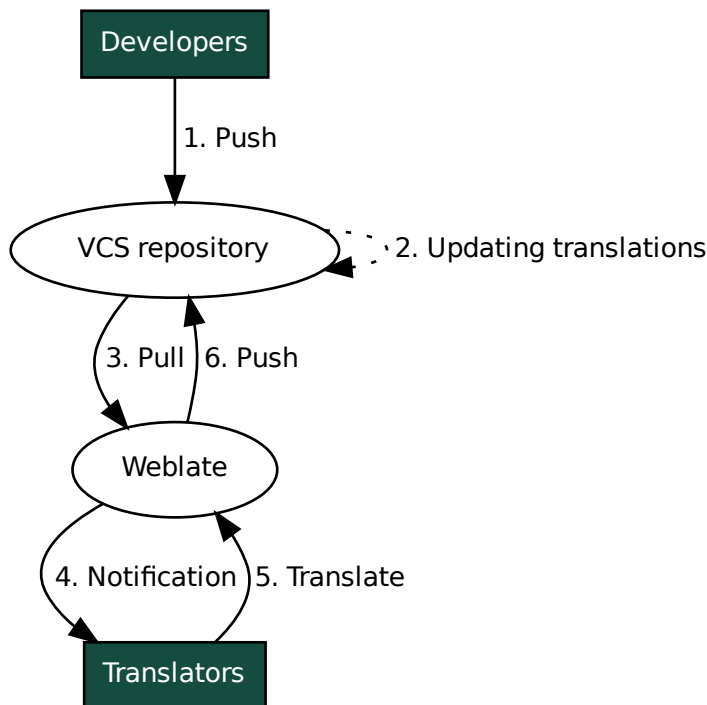
**Shihni edhe:**

`/dev/integration` describes basic ways to integrate your development with Weblate.

This is the process:

1. Developers make changes and push them to the VCS repository.
2. Optionally the translation files are updated (this depends on the file format, see *Why does Weblate still show old translation strings when I've updated the template?*).
3. Weblate pulls changes from the VCS repository, see *Përditësim deposh*.
4. Once Weblate detects changes in translations, translators are notified based on their subscription settings.
5. Translators submit translations using the Weblate web interface, or upload offline changes.
6. Once the translators are finished, Weblate commits the changes to the local repository (see *Lazy commits*) and pushes them back if it has permissions to do so (see *Pushing changes from Weblate*).





### 2.9.1 Përditësim deposh

You should set up some way of updating backend repositories from their source.

- Use *Hook-e njoftimesh* to integrate with most of common code hosting services:
  - *Automatically receiving changes from GitHub*
  - *Automatically receiving changes from GitLab*
  - *Automatically receiving changes from Bitbucket*
  - *Automatically receiving changes from Pagure*
  - *Automatically receiving changes from Azure Repos*
  - *Automatically receiving changes from Gitea Repos*
- Manually trigger update either in the repository management or using *Weblate's REST API* or *Klient Weblate*
- Enable *AUTO\_UPDATE* to automatically update all components on your Weblate instance
- Execute *updategit* (with selection of project or *--all* to update all)

Whenever Weblate updates the repository, the post-update addons will be triggered, see *Shtesa*.

### Shmangie përplasjesh përzierjeje

The merge conflicts from Weblate arise when same file was changed both in Weblate and outside it. There are two approaches to deal with that - avoid edits outside Weblate or integrate Weblate into your updating process, so that it flushes changes prior to updating the files outside Weblate.

The first approach is easy with monolingual files - you can add new strings within Weblate and leave whole editing of the files there. For bilingual files, there is usually some kind of message extraction process to generate translatable files from the source code. In some cases this can be split into two parts - one for the extraction generates template (for example gettext POT is generated using **xgettext**) and then further process merges it into actual translations (the gettext PO files are updated using **msgmerge**). You can perform the second step within Weblate and it will make sure that all pending changes are included prior to this operation.

The second approach can be achieved by using *Weblate's REST API* to force Weblate to push all pending changes and lock the translation while you are doing changes on your side.

The script for doing updates can look like this:

```
# Lock Weblate translation
wlc lock
# Push changes from Weblate to upstream repository
wlc push
# Pull changes from upstream repository to your local copy
git pull
# Update translation files, this example is for Django
./manage.py makemessages --keep-pot -a
git commit -m 'Locale updates' -- locale
# Push changes to upstream repository
git push
# Tell Weblate to pull changes (not needed if Weblate follows your repo
# automatically)
wlc pull
# Unlock translations
wlc unlock
```

If you have multiple components sharing same repository, you need to lock them all separately:

```
wlc lock foo/bar
wlc lock foo/baz
wlc lock foo/baj
```

---

**Shënim:** The example uses *Klient Weblate*, which needs configuration (API keys) to be able to control Weblate remotely. You can also achieve this using any HTTP client instead of wlc, e.g. curl, see *Weblate's REST API*.

---

#### Shihni edhe:

*Klient Weblate*

### Automatically receiving changes from GitHub

Weblate comes with native support for GitHub.

If you are using Hosted Weblate, the recommended approach is to install the *Weblate app*, that way you will get the correct setup without having to set much up. It can also be used for pushing changes back.

To receive notifications on every push to a GitHub repository, add the Weblate Webhook in the repository settings (*Webhooks*) as shown on the image below:

The screenshot shows the GitHub 'Add webhook' interface. On the left is a sidebar with navigation links: Options, Collaborators & teams, Branches, Webhooks (highlighted), Integrations & services, Deploy keys, and Alerts. The main content area is titled 'Webhooks / Add webhook'. It includes a description of webhooks, a 'Payload URL' field containing 'https://hosted.weblate.org/hooks/github/', a 'Content type' dropdown set to 'application/x-www-form-urlencoded', and a 'Secret' field. Below these is a checkbox for 'Disable SSL verification'. The 'Which events would you like to trigger this webhook?' section has three radio button options: 'Just the push event.' (selected), 'Send me everything.', and 'Let me select individual events.'. At the bottom, there is an 'Active' checkbox which is checked, with a note 'We will deliver event details when this hook is triggered.', and a green 'Add webhook' button.

For the payload URL, append `/hooks/github/` to your Weblate URL, for example for the Hosted Weblate service, this is `https://hosted.weblate.org/hooks/github/`.

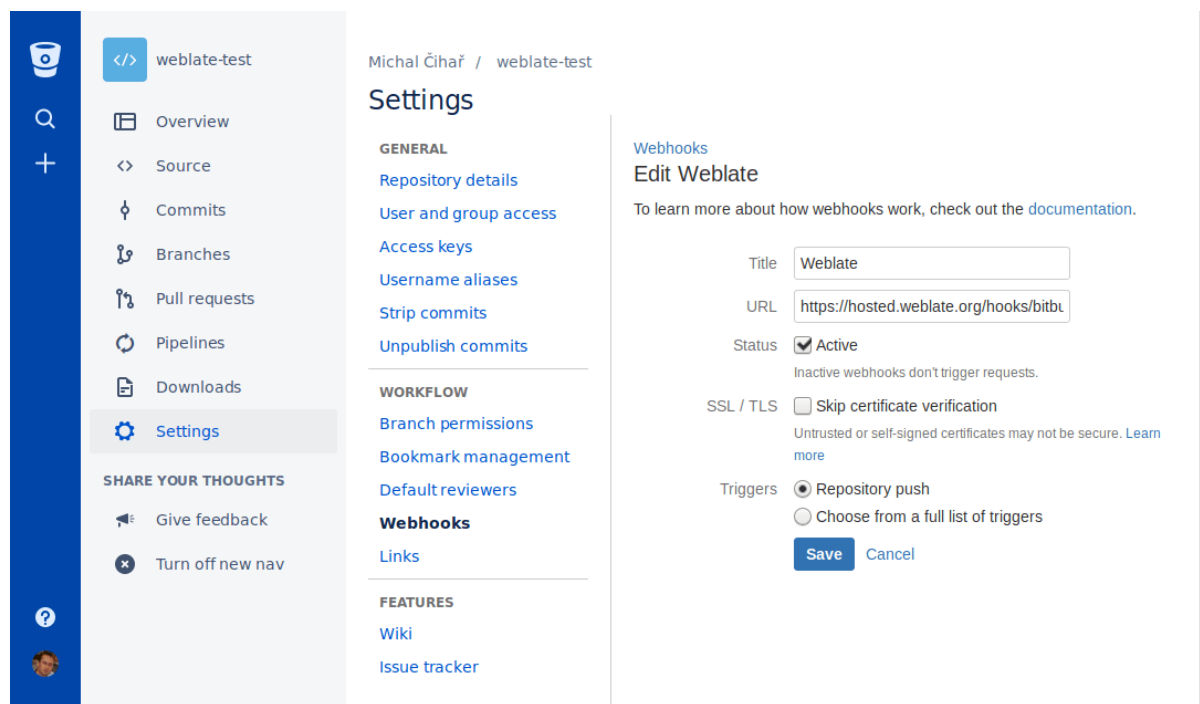
You can leave other values at default settings (Weblate can handle both content types and consumes just the *push* event).

#### Shihni edhe:

*POST /hooks/github/, Accessing repositories from Hosted Weblate*

### Automatically receiving changes from Bitbucket

Weblate has support for Bitbucket webhooks, add a webhook which triggers upon repository push, with destination to `/hooks/bitbucket/` URL on your Weblate installation (for example `https://hosted.weblate.org/hooks/bitbucket/`).

**Shihni edhe:**

*POST /hooks/bitbucket/, Accessing repositories from Hosted Weblate*

**Automatically receiving changes from GitLab**

Weblate has support for GitLab hooks, add a project webhook with destination to `/hooks/gitlab/` URL on your Weblate installation (for example `https://hosted.weblate.org/hooks/gitlab/`).

**Shihni edhe:**

*POST /hooks/gitlab/, Accessing repositories from Hosted Weblate*

**Automatically receiving changes from Pagure**

Të reja në versionin 3.3.

Weblate has support for Pagure hooks, add a webhook with destination to `/hooks/pagure/` URL on your Weblate installation (for example `https://hosted.weblate.org/hooks/pagure/`). This can be done in *Activate Web-hooks* under *Project options*:

The screenshot shows the Weblate interface for a project named 'nijel-test'. The top navigation bar includes 'Browse', 'Create', and a user profile icon. Below the project name, there are links for 'New Issue', 'Open PR', 'Fork', and 'Clone'. The main navigation tabs are 'Source', 'Issues', 'Pull Requests', 'Stats', and 'Settings' (which is active). On the left sidebar, under 'Project Settings', the 'Project Options' tab is selected. The 'Project Options' section contains various checkboxes for project configuration, such as 'Activate always merge', 'Activate disable non fast-forward merges', 'Activate Enforce signed-off commits in pull-request', 'Activate fedmsg notifications', 'Activate Issue tracker', 'Activate Issue tracker read only', 'Activate Issues default to private', 'Activate Minimum score to merge pull-request' (set to -1), 'Activate notify on commit flag', 'Activate notify on pull-request flag', 'Activate Only assignee can merge pull-request', 'Activate open metadata access to all', 'Activate project documentation', 'Activate pull request access only', 'Activate pull requests', and 'Activate stomp notifications'. Below these options, there is a section for 'Activate Web-hooks' with a text input field containing 'https://hosted.weblate.org/hooks/pagure/' and buttons for 'Update' and 'Test web-hook'. At the bottom, there is a 'Learn more about' section with links to 'Flags', 'Tracker read-only', 'Pull-request access only', 'Roadmap on Issue page', and 'fedmsg notifications'.

**Shihni edhe:**

*POST /hooks/pagure/, Accessing repositories from Hosted Weblate*

**Automatically receiving changes from Azure Repos**

Të reja në versionin 3.8.

Weblate has support for Azure Repos web hooks, add a webhook for *Code pushed* event with destination to `/hooks/azure/` URL on your Weblate installation (for example `https://hosted.weblate.org/hooks/azure/`). This can be done in *Service hooks* under *Project settings*.

**Shihni edhe:**

Web hooks in Azure DevOps manual, *POST /hooks/azure/, Accessing repositories from Hosted Weblate*

## Automatically receiving changes from Gitea Repos

Të reja në versionin 3.9.

Weblate has support for Gitea webhooks, add a *Gitea Webhook* for *Push events* event with destination to `/hooks/gitea/` URL on your Weblate installation (for example `https://hosted.weblate.org/hooks/gitea/`). This can be done in *Webhooks* under repository *Settings*.

**Shihni edhe:**

Webhooks in Gitea manual, *POST /hooks/gitea/*, *Accessing repositories from Hosted Weblate*

## Automatically receiving changes from Gitee Repos

Të reja në versionin 3.9.

Weblate has support for Gitee webhooks, add a *WebHook* for *Push* event with destination to `/hooks/gitee/` URL on your Weblate installation (for example `https://hosted.weblate.org/hooks/gitee/`). This can be done in *WebHooks* under repository *Management*.

**Shihni edhe:**

Webhooks in Gitee manual, *POST /hooks/gitee/*, *Accessing repositories from Hosted Weblate*

## Përditësim i automatizuar i përnatshëm i depove

Weblate automatically fetches remote repositories nightly to improve performance when merging changes later. You can optionally turn this into doing nightly merges as well, by enabling *AUTO\_UPDATE*.

## 2.9.2 Pushing changes from Weblate

Each translation component can have a push URL set up (see *URL push për depon*), and in that case Weblate will be able to push change to the remote repository. Weblate can be also be configured to automatically push changes on every commit (this is default, see *Push on commit*). If you do not want changes to be pushed automatically, you can do that manually under *Repository maintenance* or using API via *wlc push*.

The push options differ based on the *Integrim kontrolli versioni* used, more details are found in that chapter.

In case you do not want direct pushes by Weblate, there is support for *GitHub pull requests*, *GitLab merge requests*, *Gitea pull requests*, *Pagure merge requests* pull requests or *Gerrit* reviews, you can activate these by choosing *GitHub*, *GitLab*, *Gitea*, *Gerrit* or *Pagure* as *Sistem kontrolli versionesh* in *Component configuration*.

Overall, following options are available with Git, GitHub and GitLab:

Ujdisje e dëshiruar	Sistem kontrolli versionesh	URI push për depon	Degë push
No push	<i>Git</i>	<i>empty</i>	<i>empty</i>
Push directly	<i>Git</i>	URL SSH	<i>empty</i>
Push to separate branch	<i>Git</i>	URL SSH	Emër dege
GitHub pull request from fork	<i>GitHub pull requests</i>	<i>empty</i>	<i>empty</i>
GitHub pull request from branch	<i>GitHub pull requests</i>	URL SSH <sup>1</sup>	Emër dege
GitLab merge request from fork	<i>GitLab merge requests</i>	<i>empty</i>	<i>empty</i>
GitLab merge request from branch	<i>GitLab merge requests</i>	URL SSH <sup>1</sup>	Emër dege
Gitea merge request from fork	<i>Gitea pull requests</i>	<i>empty</i>	<i>empty</i>
Gitea merge request from branch	<i>Gitea pull requests</i>	URL SSH <sup>1</sup>	Emër dege
Pagure merge request from fork	<i>Pagure merge requests</i>	<i>empty</i>	<i>empty</i>
Pagure merge request from branch	<i>Pagure merge requests</i>	URL SSH <sup>1</sup>	Emër dege

<sup>1</sup> Can be empty in case *Depo kodit burim* supports pushing.

**Shënim:** You can also enable automatic pushing of changes after Weblate commits, this can be done in [Push on commit](#).

#### Shihni edhe:

See [Hyrje në depo](#) for setting up SSH keys, and [Lazy commits](#) for info about when Weblate decides to commit changes.

#### Degë të mbrojtura

If you are using Weblate on protected branch, you can configure it to use pull requests and perform actual review on the translations (what might be problematic for languages you do not know). An alternative approach is to waive this limitation for the Weblate push user.

For example on GitHub this can be done in the repository configuration:

☒ **Require pull request reviews before merging**  
When enabled, all commits must be made to a non-protected branch and submitted via a pull request with the required number of approving reviews and no changes requested before it can be merged into a branch that matches this rule.

Required approving reviews: 1 ▾



☐ **Dismiss stale pull request approvals when new commits are pushed**  
New reviewable commits pushed to a matching branch will dismiss pull request review approvals.

☐ **Require review from Code Owners**  
Require an approved review in pull requests including files with a designated code owner.

☒ **Restrict who can dismiss pull request reviews**  
Specify people or teams allowed to dismiss pull request reviews.

🔍 Search for people or teams

**People and teams that can dismiss reviews.**

-  **Organization and repository administrators**  
These members can always dismiss.
-  **weblate**  
Weblate push user ×

### 2.9.3 Ndërveprim me të tjerët

Weblate makes it easy to interact with others using its API.

#### Shihni edhe:

[Weblate's REST API](#)

## 2.9.4 Lazy commits

The behaviour of Weblate is to group commits from the same author into one commit if possible. This greatly reduces the number of commits, however you might need to explicitly tell it to do the commits in case you want to get the VCS repository in sync, e.g. for merge (this is by default allowed for the *Managers* group, see *List of privileges and built-in roles*).

The changes in this mode are committed once any of the following conditions are fulfilled:

- Somebody else changes an already changed string.
- A merge from upstream occurs.
- An explicit commit is requested.
- A file download is requested.
- Change is older than period defined as *Moshë ndryshimesh për depozitim* on *Component configuration*.

---

**Ndihmëz:** Commits are created for every component. So in case you have many components you will still see lot of commits. You might utilize *Kryej «squash» për depozitime Git* add-on in that case.

---

If you want to commit changes more frequently and without checking of age, you can schedule a regular task to perform a commit. This can be done using *Periodic Tasks* in *Ndërfaqe përgjegjësi Django*. First create desired *Interval* (for example 120 seconds). Then add new periodic task and choose `weblate.trans.tasks.commit_pending` as *Task* with `{"hours": 0}` as *Keyword Arguments* and desired interval.

## 2.9.5 Processing repository with scripts

The way to customize how Weblate interacts with the repository is *Shtesa*. Consult *Executing scripts from add-on* for info on how to execute external scripts through add-ons.

## 2.9.6 Keeping translations same across components

Once you have multiple translation components, you might want to ensure that the same strings have same translation. This can be achieved at several levels.

### Përhapje përkthimesh

With *Lejo përhapje përkthimesh* enabled (what is the default, see *Component configuration*), all new translations are automatically done in all components with matching strings. Such translations are properly credited to currently translating user in all components.

---

**Shënim:** The translation propagation requires the key to be match for monolingual translation formats, so keep that in mind when creating translation keys.

---



## Consistency check

The *Jo i njëtrajtshëm* check fires whenever the strings are different. You can utilize this to review such differences manually and choose the right translation.

## Përkthim i automatizuar

Automatic translation based on different components can be way to synchronize the translations across components. You can either trigger it manually (see *Përkthim i automatizuar*) or make it run automatically on repository update using add-on (see *Përkthim i automatizuar*).

## 2.10 Licencim përkthimesh

You can specify which license translations are contributed under. This is especially important to do if translations are open to the public, to stipulate what they can be used for.

You should specify *Component configuration* license info. You should avoid requiring a contributor license agreement, though it is possible.

### 2.10.1 Të dhëna licence

Upon specifying license info (license name and URL), this info is shown in the translation info section of the respective *Component configuration*.

Usually this is best place to post licensing info if no explicit consent is required. If your project or translation is not libre you most probably need prior consent.

### 2.10.2 Marrëveshje kontribuesi

If you specify a contributor license agreement, only users who have agreed to it will be able to contribute. This is a clearly visible step when accessing the translation:

The screenshot shows the Weblate web interface for a project named "Language names". At the top, there's a navigation bar with "Weblate", "Dashboard", "Projects", "Languages", and "Checks". Below the navigation bar, a message states: "Contribution to this translation requires you to agree with a contributor agreement." with a "View contributor agreement" button. The main content area shows a table of languages with their translation progress. The table has columns: Language, Translated, Unfinished, Unfinished words, Unfinished characters, Checks, Suggestions, and Comments. The languages listed are Czech, Hebrew, Hungarian, and English. Czech and Hebrew are 100% translated. Hungarian is 81% translated with 4 unfinished words and 5 unfinished characters. English is 100% translated. Below the table, there is a "Start new translation" button. At the bottom, there is a footer with "Powered by Weblate 4.16" and links to "About Weblate", "Legal", "Contact", "Documentation", and "Donate to Weblate".

Language	Translated	Unfinished	Unfinished words	Unfinished characters	Checks	Suggestions	Comments
Czech 🇨🇪 GPL-3.0	100%	0	0	0	0	0	0
Hebrew 🇮🇱 GPL-3.0	100%	0	0	0	0	0	0
Hungarian 🇭🇺 GPL-3.0	81%	4	5	32	0	0	0
English 🇬🇧 GPL-3.0	100%	0	0	0	0	0	0

Start new translation

Powered by Weblate 4.16 About Weblate Legal Contact Documentation Donate to Weblate

The entered text is formatted into paragraphs and external links can be included. HTML markup can not be used.

## 2.10.3 Licenca përdoruesi

Any user can review all translation licenses of all public projects on the instance from their profile:

**Licenses**

Please pay attention to the licensing info, as this specifies how translations can be used.

By registering you agree to use your name and e-mail in the commits, and provide your contribution under the license defined by each localization project.

You have agreed to the following as a contributor:

- [WeblateOrg/Language names](#)

**Licenses for individual translations**

GNU General Public License v3.0 or later [GPL-3.0](#)

[WeblateOrg/WeblateOrg](#) [WeblateOrg/Djangojs](#) [WeblateOrg/Django](#) [WeblateOrg/Language names](#)

MIT License [MIT](#)

[WeblateOrg/Android](#)

Powered by Weblate 4.16 [About Weblate](#) [Legal](#) [Contact](#) [Documentation](#) [Donate to Weblate](#)

## 2.11 Procesi i përkthimit

### 2.11.1 Votim sugjerimesh

Everyone can add suggestions by default, to be accepted by signed in users. Suggestion voting can be used to make use of a string when more than one signed-in user agrees, by setting up the *Component configuration* with *Suggestion voting* to turn on voting, and *Autoaccept suggestions* to set a threshold for accepted suggestions (this includes a vote from the user making the suggestion if it is cast).

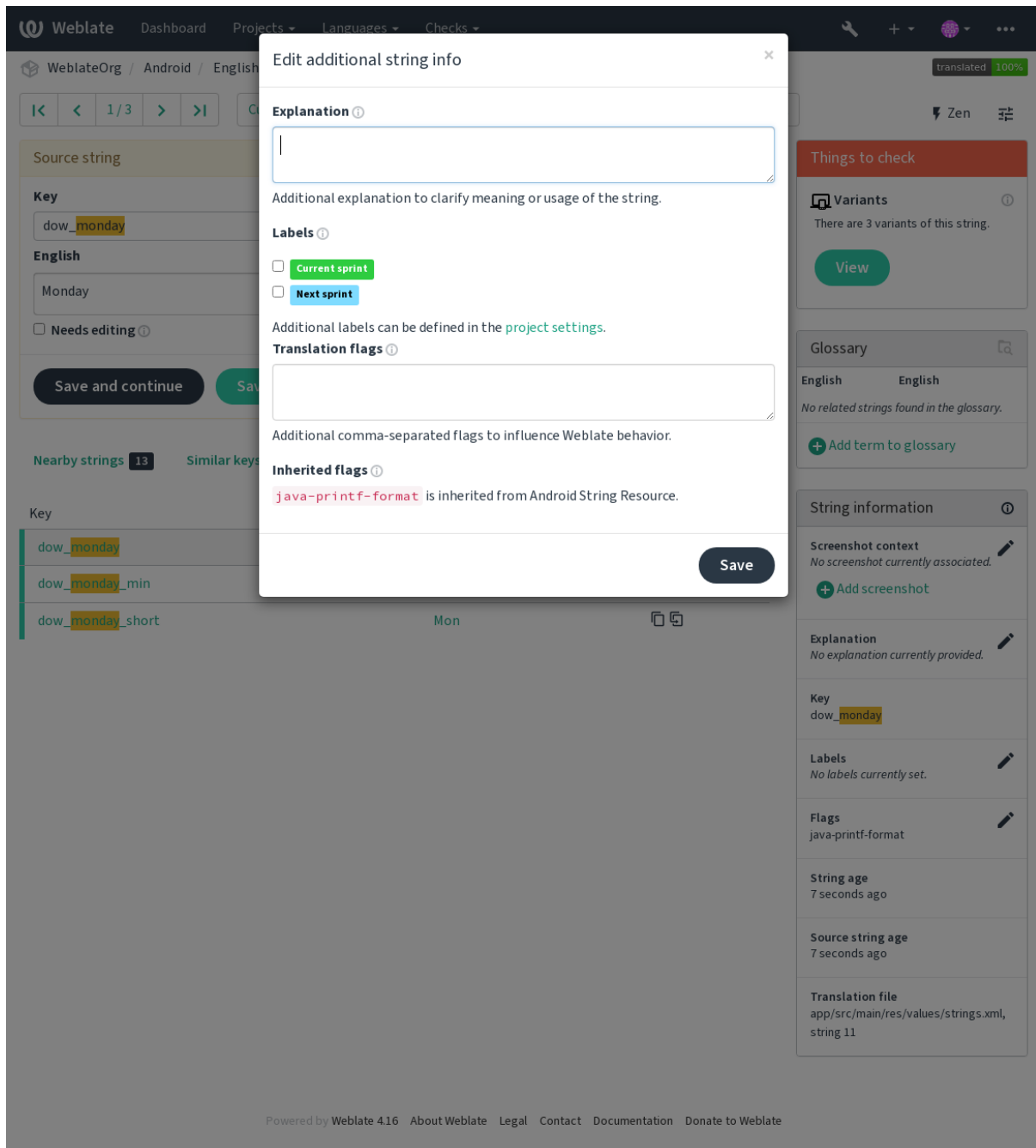
**Shënim:** Once automatic acceptance is set up, normal users lose the privilege to directly save translations or accept suggestions. This can be overridden with the *Edit string when suggestions are enforced permission*.

You can combine these with *access control* into one of the following setups:

- Users suggest and vote for suggestions and a limited group controls what is accepted. - Turn on voting. - Turn off automatic acceptance. - Don't let users save translations.
- Users suggest and vote for suggestions with automatic acceptance once the defined number of them agree. - Turn on voting. - Set the desired number of votes for automatic acceptance.
- Optional voting for suggestions. (Can optionally be used by users when they are unsure about a translation by making multiple suggestions.) - Only turn on voting.

## 2.11.2 Additional info on source strings

Enhance the translation process by adding additional info to the strings including explanations, string priorities, check flags and visual context. Some of that info may be extracted from the translation files and some may be added by editing the additional string info:



Access this directly from the translation interface by clicking the «Edit» icon next to *Screenshot context* or *Flags*.

[Dashboard](#) / 
 [Proj.](#) > 
 Languages > 
 Checks > 
 WeblateOrg / Django / Czech / Translate

Translated 99%

<

>

11 / 26

All strings ▾

Position and priority ▾

Zen

Translation

**Explanation**

Help text for automatic translation tool

English

Automatic translation via machine translation uses active machine translation engines to get the best possible translations and applies them in this project.

Czech

Automatický překlad prostřednictvím strojového překladač používá aktivní enginy strojového překladač pro získání nejlepších možných překladů a použije je na tento projekt.

☐ Needs editing ⓘ

169 / 1570 157

Save and continue

Save and stay

Suggest

Skip

Nearby strings 26 Comments Automatic suggestions Other languages 4 History

Context	English	Czech	Actions
	Files	Soubory	
	Automatic translation	Automatický překlad	
	Add new translation string	Add new translation string	
	Translation status	Stav překladu	
	<b>Singular</b> %(count)s word <b>Plural</b> %(count)s words	<b>One</b> %(count)s slovo <b>Few</b> %(count)s slova <b>Many</b> %(count)s slov	
	Other components	Další součásti	
	Translation file	Soubor s překladem	
	Download	Stáhnout	
	Browse all translation changes	Procházet všechny změny v překladu.	
	Automatic translation takes existing translations in this project and applies them to the current component. It can be used to push translations to a different branch, to fix inconsistent translations or to translate a new component using translation memory.	Automatický překlad použije stávající překlady v projektu na tuto součást. Může být užitečný pro sloučení překladů z jiné větve, opravu nekonzistentních překladů nebo překlad nové součásti pomocí překladové paměti.	
	You can add new translation string here, it will automatically appear in all translations.	Zde můžete přidat nový řetězec k překladu, automaticky se objeví ve všech jazycích.	
	The uploaded file will be merged with the current translation. In case you want to overwrite already translated strings, don't forget to enable it.	Nahráný soubor bude sloučen se stávajícími překlady. Pokud chcete přepsat již přeložené řetězce, nezapomeňte to povolit.	
	The uploaded file will be merged with the current translation.	Nahráný soubor bude sloučen se stávajícími překlady.	
	The fulltext search might not work properly as the fulltext index for this translation is not yet up to date.	Fulltextové vyhledávání nemusí fungovat správně, protože fulltextový index pro tento překlad ještě není plně zpracován.	
	Review	Kontrola	
	Review translations touched by other users.	Zkontrolovat překlady od ostatních uživatelů.	
	Start review	Začít kontrolu	
	Percent	Procenta	
	Total	Celkem	
	Failing check	Neúspěšných kontrol	
	Last activity	Poslední aktivity	
	Last change	Poslední změna	
	Last author	Poslední autor	
Question for a mathematics-based CAPTCHA, the %s is an arithmetic problem	What is %s?	Kolik to je?	
	The string uses three dots (...) instead of an ellipsis character (...)		

Glossary

English Czech

machine translation strojový překlad weblate.org

project projekt weblate.org

+ Add term to glossary

String information ⓘ

**Screenshot context**

No screenshot currently associated.

+ Add screenshot

**Explanation**

Help text for automatic translation tool

**Labels**

No labels currently set.

**Flags**

No flags currently set.

**Source string location**

weblate/templates/translation.html#212

**String age**

2 seconds ago

**Source string age**

2 seconds ago

**Translation file**

weblate/locale/cs/LC\_MESSAGES/django.po, string 11

## Strings prioritization

Të reja në versionin 2.0.

String priority can be changed to offer higher priority strings for translation earlier by using the `priority` flag.

---

**Ndihmëz:** This can be used to order the flow of translation in a logical manner.

---

### Shihni edhe:

*Kontrolle cilësie*

## Flamurka përkthimi

Të reja në versionin 2.4.

Ndryshuar në versionin 3.3: Previously called *Quality checks flags*, it no longer configures only checks.

Customization of quality checks and other Weblate behavior, see *Customizing behavior using flags*.

The string flags are also inherited from the *Flamurka përkthimi* at *Component configuration* and flags from the translation file (see *Formate të mbuluar kartelash*).

### Shihni edhe:

*Kontrolle cilësie*, *Customizing behavior using flags*

## Shpjegim

Ndryshuar në versionin 4.1: In previous versions this has been called *Extra context*.

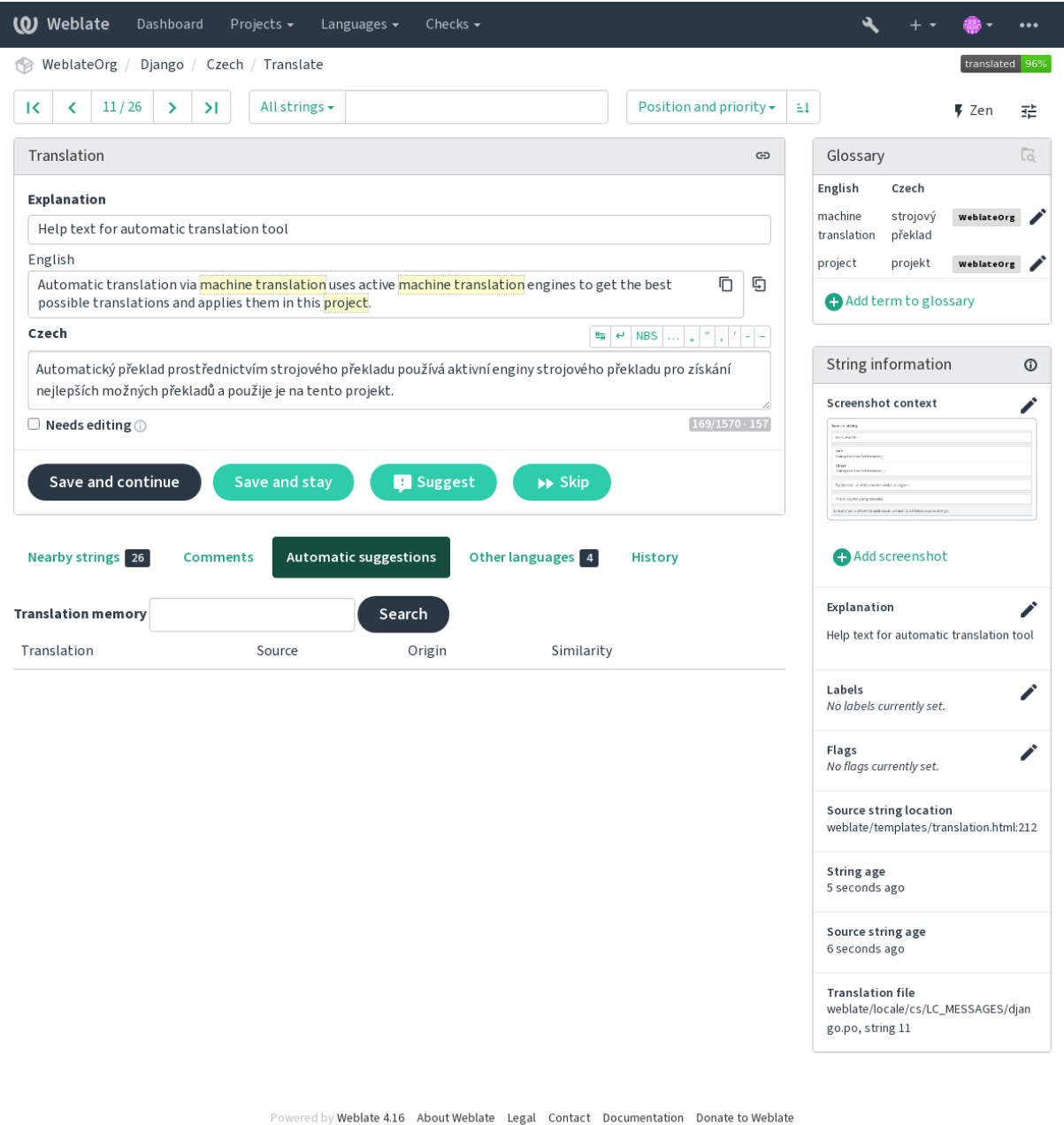
Use the explanation to clarify scope or usage of the translation. You can use Markdown to include links and other markup.

## Visual context for strings

Të reja në versionin 2.9.

You can upload a screenshot showing a given source string in use within your program. This helps translators understand where it is used, and how it should be translated.

The uploaded screenshot is shown in the translation context sidebar:



In addition to *Additional info on source strings*, screenshots have a separate management interface under the *Tools* menu. Upload screenshots, assign them to source strings manually, or use optical character recognition to do so. Once a screenshot is uploaded, this interface handles management and source string association:

Webate

Dashboard

Projects

Languages

Checks

WebateOrg / Django / Screenshots / Automatic translation

Screenshot has been uploaded, you can now assign it to source strings.

Assigned source strings

English	Location	Assigned screenshots	Actions
No matching strings found.			
Screenshot is shown to add visual context for all listed source strings.			

Assign source strings

English	Location	Assigned screenshots	Actions
No matching strings found.			

Source string search

Search

Automatically recognize

Image

Source string

Hello, world!↵

One  
Orangutan has %d banana.↵

Other  
Orangutan has %d bananas.↵

Try Weblate at <http://demo.weblate.org/>!↵

Thank you for using Weblate.

Screenshot is shown to add visual context for all listed source strings.

Edit screenshot

Screenshot name

Automatic translation

Image

Currently: screenshots/screenshot.png

Change:

Choose File

No file chosen

Upload JPEG or PNG images up to 2000x2000 pixels.

Save

Screenshot details

Created	now
Uploaded by	testuser
Language	English

Delete screenshot

Deleting screenshot will remove it from all associated source strings.

Delete

## 2.12 Checks and fixups

### 2.12.1 Custom automatic fixups

You can also implement your own automatic fixup in addition to the standard ones and include them in `AUTOFIX_LIST`.

The automatic fixes are powerful, but can also cause damage; be careful when writing one.

For example, the following automatic fixup would replace every occurrence of the string `foo` in a translation with `bar`:

```
# Copyright © Michal Čihař <michal@weblate.org>
#
# SPDX-License-Identifier: GPL-3.0-or-later

from django.utils.translation import gettext_lazy as _

from weblate.trans.autofixes.base import AutoFix

class ReplaceFooWithBar(AutoFix):
    """Replace foo with bar."""

    name = _("Foobar")

    def fix_single_target(self, target, source, unit):
        if "foo" in target:
            return target.replace("foo", "bar"), True
        return target, False
```

To install custom checks, provide a fully-qualified path to the Python class in the `AUTOFIX_LIST`, see *Custom quality checks, add-ons and auto-fixes*.

### 2.12.2 Customizing behavior using flags

You can fine-tune the Weblate behavior by using flags. This can be done on the source string level (see *Additional info on source strings*), or in the *Component configuration (Flamurka përkthimi)*. Some file formats also allow to specify flags directly in the format (see *Formate të mbuluar kartelash*).

The flags are comma-separated, the parameters are separated with colon. You can use quotes to include whitespace or special chars in the string. For example:

```
placeholders:"special:value":"other value", regex:.*
```

Both single and double quotes are accepted, special characters are being escaped using backslash:

```
placeholders:"quoted \"string\"":'single \'quoted\''
```

Here is a list of flags currently accepted:

#### **rst-text**

Treat a text as an reStructuredText document, affects *Përkthim i pandryshuar*.

#### **dos-eol**

Uses DOS end-of-line markers instead of Unix ones (`\r\n` instead of `\n`).

#### **read-only**

The string is read-only and should not be edited in Weblate, see *Vargje vetëm për lexim*.



**priority:N**

Priority of the string. Higher priority strings are presented first for translation. The default priority is 100, the higher priority a string has, the earlier it is offered for translation.

**max-length:N**

Limit the maximal length for a string to N characters, see *Gjatësi maksimum e përkthimit*.

**xml-text**

Treat text as XML document, affects *Sintaksë XML* and *Markup XML*.

**font-family:NAME**

Define font-family for rendering checks, see *Administrim shkronjash*.

**font-weight:WEIGHT**

Define font-weight for rendering checks, see *Administrim shkronjash*.

**font-size:SIZE**

Define font-size for rendering checks, see *Administrim shkronjash*.

**font-spacing:SPACING**

Define letter spacing for rendering checks, see *Administrim shkronjash*.

**icu-flags:FLAGS**

Define flags for customizing the behavior of the *ICU MessageFormat* quality check.

**icu-tag-prefix:PREFIX**

Set a required prefix for XML tags for the *ICU MessageFormat* quality check.

**placeholders:NAME:NAME2:...**

Placeholder strings expected in translation, see *Vendmbajtëse*.

**replacements:FROM:TO:FROM2:TO2...**

Replacements to perform when checking resulting text parameters (for example in *Madhësi maksimum e përkthimit* or *Gjatësi maksimum e përkthimit*). The typical use case for this is to expand placeables to ensure that the text fits even with long values, for example: `replacements:%s:"John Doe"`.

**variants:SOURCE**

Mark this string as a variant of string with matching source. See variants.

**regex:REGEX**

Shprehje e rregullt kundrejt të cilës duhen kërkuar përputhje te kartela përkthimi, shihni *Shprehje e rregullt*.

**forbidden**

Indicates forbidden translation in a glossary, see *Forbidden translations*.

**strict-same**

Make «Unchanged translation» avoid using built-in words blacklist, see *Përkthim i pandryshuar*.

**check-glossary**

Enable the *S'ndjek fjalorthin* quality check.

**angularjs-format**

Enable the *Varg ndërshtënie AngularJS* quality check.

**c-format**

Enable the *Format C* quality check.

**c-sharp-format**

Enable the *Format C#* quality check.

**es-format**

Enable the *ECMAScript template literals* quality check.

**i18next-interpolation**

Enable the *Ndërshtënie i18next* quality check.

**icu-message-format**

Enable the *ICU MessageFormat* quality check.

### **java-printf-format**

Enable the *Format Java* quality check.

### **java-format**

Enable the *Java MessageFormat* quality check.

### **javascript-format**

Enable the *Format JavaScript* quality check.

### **lua-format**

Enable the *Format Lua* quality check.

### **object-pascal-format**

Enable the *Format Objektesh Pascal* quality check.

### **percent-placeholders**

Enable the *Vendmbajtëse përqindjeje* quality check.

### **perl-format**

Enable the *Format Perl* quality check.

### **php-format**

Enable the *Format PHP* quality check.

### **python-brace-format**

Enable the *Format kllapash Python* quality check.

### **python-format**

Enable the *Format Python* quality check.

### **qt-format**

Enable the *Format Qt* quality check.

### **qt-plural-format**

Enable the *Format shumësi Qt* quality check.

### **ruby-format**

Enable the *Format Ruby* quality check.

### **scheme-format**

Enable the *Format Schema* quality check.

### **vue-format**

Enable the *Formatim i18n Vue* quality check.

### **md-text**

Treat text as a Markdown document. Enable *Lidhje Markdown*, *Referenca Markdown*, and *Sintaksë Markdown* quality checks.

### **case-insensitive**

Adjust checks behavior to be case-insensitive. Currently affects only *Vendmbajtëse* quality check.

### **safe-html**

Enable the *HTML jo e parrezik* quality check.

### **url**

The string should consist of only a URL. Enable the *URL* quality check.

### **ignore-all-checks**

Ignore all quality checks.

### **ignore-bbcode**

Skip the *Markup BBCode* quality check.

### **ignore-duplicate**

Skip the *Fjalë të njëpasnjëshme të përsëdytura* quality check.

### **ignore-check-glossary**

Skip the *S'ndjek fjalorthin* quality check.

**ignore-double-space**

Skip the *Hapësirë dyshe* quality check.

**ignore-angularjs-format**

Skip the *Varg ndërshtënie AngularJS* quality check.

**ignore-c-format**

Skip the *Format C* quality check.

**ignore-c-sharp-format**

Skip the *Format C#* quality check.

**ignore-es-format**

Skip the *ECMAScript template literals* quality check.

**ignore-i18next-interpolation**

Skip the *Ndërshtënie i18next* quality check.

**ignore-icu-message-format**

Skip the *ICU MessageFormat* quality check.

**ignore-java-format**

Skip the *Java MessageFormat* quality check.

**ignore-java-printf-format**

Skip the *Format Java* quality check.

**ignore-javascript-format**

Skip the *Format JavaScript* quality check.

**ignore-lua-format**

Skip the *Format Lua* quality check.

**ignore-object-pascal-format**

Skip the *Format Objektesh Pascal* quality check.

**ignore-percent-placeholders**

Skip the *Vendmbajtëse përqindjeje* quality check.

**ignore-perl-format**

Skip the *Format Perl* quality check.

**ignore-php-format**

Skip the *Format PHP* quality check.

**ignore-python-brace-format**

Skip the *Format kllapash Python* quality check.

**ignore-python-format**

Skip the *Format Python* quality check.

**ignore-qt-format**

Skip the *Format Qt* quality check.

**ignore-qt-plural-format**

Skip the *Format shumësi Qt* quality check.

**ignore-ruby-format**

Skip the *Format Ruby* quality check.

**ignore-scheme-format**

Skip the *Format Schema* quality check.

**ignore-vue-format**

Skip the *Formatim i18n Vue* quality check.

**ignore-translated**

Skip the *Është përkthyer* quality check.

**ignore-inconsistent**

Skip the *Jo i njëtrajtrashëm* quality check.

**ignore-kashida**

Skip the *Është përdorur shkronjë Kashida* quality check.

**ignore-md-link**

Skip the *Lidhje Markdown* quality check.

**ignore-md-reflink**

Skip the *Referenca Markdown* quality check.

**ignore-md-syntax**

Skip the *Sintaksë Markdown* quality check.

**ignore-max-length**

Skip the *Gjatësi maksimum e përkthimit* quality check.

**ignore-max-size**

Skip the *Madhësi maksimum e përkthimit* quality check.

**ignore-escaped-newline**

Skip the *Mospërputhje n* quality check.

**ignore-end-colon**

Skip the *Mospërputhje dy pikash* quality check.

**ignore-end-ellipsis**

Skip the *Mospërputhje tre pikash* quality check.

**ignore-end-exclamation**

Skip the *Mospërputhje pikëçuditjesh* quality check.

**ignore-end-stop**

Skip the *Mospërputhje pike* quality check.

**ignore-end-question**

Skip the *Mospërputhje pikëpyetjesh* quality check.

**ignore-end-semicolon**

Skip the *Mospërputhje pikëpresjesh* quality check.

**ignore-newline-count**

Skip the *Mospërputhje ndërprerjesh rreshti* quality check.

**ignore-plurals**

Skip the *Mungon shumës* quality check.

**ignore-placeholders**

Skip the *Vendmbajtëse* quality check.

**ignore-punctuation-spacing**

Skip the *Hapësirë pikësimit* quality check.

**ignore-regex**

Skip the *Shprehje e rregullt* quality check.

**ignore-same-plurals**

Skip the *Shumës i njëjtë* quality check.

**ignore-begin-newline**

Skip the *Shenjë rresht i ri në fillim* quality check.

**ignore-begin-space**

Skip the *Hapësira fillimi* quality check.

**ignore-end-newline**

Skip the *Shenjë rresht i ri në fund* quality check.

**ignore-end-space**

Skip the *Hapësirë në fund* quality check.

**ignore-same**

Skip the *Përkthim i pandryshuar* quality check.

**ignore-safe-html**

Skip the *HTML jo e parrezik* quality check.

**ignore-url**

Skip the *URL* quality check.

**ignore-xml-tags**

Skip the *Markup XML* quality check.

**ignore-xml-invalid**

Skip the *Sintaksë XML* quality check.

**ignore-zero-width-space**

Skip the *Hapësirë me gjerësi zero* quality check.

**ignore-ellipsis**

Skip the *Tre pika* quality check.

**ignore-icu-message-format-syntax**

Skip the *Sintaksë ICU MessageFormat* quality check.

**ignore-long-untranslated**

Skip the *I papërkthyer prej kohësh* quality check.

**ignore-multiple-failures**

Skip the *Dështime të shumta kontrollesh* quality check.

**ignore-unnamed-format**

Skip the *Ndryshore të shumta të paemërtuara* quality check.

**ignore-optional-plural**

Skip the *Pa forma shumësi* quality check.

---

**Shënim:** Generally the rule is named `ignore-*` for any check, using its identifier, so you can use this even for your custom checks.

---

These flags are understood both in *Component configuration* settings, per source string settings and in the translation file itself (for example in GNU gettext).

## 2.12.3 Enforcing checks

Të reja në versionin 3.11.

You can configure a list of checks which can not be ignored by setting *Kontrolle me detyrim* in *Component configuration*. Each listed check can not be dismissed in the user interface and any string failing this check is marked as *Needs editing* (see *Translation states*).

---

**Shënim:** Turning on check enforcing doesn't enable it automatically. The check can be turned on by adding the corresponding flag to string or component flags.

**Shihni edhe:**

*Additional info on source strings, Flamurka përkthimi*

---

## 2.12.4 Administrim shkronjash

Të reja në versionin 3.7.

**Ndihmëz:** Fonts uploaded into Weblate are used purely for purposes of the *Madhësi maksimum e përkthimit* check, they do not have an effect in Weblate user interface.

The *Madhësi maksimum e përkthimit* check used to calculate dimensions of the rendered text needs font to be loaded into Weblate and selected using a translation flag (see *Customizing behavior using flags*).

Weblate font management tool in *Fonts* under the *Manage* menu of your translation project provides interface to upload and manage fonts. TrueType or OpenType fonts can be uploaded, set up font-groups and use those in the check.

The font-groups allow you to define different fonts for different languages, which is typically needed for non-latin languages:

Font group

<b>Name</b>	default-font		
<b>Default font</b>	Source Sans 3 Bold		
<b>Japanese</b>	language override	Droid Sans Fallback Regular	Remove
<b>Korean</b>	language override	Droid Sans Fallback Regular	Remove

Delete

Add language override

**Language**

-----

**Font**

-----

Save

Edit font group

**Font group name**

default-font

Identifier you will use in checks to select this font group. Avoid whitespaces and special characters.

**Default font**

Source Sans 3 Bold

Default font is used unless per language override matches.

Save

The font-groups are identified by name, which can not contain whitespace or special characters, so that it can be easily used in the check definition:

Weblate
 Dashboard Projects Languages Checks

WeblateOrg / Fonts

Font groups
 Fonts

Group name	Default font	Language overrides	
default-font	Source Sans 3 Bold	Japanese: Droid Sans Fallback Regular Korean: Droid Sans Fallback Regular	Edit

Add font group

**Font group name**  
  
 Identifier you will use in checks to select this font group. Avoid whitespaces and special characters.

**Default font**  
  
 Default font is used unless per language override matches.

Save

Powered by Weblate 4.16
 About Weblate
 Legal
 Contact
 Documentation
 Donate to Weblate

Font-family and style is automatically recognized after uploading them:

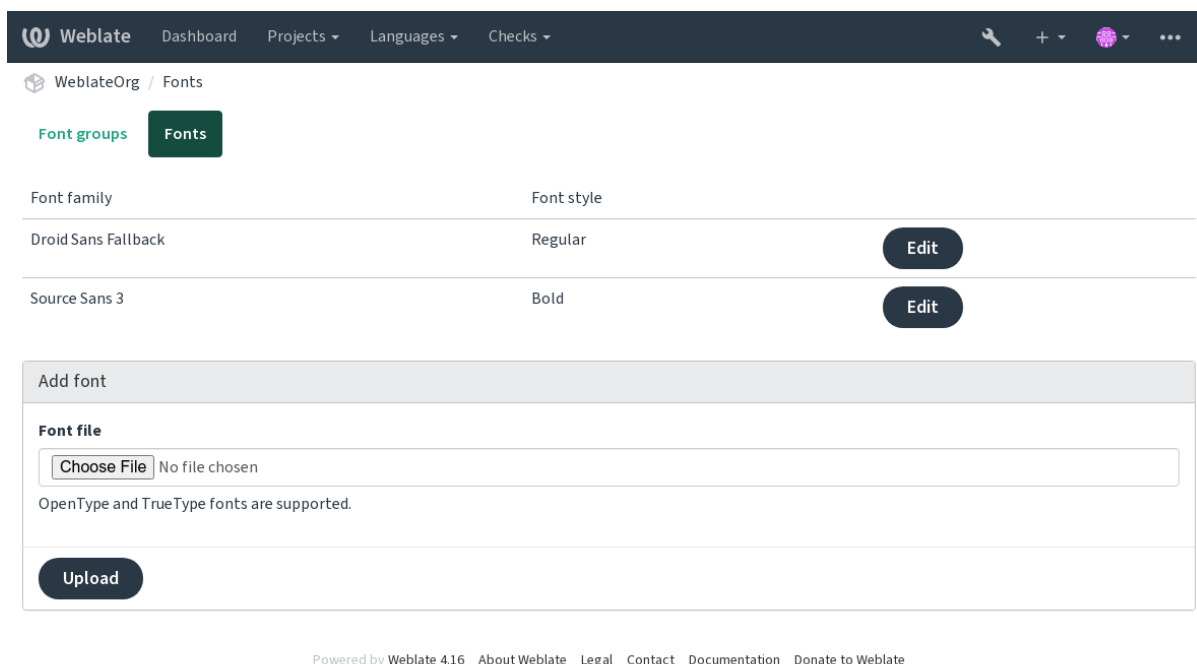
Weblate
 Dashboard Projects Languages Checks

WeblateOrg / Fonts / Droid Sans Fallback Regular

Font	
Font family	Droid Sans Fallback
Font style	Regular
File size	3939852
Created	now
Uploaded by	testuser
Used in groups	
Delete	

Powered by Weblate 4.16
 About Weblate
 Legal
 Contact
 Documentation
 Donate to Weblate

You can have a number of fonts loaded into Weblate:



To use the fonts for checking the string length, pass it the appropriate flags (see [Customizing behavior using flags](#)). You will probably need the following ones:

**max-size:500**

Defines maximal width in pixels.

**font-family:ubuntu**

Defines font group to use by specifying its identifier.

**font-size:22**

Defines font size in pixels.

## 2.12.5 Si të shkruani kontrollet tuaja

A wide range of quality checks are built-in, (see [Kontrolle cilësie](#)), though they might not cover everything you want to check. The list of performed checks can be adjusted using [CHECK\\_LIST](#), and you can also add custom checks.

1. Subclass the `weblate.checks.Check`
2. Caktoni ndoca atributë.
3. Implement either the `check` (if you want to deal with plurals in your code) or the `check_single` method (which does it for you).

Disa shembuj:

To install custom checks, provide a fully-qualified path to the Python class in the [CHECK\\_LIST](#), see [Custom quality checks, add-ons and auto-fixes](#).



## Checking translation text does not contain «foo»

This is a pretty simple check which just checks whether the translation is missing the string «foo».

```
# Copyright © Michal Čihař <michal@weblate.org>
#
# SPDX-License-Identifier: GPL-3.0-or-later

"""Simple quality check example."""

from django.utils.translation import gettext_lazy as _
from weblate.checks.base import TargetCheck

class FooCheck(TargetCheck):
    # Used as identifier for check, should be unique
    # Has to be shorter than 50 characters
    check_id = "foo"

    # Short name used to display failing check
    name = _("Foo check")

    # Description for failing check
    description = _("Your translation is foo")

    # Real check code
    def check_single(self, source, target, unit):
        return "foo" in target
```

## Checking that Czech translation text plurals differ

Check using language info to verify the two plural forms in Czech language are not same.

```
# Copyright © Michal Čihař <michal@weblate.org>
#
# SPDX-License-Identifier: GPL-3.0-or-later

"""Quality check example for Czech plurals."""

from django.utils.translation import gettext_lazy as _
from weblate.checks.base import TargetCheck

class PluralCzechCheck(TargetCheck):
    # Used as identifier for check, should be unique
    # Has to be shorter than 50 characters
    check_id = "foo"

    # Short name used to display failing check
    name = _("Foo check")

    # Description for failing check
    description = _("Your translation is foo")

    # Real check code
    def check_target_unit(self, sources, targets, unit):
        if self.is_language(unit, ("cs",)):
            return targets[1] == targets[2]
        return False
```

(vazhdon në faqen pasuese)


(vazhduar nga faqja e mëparshme)





```
def check_single(self, source, target, unit):  
    """We don't check target strings here."""  
    return False
```


## 2.13 Configuring automatic suggestions

Ndryshuar në versionin 4.13: Prior to Weblate 4.13, the services were configured in the *Formësim*.

The support for several machine translation and translation memory services is built-in. Each service can be turned on by the administrator for whole site or at the project settings:


[Weblate](#)
[Dashboard](#)
[Projects ▾](#)
[Languages ▾](#)
[Checks ▾](#)


[WeblateOrg](#) / [Automatic suggestions](#)

Configured automatic suggestion services ⓘ

There are no services currently installed.

Available automatic suggestion services ⓘ

AWS ⓘ	Install
Amagama ⓘ	Install
Apertium APy ⓘ	Install
Baidu ⓘ	Install
DeepL ⓘ	Install
Glosbe ⓘ	Install
Google Translate ⓘ	Install
Google Translate API v3 ⓘ	Install
IBM ⓘ	Install
LibreTranslate ⓘ	Install
Microsoft Terminology ⓘ	Install
Microsoft Translator ⓘ	Install
ModernMT ⓘ	Install
MyMemory ⓘ	Install
Netease Sight ⓘ	Install
SAP Translation Hub ⓘ	Install
Weblate ⓘ	Install
Weblate Translation Memory ⓘ	Install
Yandex ⓘ	Install
Youdao Zhiyun ⓘ	Install
tmserver ⓘ	Install

Some services will ask for additional configuration during installation.

---

**Shënim:** They come subject to their terms of use, so ensure you are allowed to use them how you want.

---

The services translate from the source language as configured at *Component configuration*, see *Gjuhë burimi*.

**Shihni edhe:**

*Sugjerime të automatizuara*

## 2.13.1 Amagama

**Service ID**

amagama

**Formësim**

*This service has no configuration.*

Special installation of *tmserver* run by the authors of Virtaal.

**Shihni edhe:**

Installing amaGama, Amagama, amaGama Translation Memory

## 2.13.2 Apertium APy

**Service ID**

apertium-apy

**Formësim**

url	URL API
-----	---------

A libre software machine translation platform providing translations to a limited set of languages.

The recommended way to use Apertium is to run your own Apertium-APy server.

**Shihni edhe:**

[Apertium website](#), [Apertium APy documentation](#)

## 2.13.3 AWS

Të reja në versionin 3.1.

**Service ID**

aws

**Formësim**

key	ID kyçi hyrjesh
secret	Kyç të fshehte API
region	Emër rajoni

Amazon Translate is a neural machine translation service for translating text to and from English across a breadth of supported languages.

**Shihni edhe:**

[Amazon Translate Documentation](#)

### 2.13.4 Baidu

Të reja në versionin 3.2.

**Service ID**

baidu

**Formësim**

key	ID klienti
secret	E fshehtë klienti

Machine translation service provided by Baidu.

This service uses an API and you need to obtain an ID and API key from Baidu to use it.

**Shihni edhe:**

[Baidu Translate API](#)

### 2.13.5 DeepL

Të reja në versionin 2.20.

**Service ID**

deepl

**Formësim**

url	URL API
key	Kyç API

DeepL is paid service providing good machine translation for a few languages. You need to purchase *DeepL API* subscription or you can use legacy *DeepL Pro (classic)* plan.

API URL to use with the DeepL service. At the time of writing, there is the v1 API as well as a free and a paid version of the v2 API.

**<https://api.deepl.com/v2/> (default in Weblate)**

Is meant for API usage on the paid plan, and the subscription is usage-based.

**<https://api-free.deepl.com/v2/>**

Is meant for API usage on the free plan, and the subscription is usage-based.

**<https://api.deepl.com/v1/>**

Is meant for CAT tools and is usable with a per-user subscription.

Previously Weblate was classified as a CAT tool by DeepL, so it was supposed to use the v1 API, but now is supposed to use the v2 API. Therefore it defaults to v2, and you can change it to v1 in case you have an existing CAT subscription and want Weblate to use that.

The easiest way to find out which one to use is to open an URL like the following in your browser:

[https://api.deepl.com/v2/translate?text=Hello&target\\_lang=FR&auth\\_key=XXX](https://api.deepl.com/v2/translate?text=Hello&target_lang=FR&auth_key=XXX)

Replace the XXX with your auth\_key. If you receive a JSON object which contains «Bonjour», you have the correct URL; if not, try the other three.

Weblate supports DeepL formality, it will choose matching one based on the language (for example, there is de@formal and de@informal).

**Shihni edhe:**

[DeepL website](#), [DeepL pricing](#), [DeepL API documentation](#)

## 2.13.6 Glosbe

### Service ID

glosbe

### Formësim

*This service has no configuration.*

Free dictionary and translation memory for almost every living language.

The API is gratis to use, but usage of the translations is subject to the license of the used data source. There is a limit of calls that may be done from one IP in a set period of time, to prevent abuse.

### Shihni edhe:

[Glosbe website](#)

## 2.13.7 Google Translate

### Service ID

google-translate

### Formësim

key	Kyç API
-----	---------

Machine translation service provided by Google.

This service uses the Google Translation API, and you need to obtain an API key and turn on billing in the Google API console.

### Shihni edhe:

[Google translate documentation](#)

## 2.13.8 Google Translate API v3

### Service ID

google-translate-api-v3

### Formësim

credentials	Hollësi llogarie shërbimi Google Translate
project	Projekt Google Translate
location	Vendndodhje për Google Translate

Machine translation service provided by Google Cloud services.

### Shihni edhe:

[Google translate documentation](#), [Authenticate to Cloud services using client libraries](#), [Creating Google Translate project](#), [Google Cloud App Engine locations](#)

## 2.13.9 LibreTranslate

Të reja në versionin 4.7.1.

### Service ID

libretranslate

### Formësim

url	URL API
key	Kyç API

LibreTranslate is a free and open-source service for machine translations. The public instance requires an API key, but LibreTranslate can be self-hosted and there are several mirrors available to use the API for free.

**<https://libretranslate.com/> (official public instance)**

Requires an API key to use outside of the website.

### Shihni edhe:

[LibreTranslate website](#), [LibreTranslate repository](#), [LibreTranslate mirrors](#)

## 2.13.10 Microsoft Terminology

Të reja në versionin 2.19.

### Service ID

microsoft-terminology

### Formësim

*This service has no configuration.*

The Microsoft Terminology Service API allows you to programmatically access the terminology, definitions and user interface (UI) strings available in the Language Portal through a web service.

### Shihni edhe:

[Microsoft Terminology Service API](#)

## 2.13.11 Microsoft Translator

Të reja në versionin 2.10.

### Service ID

microsoft-translator

### Formësim

key	Kyç API	
base	URL	Available choices:
bazë		api.cognitive.microsofttranslator.com – Global (non-
aplikac		regional)
		api-apc.cognitive.microsofttranslator.com – Asia Pacific
		api-eur.cognitive.microsofttranslator.com – Europe
		api-nam.cognitive.microsofttranslator.com – North America
		api.translator.azure.cn – China
		api.cognitive.microsofttranslator.us – Azure US Government cloud
endp	Authen	Regional or multi-service can be specified using region field below.
	service	Available choices:
	URL	api.cognitive.microsoft.com – Global
		api.cognitive.azure.cn – China
		api.cognitive.microsoft.us – Azure US Government cloud
regi	Authen	
	service	
	region	

Machine translation service provided by Microsoft in Azure portal as a one of Cognitive Services.

Weblate implements Translator API V3.

## Translator Text API V2

The key you use with Translator API V2 can be used with API 3.

## Translator Text API V3

You need to register at Azure portal and use the key you obtain there. With new Azure keys, you also need to set `region` to locale of your service.

---

**Ndihmëz:** For Azure China, please use your endpoint from the Azure Portal.

---

### Shihni edhe:

Cognitive Services - Text Translation API, Microsoft Azure Portal, Base URLs, «Authenticating with a Multi-service resource» «Authenticating with an access token» section

## 2.13.12 ModernMT

Të reja në versionin 4.2.

### Service ID

modernmt

### Formësim

url	URL API
key	Kyç API



**Shihni edhe:**[ModernMT API](#),

### 2.13.13 MyMemory

**Service ID**`mymemory`**Formësim**

<code>email</code>	Email kontakti
<code>username</code>	Emër përdoruesi
<code>key</code>	Kyç API

Huge translation memory with machine translation.

Free, anonymous usage is currently limited to 100 requests/day, or to 1000 requests/day when you provide a contact e-mail address in `email`. You can also ask them for more.

**Shihni edhe:**[MyMemory website](#)

### 2.13.14 Netease Sight

Të reja në versionin 3.3.

**Service ID**`netease-sight`**Formësim**

<code>key</code>	ID klienti
<code>secret</code>	E fshehtë klienti

Machine translation service provided by NetEase.

This service uses an API, and you need to obtain key and secret from NetEase.

**Shihni edhe:**[NetEase Sight Translation Platform](#)

### 2.13.15 SAP Translation Hub

**Service ID**`sap-translation-hub`**Formësim**

url	URL API	
key	Kyç API	
usern	Emër përdoruesi SAP	
passw	Fjalëkalim SAP	
enabl	Aktivizoni përkthim nga makina	
domai	Përkatësi përkthimi	ID-ja e një përkatësie përkthimesh, për shembull, BC. Nëse nuk specifikoni një përkatësi, metoda kërkon për përkthime në krejt përkatësitë e gatshme.

Machine translation service provided by SAP.

You need to have a SAP account (and the SAP Translation Hub enabled in the SAP Cloud Platform) to use this service.

You can also configure whether to also use machine translation services, in addition to the term database.

---

**Shënim:** To access the Sandbox API, you need to set `url` and `key`.

To access the productive API, you need to set `url`, `username` and `password`.

---

#### Shihni edhe:

[SAP Translation Hub API, Building the Base URL of SAP Translation Hub](#)

## 2.13.16 tmserver

### Service ID

tmserver

### Formësim

url	URL API
-----	---------

You can run your own translation memory server by using the one bundled with Translate-toolkit and let Weblate talk to it. You can also use it with an amaGama server, which is an enhanced version of tmserver.

1. First you will want to import some data to the translation memory:

```
build_tmdb -d /var/lib/tm/db -s en -t cs locale/cs/LC_MESSAGES/django.po
build_tmdb -d /var/lib/tm/db -s en -t de locale/de/LC_MESSAGES/django.po
build_tmdb -d /var/lib/tm/db -s en -t fr locale/fr/LC_MESSAGES/django.po
```

2. Start tmserver to listen to your requests:

```
tmserver -d /var/lib/tm/db
```

3. Configure Weblate to talk to it, the default URL is `http://localhost:8888/tmserver/`.

#### Shihni edhe:

[tmserver Installing amaGama, Amagama, Amagama Translation Memory](#)

### 2.13.17 IBM Watson Language Translator

**Service ID**

ibm

**Formësim**

url	URL API
key	Kyç API

IBM Watson Language Translator translates text from one language to another. The service offers multiple domain-specific models.

**Shihni edhe:**

[Watson Language Translator, IBM Cloud API Docs](#)

### 2.13.18 Weblate

**Service ID**

weblate

**Formësim**

*This service has no configuration.*

Weblate machine translation service can provide translations for strings that are already translated inside Weblate. It looks for exact matches in the existing strings.

### 2.13.19 Weblate Translation Memory

Të reja në versionin 2.20.

**Service ID**

weblate-translation-memory

**Formësim**

*This service has no configuration.*

Use [Kujtesë Përkthimesh](#) as a machine translation service. Any string that has been translated in past (or uploaded to the translation memory) can be translated in this way.

### 2.13.20 Yandex

**Service ID**

yandex

**Formësim**

key	Kyç API
-----	---------

Machine translation service provided by Yandex.

This service uses a Translation API, and you need to obtain an API key from Yandex.

**Shihni edhe:**

[Yandex Translate API, Powered by Yandex.Translate](#)

### 2.13.21 Youdao Zhiyun

Të reja në versionin 3.2.

#### Service ID

youdao-zhiyun

#### Formësim

key	ID klienti
secret	E fshehtë klienti

Machine translation service provided by Youdao.

This service uses an API, and you need to obtain an ID and an API key from Youdao.

#### Shihni edhe:

[Youdao Zhiyun Natural Language Translation Service](#)

### 2.13.22 Custom machine translation

You can also implement your own machine translation services using a few lines of Python code. This example implements machine translation in a fixed list of languages using `dictionary` Python module:

```
# Copyright © Michal Čihař <michal@weblate.org>
#
# SPDX-License-Identifier: GPL-3.0-or-later

"""Machine translation example."""

import dictionary

from weblate.machinery.base import MachineTranslation

class SampleTranslation(MachineTranslation):
    """Sample machine translation interface."""

    name = "Sample"

    def download_languages(self):
        """Return list of languages your machine translation supports."""
        return {"cs"}

    def download_translations(
        self,
        source,
        language,
        text: str,
        unit,
        user,
        search: bool,
        threshold: int = 75,
    ):
        """Return tuple with translations."""
        for t in dictionary.translate(text):
            yield {"text": t, "quality": 100, "service": self.name, "source": text}
```

You can list your own class in `WEBLATE_MACHINERY` and Weblate will start using that.

## 2.14 Shtesa


Të reja në versionin 2.19.

Add-ons provide ways to customize and automate the translation workflow. Admins can add and manage add-ons from the *Manage* ↓ *Add-ons* menu of each respective translation component.

---

**Ndihmëz:** You can also configure add-ons using *API*, *DEFAULT\_ADDONS*, or *install\_addon*.

---



[Weblate](#)
[Dashboard](#)
[Projects](#)
[Languages](#)
[Checks](#)

[WeblateOrg](#) / [Language names](#) / [Add-ons](#)

Installed add-ons


There are no add-ons currently installed.

Available add-ons


**Automatic translation**

Automatically translates strings using machine translation or other components.


Install


**Add missing languages**

Ensures a consistent set of languages is used for all components within a project.

project wide


Install


**Component discovery**

Automatically adds or removes project components based on file changes in the version control system.


repository wide

Install


**Bulk edit**


Bulkedit flags, labels, or states of strings.

Install


**Statistics generator**


Generates a file containing detailed info about the translation status.

Install


**Prefill translation with source**


Fills in translation strings with source string.

Install


**Pseudolocale generation**


Generates a translation by adding prefix and suffix to source strings automatically.

Install


**Contributors in comment**


Updates the comment part of the PO file header to include contributor names and years of contributions.

Install


**Customize gettext output**


Allows customization of gettext output behavior, for example line wrapping.

Install


**Generate MO files**


Automatically generates a MO file for every changed PO file.

Install


**Update PO files to match POT (msgmerge)**

Updates all PO files (as configured by "File mask") to match the POT file (as configured by "Template for new translations") using msgmerge.


Install


**Squash Git commits**

Squash Git commits prior to pushing changes.

repository wide


Install


**Stale comment removal**

Set a timeframe for removal of comments.

project wide

Install


**Stale suggestion removal**

Set a timeframe for removal of suggestions.

project wide

Install

Some add-ons will ask for additional configuration during installation.

## 2.14.1 Built-in add-ons

### Përkthim i automatizuar

Të reja në versionin 3.9.

#### Add-on ID

`weblate.autotranslate.autotranslate`

#### Formësim

mode	Mënyrë përkthim i automatizuar	Available choices: suggest – Add as suggestion translate – Add as translation fuzzy – Add as «Needing edit»
filt	Filtër kërkimi	Ju lutemi, kini parasysh se përkthimi i krejt vargjeve do të hedhë tej krejt përkthimet ekzistuese. Available choices: all – All strings nottranslated – Untranslated strings todo – Unfinished strings fuzzy – Strings marked for edit check:inconsistent – Failing check: Inconsistent
autoc	Burim përkthim të automatizuar	Available choices: others – Other translation components mt – Machine translation
comp	Përbërës	Jepni identifikuesin e një përbërësi për t'u përdorur si burim, mbajeni të zbrazët për të përdorur krejt përbërësit në projektin aktual.
engi	Motorë përkthimi nga makina	
thre	Prag vlerësimi	

#### Triggers

component update, daily

Përkthen automatikisht vargje duke përdorur përkthim nga makina ose nga përbërës të tjerë.

It is triggered:

- When new strings appear in a component.
- Once in a month for every component, this can be configured using `BACKGROUND_TASKS`.

#### Shihni edhe:

*Përkthim i automatizuar, Keeping translations same across components*

## CDN përkthimesh JavaScript

Të reja në versionin 4.2.

### Add-on ID

`weblate.cdn.cdnjs`

### Formësim

<code>thresho</code>	Prag përkthimi	Prag për përfshirje përkthimesh.
<code>css_sel</code>	Përzgjedhës CSS	Përzgjedhës CSS për të pikasur elementë të përkthyeshëm.
<code>cookie_</code>	Emër për cookie-n e gjuhës	Emër për cookie-n e cila depoziton parapëlqim gjuhe.
<code>files</code>	Përfto vargje prej kartelash HTML	Listë e emrave të kartelave në depon e tanishme ose URL-ra të largëta që duhen kontrolluar për vargje të përkthyeshëm.

### Triggers

daily, repository post-commit, repository post-update

Boton përkthime te një rrjet shpërndarjeje lënde për përdorim në përkthime JavaScript-i ose HTML-je.

Can be used to localize static HTML pages, or to load localization in the JavaScript code.

Generates a unique URL for your component you can include in HTML pages to localize them. See `weblate-cdn` for more details.

### Shihni edhe:

`cdn-addon-config`, `weblate-cdn`, `cdn-addon-extract`, `cdn-addon-html`

## Hiqni vargje të zbrazët

Të reja në versionin 4.4.

### Add-on ID

`weblate.cleanup.blank`

### Formësim

*This add-on has no configuration.*

### Triggers

repository post-commit, repository post-update

Heq nga kartelat e përkthimit vargje pa përkthim.

Use this to not have any empty strings in translation files (for example if your localization library displays them as missing instead of falling back to the source string).

### Shihni edhe:

*Does Weblate update translation files besides translations?*



## Spastro kartela përkthimi

**Add-on ID**

`weblate.cleanup.generic`

**Formësim**

*This add-on has no configuration.*

**Triggers**

repository pre-commit, repository post-update

Përditësoni krejt kartelat e përkthimit që të përputhen me kartelën bazë njëgjuhëshe. Për shumicën e formateve të kartelave, kjo do të thotë heqje zërash të ndenjtur përkthimi, që s'janë më të pranishëm te kartela bazë.

**Shihni edhe:**

*Does Weblate update translation files besides translations?*

## Shtoni gjuhë që mungojnë

**Add-on ID**

`weblate.consistency.languages`

**Formësim**

*This add-on has no configuration.*

**Triggers**

daily, repository post-add

Siguron përdorimin e një grupi të qëndrueshëm gjuhë për krejt përbërësit brenda një projekti.

Missing languages are checked once every 24 hours, and when new languages are added in Weblate.

Unlike most others, this add-on affects the whole project.

---

**Ndihmëz:** Auto-translate the newly added strings with *Përkthim i automatizuar*.

---

## Pikasje përbërësish

### Add-on ID

```
weblate.discovery.discovery
```

### Formësim

match	Shprehje e rregullt kundrejt të cilës duhen kërkuar përputhje te kartela përkthimi	
file_format	Format kartelash	
name_template	Përshtatni emrin e përbërësit	
base_filename	Përcaktoni emër kartele bazë njëgjuhëse	Për kartela përkthimi dygjuhëshe, lëreni të zbrazët.
new_base_filename	Përcaktoni kartelën bazë për përkthime të reja	Emër kartele i kartelës së përdorur për krijim përkthimesh të reja. Për gettext zgjidhni kartelë .pot.
intermediate_filename	Kartelë gjuhe ndërmjetëse	Emër kartele për kartelë ndërmjetëse përkthimi. Në më të shumtën e rasteve kjo është kartela përkthim e furnizuar nga zhvilluesit dhe përdoret gjatë krijimit të vargjeve faktike burim.
language_filters	Filtër gjuhësh	Shprehje e rregullt kundrejt të cilës të filtrohen kartela përkthimi, kur skanohet për maskë kartelash.
copy_addons	Klono shtesa prej përbërësit kryesor te të reja të sapokrijuara	
remove_unused_addons	Hiq përbërës për kartela që s'ekzistojnë	
confirm_remove_addons	Ripohoj se përputhjet më sipër duken të sakta	

### Triggers

```
repository post-update
```

Shton ose heq automatikisht përbërës projekti, bazuar te ndryshime kartelash nën sistem kontrolli versionesh.

Triggered each time the VCS is updated, and otherwise similar to the `import_project` management command. This way you can track multiple translation components within one VCS.

The matching is done using regular expressions enabling complex configuration, but some knowledge is required to do so. Some examples for common use cases can be found in the add-on help section.

Once you hit *Save*, a preview of matching components will be presented, from where you can check whether the configuration actually matches your needs:

Weblate
Dashboard
Projects
Languages
Checks

WeblateOrg / Language names / Add-ons / Component discovery

Configure add-on

Please review and confirm the matched components.

Component	Matched files
The following components would be created	
Djangojs ( <b>djangojs</b> )	File mask: <code>weblate/locale/*/LC_MESSAGES/djangojs.po</code> <code>weblate/locale/cs/LC_MESSAGES/djangojs.po</code> (cs) <code>weblate/locale/hu/LC_MESSAGES/djangojs.po</code> (hu) <code>weblate/locale/he/LC_MESSAGES/djangojs.po</code> (he)
Django ( <b>django</b> )	File mask: <code>weblate/locale/*/LC_MESSAGES/django.po</code> <code>weblate/locale/hu/LC_MESSAGES/django.po</code> (hu) <code>weblate/locale/cs/LC_MESSAGES/django.po</code> (cs) <code>weblate/locale/he/LC_MESSAGES/django.po</code> (he)

☐ I confirm the above matches look correct

Regular expression to match translation files against

`weblate/locale/(?P<language>[^\s]*)/LC_MESSAGES/(?P<component>[^\s]*)\.po`

File format

gettext PO file

Customize the component name

`{{ component|title }}`

Define the monolingual base filename

Leave empty for bilingual translation files.

Define the base file for new translations

`weblate/locale/{{ component }}.pot`

Filename of file used for creating new translations. For gettext choose .pot file.

Intermediate language file

Filename of intermediate translation file. In most cases this is a translation file provided by developers and is used when creating actual source strings.

Language filter

`^(cs|he|hu)$`

Regular expression to filter translation files against when scanning for file mask.

☒ Clone add-ons from the main component to the newly created ones

☐ Remove components for inexistent files

The regular expression to match translation files has to contain two named groups to match component and language, some examples:

Regular expression	Example matched files	Description
<code>(?P&lt;language&gt;[^\s.]*)(?P&lt;component&gt;[^\s]*)\.po</code>	<code>cs/application.po</code> <code>cs/website.po</code> <code>de/application.po</code> <code>de/website.po</code>	One folder per language containing translation files for components.
<code>locale/(?P&lt;language&gt;[^\s.]*)/LC_MESSAGES/(?P&lt;component&gt;[^\s]*)\.po</code>	<code>locale/cs/LC_MESSAGES/application.po</code> <code>locale/cs/LC_MESSAGES/website.po</code> <code>locale/de/LC_MESSAGES/application.po</code> <code>locale/de/LC_MESSAGES/website.po</code>	Usual structure for storing gettext PO files.
<code>src/locale/(?P&lt;component&gt;[^\s]*)\.?(?P&lt;language&gt;[^\s.]*)\.po</code>	<code>src/locale/application.cs.po</code> <code>src/locale/website.cs.po</code> <code>src/locale/application.de.po</code> <code>src/locale/website.de.po</code>	Using both component and language name within filename.
<code>locale/(?P&lt;language&gt;[^\s.]*)(?P&lt;component&gt;[^\s]*)/(?P&lt;language&gt;[^\s.]*)(?P&lt;language&gt;[^\s.]*)\.po</code>	<code>locale/cs/application/cs.po</code> <code>locale/cs/website/cs.po</code> <code>locale/de/application/de.po</code> <code>locale/de/website/de.po</code>	Using language in both path and filename.
<code>res/values-(?P&lt;language&gt;[^\s.]*)/strings-(?P&lt;component&gt;[^\s]*)\.xml</code>	<code>res/values-cs/strings-about.xml</code> <code>res/values-cs/strings-help.xml</code> <code>res/values-de/strings-about.xml</code> <code>res/values-de/strings-help.xml</code>	Android resource strings, split into several files.
<code>(?P&lt;originalHierarchy&gt;.*)(?P&lt;component&gt;[^\s]*)/src/main/resources/ApplicationResources_(?P&lt;language&gt;[^\s.]*)\.properties</code>	<code>parent/module1/submodule/src/main/resources/ApplicationResources_fr.properties</code> <code>parent/module1/submodule/src/main/resources/ApplicationResource_es.properties</code> <code>parent/module2/src/main/resources/ApplicationResource_de.properties</code> <code>parent/module2/src/main/resources/ApplicationResource_ro.properties</code>	Multi-module Maven project with Java properties translations.

You can use Django template markup in both component name and the monolingual base filename, for example:

`{{ component }}`  
Component filename match

`{{ component|title }}`  
Component filename with upper case first letter

Save

Powered by Weblate 4.16 About Weblate Legal Contact Documentation Donate to Weblate

**Ndihmëz:** Component discovery add-on uses *URL të brendshme Weblate*. It's a convenient way to share VCS setup between multiple components. Linked components use the local repository of the main component set up by filling `weblate://project/main-component` into the *Depo kodi burim* field (in *Manage* ↓ *Settings* ↓ *Version control system*) of each respective component. This saves time with configuration and system resources too.

### Shihni edhe:

*Template markup*

## Përpunim në masë

Të reja në versionin 3.11.

### Add-on ID

`weblate.flags.bulk`

### Formësim

q	Kërkesë
state	Gjendje për t'u caktuar Available choices: -1 – Do not change 10 – Needs editing 20 – Translated 30 – Approved
add_flags	Flamurka përkthimi për shtim
remove_fl	Flamurka përkthimi për heqje
add_label	Etiketa për shtim
remove_la	Etiketa për heqje

### Triggers

component update

Përpunim në masë vargësh shenjash, etiketash ose gjendjesh.

Automate labeling by starting out with the search query `NOT has:label` and add labels till all strings have all required labels. Other automated operations for Weblate metadata can also be done.

### Shembuj:

Tabela 5: Label new strings automatically

Search query	<code>NOT has:label</code>
Etiketa për shtim	<code>recent</code>

Tabela 6: Marking all Kartela tejtëdhënash shitoreje aplikacionesh changelog strings read-only

Search query	<code>language:en AND key:changelogs/</code>
Flamurka përkthimi për shtim	<code>read-only</code>

### Shihni edhe:

*Përpunim në masë, Customizing behavior using flags, labels*

## Vëru shenjë përkthimeve të pandryshuara si “Lyp përditësim”

Të reja në versionin 3.1.

**Add-on ID**

`weblate.flags.same_edit`

**Formësim**

*This add-on has no configuration.*

**Triggers**

unit post-create

Kurdo që importohet një varg i ri i përkthyeshem nga VCS-ja dhe përputhet me vargun burim, në Weblate i vihet shenjë si një që ka nevojë të përpunohet. Kjo është veçanërisht e dobishme për formate kartelash që përfshijnë vargje burim për vargjet e papërkthyer.

---

**Ndihmëz:** You might also want to tighten the *Përkthim i pandryshuar* check by adding `strict-same` flag to *Flamurka përkthimi*.

---

**Shihni edhe:**

*Translation states*

## Vëru shenjë vargjeve të reja burim si “Lyp përditësim”

**Add-on ID**

`weblate.flags.source_edit`

**Formësim**

*This add-on has no configuration.*

**Triggers**

unit post-create

Kurdo që importohet një varg i ri burim nga VCS-ja, në Weblate i vihet shenjë si “Lyp përpunim”. Në këtë mënyrë mund të filtroni lehtësisht dhe përpunoni vargje burim shkruar nga zhvilluesit.

**Shihni edhe:**

*Translation states*

## Vëru shenjë përkthimeve të reja si “Lyp përditësim”

**Add-on ID**

`weblate.flags.target_edit`

**Formësim**

*This add-on has no configuration.*

**Triggers**

unit post-create

Kurdo që importohet një varg i ri i përkthyeshem nga VCS-ja, në Weblate i vihet shenjë si “Lyp përpunim”. Në këtë mënyrë mund të filtroni lehtësisht dhe përpunoni vargje të përkthyeshem krijuar nga zhvilluesit.

**Shihni edhe:**

*Translation states*

### Prodhues statistikash

#### Add-on ID

`weblate.generate.generate`

#### Formësim

<code>filename</code>	Emër i kartelës së prodhuar
<code>template</code>	Lëndë e kartelës së prodhuar

#### Triggers

repository pre-commit

Prodhon një kartelë që përmban të dhëna të hollësishme rreth gjendjes së përkthimit.

You can use a Django template in both filename and content, see [Template markup](#) for a detailed markup description.

For example generating a summary file for each translation:

#### Emër i kartelës së prodhuar

`locale/{{ language_code }}.json`

#### Lëndë

```
{
  "language": "{{ language_code }}",
  "strings": "{{ stats.all }}",
  "translated": "{{ stats.translated }}",
  "last_changed": "{{ stats.last_changed }}",
  "last_author": "{{ stats.last_author }}"
}
```

#### Shihni edhe:

[Template markup](#)

### Plotëso paraprakisht përkthimin me burimin

Të reja në versionin 4.11.

#### Add-on ID

`weblate.generate.prefill`

#### Formësim

*This add-on has no configuration.*

#### Triggers

component update, daily

Mbush vargjet e përkthimit me vargun burim.

All untranslated strings in the component will be filled with the source string, and marked as needing edit. Use this when you can not have empty strings in the translation files.

## Prodhim pseudovendoreje

Të reja në versionin 4.5.

### Add-on ID

```
weblate.generate.pseudolocale
```

### Formësim

source	Vargjet e burimit	
target	Përkthimi i synuar	Krejt vargjet në këtë përkthim do të mbishkruhen
prefix	Parashtesë vargjesh e fiksuar	
var_prefix	Parashtesë vargjesh e ndryshueshme	
suffix	Prapashtesë vargjesh e fiksuar	
var_suffix	Prapashtesë vargjesh e ndryshueshme	
var_multipl	Shumëfish i pjesës së ndryshores	Sa herë të përsëritet pjesa e ndryshores, në varësi të gjatësisë së vargut burim.
include_rea	Përfshi vargje vetëm për lexim	

### Triggers

component update, daily

Prodhon një përkthim duke shtuar automatikisht parashtesë dhe prapashtesë te vargjet burim.

Pseudolocales are useful to find strings that are not prepared for localization. This is done by altering all translatable source strings to make it easy to spot unaltered strings when running the application in the pseudolocale language.

Finding strings whose localized counterparts might not fit the layout is also possible.

Using the variable parts makes it possible to look for strings which might not fit into the user interface after the localization - it extends the text based on the source string length. The variable parts are repeated by length of the text multiplied by the multiplier. For example `Hello world` with variable suffix `_` and variable multiplier of 1 becomes `Hello world_____` - the suffix is repeated once for each character in the source string.

Vargjet do të prodhohen duke përkthyer rregullsinë vijuese:

*Fixed string prefix Variable string prefix Source string Variable string suffix Fixed string suffix*

---

**Ndihmëz:** You can use real languages for testing, but there are dedicated pseudolocales available in Weblate - *en\_XA* and *ar\_XB*.

---



---

**Ndihmëz:** You can use this add-on to start translation to a new locale of an existing language or similar language. Once you add the translation to the component, follow to the add-on. *Example:* If you have *fr* and want to start *fr\_CA* translation, simply set *fr* as the source, *fr\_CA* as the target, and leave the prefix and suffix blank.

Uninstall the add-on once you have the new translation filled to prevent Weblate from changing the translations made after the copying.

---

## Kontribues në koment

### Add-on ID

`weblate.gettext.authors`

### Formësim

*This add-on has no configuration.*

### Triggers

repository pre-commit

Përditëson pjesën e komentit të kryet e kartelës PO, për të përfshirë emrat e kontribuesve dhe vite kontributi.

The PO file header will look like this:

```
# Michal Čihař <michal@weblate.org>, 2012, 2018, 2019, 2020.
# Pavel Borecki <pavel@example.com>, 2018, 2019.
# Filip Hron <filip@example.com>, 2018, 2019.
# anonymous <noreply@weblate.org>, 2019.
```

## Përditësoni ndryshoren ALL\_LINGUAS te kartela «configure»

### Add-on ID

`weblate.gettext.configure`

### Formësim

*This add-on has no configuration.*

### Triggers

repository post-add, daily

Updates the ALL\_LINGUAS variable in `configure`, `configure.in` or any `configure.ac` files, when a new translation is added.

## Përshtatni përfundimin e gettext-it

### Add-on ID

`weblate.gettext.customize`

### Formësim

width	Mbështj	Si parazgjedhje, gettext-i i mbështjell rreshtat kur mbërrihet në 77 shenja dhe rreshtat të rinj. Me parametrin <code>--no-wrap</code> , mbështjellja kryhet vetëm në rreshta të rinj.
gjatë		Available choices: 77 – Wrap lines at 77 characters and at newlines (gettext default) 65535 – Only wrap lines at newlines (like <code>gettext --no-wrap</code> ) -1 – No line wrapping

### Triggers

storage post-load

Lejon përshtatje të llojit të përfundimeve nga gettext-i, për shembull, mbështjellje rreshtash.

Ofron mundësitë vijuese:

- Mbështjell rreshtat pas 77 shenjash dhe në rreshta të rinj
- Mbështjell rreshtat vetëm në rreshta të rinj
- Pa mbështjellje rreshtash



**Shënim:** By default gettext wraps lines at 77 characters and at newlines. With the `--no-wrap` parameter, wrapping is only done at newlines.

## Përditëso kartelën LINGUAS

### Add-on ID

`weblate.gettext.linguas`

### Formësim

*This add-on has no configuration.*

### Triggers

repository post-add, daily

Përditëson kartelën LINGUAS kur shtohet një përkthim i ri.

## Prodho kartela MO

### Add-on ID

`weblate.gettext.mo`

### Formësim

path	Shteg për te kartela MO e prodhuar	Nëse s'është përcaktuar, do të përdoret vendndodhja e kartelës PO.
------	------------------------------------	--

### Triggers

repository pre-commit

Prodhon automatikisht një kartelë MO për çdo kartelë PO të ndryshuar.

The location of the generated MO file can be customized and the field for it uses *Template markup*.

## Përditësoni kartela PO, që të përputhen me POT (msgmerge)

### Add-on ID

`weblate.gettext.msgmerge`

### Formësim

previous	Mbaji msgid-e të mëparshëm të vargjeve të përkthyer
no_location	Hiq vendndodhje vargjesh të përkthyer
fuzzy	Përdor përputhje të turbullt

### Triggers

repository post-update

Updates all PO files (as configured by *Maskë kartele*) to match the POT file (as configured by *Gjedhe për përkthime të reja*) using **msgmerge**.

Triggered whenever new changes are pulled from the upstream repository. Most msgmerge command-line options can be set up through the add-on configuration.

### Shihni edhe:

*Does Weblate update translation files besides translations?*

## Kryej «squash» për depozitime Git

### Add-on ID

weblate.git.squash

### Formësim

squash	Commit squashing	Available choices: all – All commits into one language – Per language file – Per file author – Per author
append	Append trailers to squashed commit message	Rreshtat mbyllës janë rreshta që duken të ngjashëm me krye RFC 822 email-esh, në fund të pjesës që ndryshe do të ishte në formë të lirë, te një mesazh depozitimi, bie fjala, “Me bashkëautorësinë e: ...”.
commit	Mesazh depozitimi	This commit message will be used instead of the combined commit messages from the squashed commits.

### Triggers

repository post-commit

Kryej «squash» për depozitime Git, përpara kryerjes së push-it për ndryshimet.

Git commits can be squashed prior to pushing changes in one of the following modes:

- Krejt depozitimet në një të tilli
- Për gjuhë
- Për kartelë
- Për autor

Mesazhet origjinale të depozitimeve mbahen, por autorësia humb, veç në qoftë përzgjedhur *Për autor*, ose mesazhi i depozitimit është përshtatur për ta përmbajtur atë.

The original commit messages can optionally be overridden with a custom commit message.

Trailers (commit lines like `Co-authored-by: ...`) can optionally be removed from the original commit messages and appended to the end of the squashed commit message. This also generates proper `Co-authored-by: credit` for every translator.

## Përshtatni përfundim JSON-i

### Add-on ID

weblate.json.customize

### Formësim

sort_keys	Rendit kyçe JSON	
indent	Hapësirë kryeradhe JSON	
style	Stil hapësirash kryeradhe JSON	Available choices: spaces – Spaces tabs – Tabs

### Triggers

storage post-load

Lejon përshtatje të sjelljes së JSON-it për përfundimet, për shembull, lidhur me shmangie kryeradhe ose renditje.

## Formaton kartelën e vetive Java

### Add-on ID

`weblate.properties.sort`

### Formësim

*This add-on has no configuration.*

### Triggers

repository pre-commit

Formaton dhe rendit kartelën e vetive Java.

- Consolidates newlines to Unix ones.
- Uppercase formatting of Unicode escape sequences (in case they are present).
- Strips blank lines and comments.
- Sorts the strings by the keys.
- Drops duplicate strings.

## Heqje komentesh të vjetruar

Të reja në versionin 3.7.

### Add-on ID

`weblate.removal.comments`

### Formësim

age	Ditë për t'u mbajtur
-----	----------------------

### Triggers

daily

Caktoni kohë për heqje komentesh.

This can be useful to remove old comments which might have become outdated. Use with care as comments getting old does not mean they have lost their importance.

## Heqje sugjerimesh të vjetruar

Të reja në versionin 3.7.

### Add-on ID

`weblate.removal.suggestions`

### Formësim

age	Ditë për t'u mbajtur	
votes	Prag votimi	Prag për heqje. Kjo fushë s'do të ketë efekt kur votimi është i çaktivizuar.

### Triggers

daily

Caktoni kohë për heqje sugjerimesh.

Can be very useful in connection with suggestion voting (see [Peer review](#)) to remove suggestions which don't receive enough positive votes in a given timeframe.

## Përditësoni kartela RESX

Të reja në versionin 3.9.

### Add-on ID

`weblate.resx.update`

### Formësim

*This add-on has no configuration.*

### Triggers

repository post-update

Përditëso krejt kartelat e përkthimit për t'i përputhur me kartelën bazë njëgjuhëshe të upstream-it. Kartelat e papërdorura hiqen, dhe të rejat shtohen si kopje të vargjeve burim.

---

**Ndihmëz:** Use *Spastro kartela përkthimi* if you only want to remove stale translation keys.

---

### Shihni edhe:

*Does Weblate update translation files besides translations?*

## Përshtatni përfundim XML

Të reja në versionin 4.15.

### Add-on ID

`weblate.xml.customize`

### Formësim

<code>closing_tags</code>	Include closing tag for blank XML tags
---------------------------	--

### Triggers

storage post-load

Allows adjusting XML output behavior, for example closing tags instead of self-closing tags for empty tags.

## Përshtatni përfundim YAML

Të reja në versionin 3.10.2.

### Add-on ID

`weblate.yaml.customize`

### Formësim

inden	Hapësirë kryeradhe YAML	
width	Mbështjellje rreshtash të gjatë	Available choices: 80 – Wrap lines at 80 chars 100 – Wrap lines at 100 chars 120 – Wrap lines at 120 chars 180 – Wrap lines at 180 chars 65535 – No line wrapping
line_	Ndërprerje rreshtash	Available choices: dos – DOS (\r\n) unix – UNIX (\n) mac – MAC (\r)

**Triggers**

storage post-load

Lejon përshtatje të sjelljes së YAML-it për përfundimet, për shembull, lidhur me gjatësi rreshti ose rreshta të rinj.

## 2.14.2 Customizing list of add-ons

The list of add-ons is configured by `WEBLATE_ADDONS`. To add another add-on, simply include the absolute class name in this setting.

## 2.14.3 Writing add-on

You can write your own add-ons too, create a subclass of `weblate.addons.base.BaseAddon` to define the add-on metadata, and then implement a callback to do the processing.

**Shihni edhe:***Developing add-ons*

## 2.14.4 Executing scripts from add-on

Add-ons can also be used to execute external scripts. This used to be integrated in Weblate, but now you have to write some code to wrap your script with an add-on.

```
# Copyright © Michal Čihař <michal@weblate.org>
#
# SPDX-License-Identifier: GPL-3.0-or-later

"""Example pre commit script."""

from django.utils.translation import gettext_lazy as _

from weblate.addons.events import EVENT_PRE_COMMIT
from weblate.addons.scripts import BaseScriptAddon

class ExamplePreAddon(BaseScriptAddon):
    # Event used to trigger the script
    events = (EVENT_PRE_COMMIT,)
    # Name of the addon, has to be unique
    name = "weblate.example.pre"
```

(vazhdon në faqen pasuese)

(vazhduar nga faqja e mëparshme)

```
# Verbose name and long description
verbose = _("Execute script before commit")
description = _("This add-on executes a script.")

# Script to execute
script = "/bin/true"
# File to add in commit (for pre commit event)
# does not have to be set
add_file = "po/{{ language_code }}.po"
```

For installation instructions see *Custom quality checks, add-ons and auto-fixes*.

The script is executed with the current directory set to the root of the VCS repository for any given component.

Additionally, the following environment variables are available:

**WL\_VCS**

Sistem kontrolli versionesh i përdorur.

**WL\_REPO**

Upstream repository URL.

**WL\_PATH**

Shteg absolut për te depo VCS.

**WL\_BRANCH**

Të reja në versionin 2.11.

Repository branch configured in the current component.

**WL\_FILEMASK**

File mask for current component.

**WL\_TEMPLATE**

Filename of template for monolingual translations (can be empty).

**WL\_NEW\_BASE**

Të reja në versionin 2.14.

Filename of the file used for creating new translations (can be empty).

**WL\_FILE\_FORMAT**

File format used in current component.

**WL\_LANGUAGE**

Language of currently processed translation (not available for component-level hooks).

**WL\_PREVIOUS\_HEAD**

Previous HEAD after update (only available after running the post-update hook).

**WL\_COMPONENT\_SLUG**

Të reja në versionin 3.9.

Identifikues përbërësi i përdorur për të ndërtuar URL-në.

**WL\_PROJECT\_SLUG**

Të reja në versionin 3.9.

Identifikues projekti i përdorur për të ndërtuar URL-në.

**WL\_COMPONENT\_NAME**

Të reja në versionin 3.9.

Emër përbërësi.

**WL\_PROJECT\_NAME**

Të reja në versionin 3.9.

Emër projekti.

**WL\_COMPONENT\_URL**

Të reja në versionin 3.9.

URL përbërësi.

**WL\_ENGAGE\_URL**

Të reja në versionin 3.9.

Project engage URL.

**Shihni edhe:**

*Component configuration*

**Post-update repository processing**

Can be used to update translation files when the VCS upstream source changes. To achieve this, please remember Weblate only sees files committed to the VCS, so you need to commit changes as a part of the script.

For example with Gulp you can do it using following code:

```
#!/bin/sh
gulp --gulpfile gulp-i18n-extract.js
git commit -m 'Update source strings' src/languages/en.lang.json
```

**Pre-commit processing of translations**

Use the commit script to automatically change a translation before it is committed to the repository.

It is passed as a single parameter consisting of the filename of a current translation.

## 2.15 Kujtesë Përkthimesh

Të reja në versionin 2.20.

Weblate comes with a built-in translation memory consisting of the following:

- Manually imported translation memory (see *User interface*).
- Automatically stored translations performed in Weblate (depending on *Translation memory scopes*).
- Automatically imported past translations.

Content in the translation memory can be applied one of two ways:

- Manually, *Sugjerime të automatizuara* view while translating.
- Automatically, by translating strings using *Përkthim i automatizuar*, or *Përkthim i automatizuar* add-on.

For installation tips, see *Weblate Translation Memory*, which is turned on by default.

### 2.15.1 Translation memory scopes

Të reja në versionin 3.2: In earlier versions translation memory could be only loaded from a file corresponding to the current imported translation memory scope.

The translation memory scopes are there to allow both privacy and sharing of translations, to suit the desired behavior.

#### Imported translation memory

Importing arbitrary translation memory data using the `import_memory` command makes memory content available to all users and projects.

#### Per user translation memory

Stores all user translations automatically in the personal translation memory of each respective user.

#### Per project translation memory

All translations within a project are automatically stored in a project translation memory only available for this project.

#### Kujtesë përkthimesh e përbashkët

All translation within projects with shared translation memory turned on are stored in a shared translation memory available to all projects.

Please consider carefully whether to turn this feature on for shared Weblate installations, as it can have severe implications:

- The translations can be used by anybody else.
- This might lead to disclosing secret information.

### 2.15.2 Managing translation memory

#### User interface

Të reja në versionin 3.2.

In the basic user interface you can manage per user and per project translation memories. It can be used to download, wipe or import translation memory.

---

**Ndihmëz:** Translation memory in JSON can be imported into Weblate, TMX is provided for interoperability with other tools.

---

#### Shihni edhe:

*Weblate Translation Memory Schema*



testuser / Translation memory

Translation memory status ⓘ

Number of your entries	0	Download as JSON	Download as TMX	Delete
Total number of entries	0			

Import translation memory

File

Choose File No file chosen

You can upload a TMX or JSON file.

Upload

Powered by Weblate 4.16 About Weblate Legal Contact Documentation Donate to Weblate

## Ndërfaqe administrimi

There are several management commands to manipulate the translation memory content. These operate on the translation memory as whole, unfiltered by scopes (unless requested by parameters):

### *dump\_memory*

Exports the memory into JSON

### *import\_memory*

Imports TMX or JSON files into the translation memory

## 2.16 Formësim

All settings are stored in `settings.py` (as is usual for Django).

**Shënim:** After changing any of these settings, you need to restart Weblate - both WSGI and Celery processes.

In case it is run as `mod_wsgi`, you need to restart Apache to reload the configuration.

### Shihni edhe:

Please also check [Django's documentation](#) for parameters configuring Django itself.

### 2.16.1 AKISMET\_API\_KEY

Weblate can use Akismet to check incoming anonymous suggestions for spam. Visit [akismet.com](https://akismet.com) to purchase an API key and associate it with a site.

## 2.16.2 ANONYMOUS\_USER\_NAME

Emër përdoruesi për përdorues që nuk kanë bërë hyrjen.

**Shihni edhe:**

*Kontroll hyrjesh*

## 2.16.3 AUDITLOG\_EXPIRY

Të reja në versionin 3.6.

How many days Weblate should keep audit logs, which contain info about account activity.

180 ditë, si parazgjedhje..

## 2.16.4 AUTH\_LOCK\_ATTEMPTS

Të reja në versionin 2.14.

Maximum number of failed authentication attempts before rate limiting is applied.

This is currently applied in the following locations:

- Sign in. Deletes the account password, preventing the user from signing in without requesting a new password.
- Password reset. Prevents new e-mails from being sent, avoiding spamming users with too many password reset attempts.

10, si parazgjedhje.

**Shihni edhe:**

*Rate limiting*

## 2.16.5 AUTO\_UPDATE

Të reja në versionin 3.2.

Ndryshuar në versionin 3.11: The original on/off option was changed to differentiate which strings are accepted.

Updates all repositories on a daily basis.

---

**Ndihmëz:** Useful if you are not using *Hook-e njoftimesh* to update Weblate repositories automatically.

---

---

**Shënim:** On/off options exist in addition to string selection for backward compatibility.

---

Mundësitë janë:

**"none"**

Pa përditësime të përditshme.

**"remote" also False**

Vetëm përditësime të largëta.

**"full" also True**

Update remotes and merge working copy.

---

**Shënim:** This requires that *Background tasks using Celery* is working, and will take effect after it is restarted.

---

## 2.16.6 AVATAR\_URL\_PREFIX

Prefix for constructing avatar URLs as: `${AVATAR_URL_PREFIX}/avatar/${MAIL_HASH}?${PARAMS}`. The following services are known to work:

**Gravatar (default), as per <https://gravatar.com/>**

```
AVATAR_URL_PREFIX = 'https://www.gravatar.com/'
```

**Libravatar, sipas <https://www.libravatar.org/>**

```
AVATAR_URL_PREFIX = 'https://www.libravatar.org/'
```

**Shihni edhe:**

*Avatar caching*, *ENABLE\_AVATARS*, *Avatars*

## 2.16.7 AUTH\_TOKEN\_VALID

Të reja në versionin 2.14.

How long the authentication token and temporary password from password reset e-mails is valid for. Set in number of seconds, defaulting to 172800 (2 days).

## 2.16.8 AUTH\_PASSWORD\_DAYS

Të reja në versionin 2.15.

How many days will Weblate reject reusing previously used password for an user.

The checking is based on the audit log, *AUDITLOG\_EXPIRY* needs to be at least same as this.

---

**Shënim:** Password changes made prior to Weblate 2.15 will not be accounted for in this policy.

---

180 ditë, si parazgjedhje..

## 2.16.9 AUTOFIX\_LIST

List of automatic fixes to apply when saving a string.

---

**Shënim:** Provide a fully-qualified path to the Python class that implementing the autofixer interface.

---

Ndreqje të mundshme:

**`weblate.trans.autofixes.whitespace.SameBookendingWhitespace`**

Matches whitespace at the start and end of the string to the source.

**`weblate.trans.autofixes.chars.ReplaceTrailingDotsWithEllipsis`**

Replaces trailing dots (...) if the source string has a corresponding ellipsis (...).

**`weblate.trans.autofixes.chars.RemoveZeroSpace`**

Removes zero-width space characters if the source does not contain any.

**`weblate.trans.autofixes.chars.RemoveControlChars`**

Removes control characters if the source does not contain any.

**`weblate.trans.autofixes.html.BleachHTML`**

Removes unsafe HTML markup from strings flagged as `safe-html` (see *HTML jo e parrezik*).

You can select which ones to use:

```
AUTOFIX_LIST = (  
    "weblate.trans.autofixes.whitespace.SameBookendingWhitespace",  
    "weblate.trans.autofixes.chars.ReplaceTrailingDotsWithEllipsis",  
)
```

### Shihni edhe:

*Automatic fixups, Custom automatic fixups*

## 2.16.10 BACKGROUND\_TASKS

Të reja në versionin 4.5.2.

Defines how often lengthy maintenance tasks should be triggered for a component.

Right now this controls:

- *Përkthim i automatizuar* add-on
- *Checks and fixups* recalculation

Possible choices:

- monthly (this is the default)
- weekly
- daily
- never

---

**Shënim:** Increasing the frequency is not recommended when Weblate contains thousands of components.

---

## 2.16.11 BASIC\_LANGUAGES

Të reja në versionin 4.4.

List of languages to offer users for starting new translation. When not specified built-in list is used which includes all commonly used languages, but without country specific variants.

This only limits non privileged users to add unwanted languages. The project admins are still presented with full selection of languages defined in Weblate.

---

**Shënim:** This does not define new languages for Weblate, it only filters existing ones in the database.

---

### Example:

```
BASIC_LANGUAGES = {"cs", "it", "ja", "en"}
```

### Shihni edhe:

*Language definitions*

### 2.16.12 BORG\_EXTRA\_ARGS

Të reja në versionin 4.9.

You can pass additional arguments to **borg create** when built-in backups are triggered.

**Example:**

```
BORG_EXTRA_ARGS = ["--exclude", "vcs/"]
```

**Shihni edhe:**

*Kopjeruajtje dhe zhvendosje e Weblate, borg create*

### 2.16.13 CACHE\_DIR

Të reja në versionin 4.16.

Directory where Weblate stores cache files. Defaults to `cache` subfolder in `DATA_DIR`.

Change this to local or temporary filesystem if `DATA_DIR` is on a network filesystem.

The Docker container uses a separate volume for this, see *Docker container volumes*.

### 2.16.14 CSP\_SCRIPT\_SRC, CSP\_IMG\_SRC, CSP\_CONNECT\_SRC, CSP\_STYLE\_SRC, CSP\_FONT\_SRC

Customize Content-Security-Policy header for Weblate. The header is automatically generated based on enabled integrations with third-party services (Matomo, Google Analytics, Sentry, ...).

All these default to empty list.

**Example:**

```
# Enable Cloudflare Javascript optimizations
CSP_SCRIPT_SRC = ["ajax.cloudflare.com"]
```

**Shihni edhe:**

*Content security policy, Content Security Policy (CSP)*

### 2.16.15 CHECK\_LIST

List of quality checks to perform on a translation.

---

**Shënim:** Provide a fully-qualified path to the Python class implementing the check interface.

---

Adjust the list of checks to include ones relevant to you.

All built-in *Kontrolle cilësie* are turned on by default, from where you can change these settings. By default they are commented out in *Sample configuration* so that default values are used. New checks then carried out for each new Weblate version.

Mund të çaktivizoni krejt kontrollet:

```
CHECK_LIST = ()
```

Mund të aktivizoni vetë, pak prej tyre:

```
CHECK_LIST = (  
    "weblate.checks.chars.BeginNewlineCheck",  
    "weblate.checks.chars.EndNewlineCheck",  
    "weblate.checks.chars.MaxLengthCheck",  
)
```

---

**Shënim:** Changing this setting only affects newly changed translations, existing checks will still be stored in the database. To also apply changes to the stored translations, run *updatechecks*.

---

### Shihni edhe:

*Kontrolle cilësie, Customizing behavior using flags*

## 2.16.16 COMMENT\_CLEANUP\_DAYS

Të reja në versionin 3.6.

Delete comments after a given number of days. Defaults to `None`, meaning no deletion at all.

## 2.16.17 COMMIT\_PENDING\_HOURS

Të reja në versionin 2.10.

Number of hours between committing pending changes by way of the background task.

### Shihni edhe:

*Component configuration, Moshë ndryshimesh për depozitim, Xhirim aktesh mirëmbajtjeje, commit\_pending*

## 2.16.18 CONTACT\_FORM

Të reja në versionin 4.6.

Configures how e-mail from the contact form is being sent. Choose a configuration that matches your mail server configuration.

### "reply-to"

The sender is used in as *Reply-To*, this is the default behaviour.

### "from"

The sender is used in as *From*. Your mail server needs to allow sending such e-mails.

## 2.16.19 DATA\_DIR

The folder Weblate stores all data in. It contains links to VCS repositories, a fulltext index and various configuration files for external tools.

Zakonisht ekzistojnë nëndrejtoritë vijuese:

### home

Home directory used for invoking scripts.

### ssh

Kyçe dhe formësim SSH-je.

### static

Default location for static Django files, specified by `STATIC_ROOT`. See *Serving static files*.

The Docker container uses a separate volume for this, see *Docker container volumes*.

**media**

Default location for Django media files, specified by `MEDIA_ROOT`. Contains uploaded screenshots, see [Visual context for strings](#).

**vcs**

Version control repositories for translations.

**backups**

Daily backup data, please check [Dumped data for backups](#) for details.

**fonts:**

User-uploaded fonts, see [Administrim shkronjash](#).

**cache**

Various caches, can be placed elsewhere using `CACHE_DIR`.

The Docker container uses a separate volume for this, see [Docker container volumes](#).

---

**Shënim:** This directory has to be writable by Weblate. Running it as uWSGI means the `www-data` user should have write access to it.

The easiest way to achieve this is to make the user the owner of the directory:

```
sudo chown www-data:www-data -R $DATA_DIR
```

---

Defaults to `/home/weblate/data`, but it is expected to be configured.

**Shihni edhe:**

[Leje sistemi kartelash](#), [Kopjeruajtje dhe zhvendosje e Weblate](#), `CACHE_DIR`

## 2.16.20 DATABASE\_BACKUP

Të reja në versionin 3.1.

Whether the database backups should be stored as plain text, compressed or skipped. The authorized values are:

- "plain"
- "compressed"
- "none"

**Shihni edhe:**

[Kopjeruajtje dhe zhvendosje e Weblate](#)

## 2.16.21 DEFAULT\_ACCESS\_CONTROL

Të reja në versionin 3.3.

The default access control setting for new projects:

- 0  
*Public*
- 1  
*Protected*
- 100  
*Private*
- 200  
*Custom*

Use *Custom* if you are managing ACL manually, which means not relying on the internal Weblate management.

**Shihni edhe:**

*Kontroll hyrjesh te projekti, Kontroll hyrjesh*

### 2.16.22 DEFAULT\_AUTO\_WATCH

Të reja në versionin 4.5.

Configures whether *Automatically watch projects on contribution* should be turned on for new users. Defaults to `True`.

**Shihni edhe:**

*Njoftime*

### 2.16.23 DEFAULT\_RESTRICTED\_COMPONENT

Të reja në versionin 4.1.

Vlera parazgjedhje për kufizim përbërësish.

**Shihni edhe:**

*Restricted access, Scope of teams*

### 2.16.24 DEFAULT\_ADD\_MESSAGE, DEFAULT\_COMMIT\_MESSAGE, DEFAULT\_MERGE\_MESSAGE

### DEFAULT\_ADDON\_MESSAGE, DEFAULT\_DELETE\_MESSAGE,

Default commit messages for different operations, please check *Component configuration* for details.

**Shihni edhe:**

*Template markup, Component configuration, Commit, add, delete, merge, add-on, and merge request messages*

### 2.16.25 DEFAULT\_ADDONS

Default add-ons to install on every created component.

---

**Shënim:** This setting affects only newly created components.

---

Shembull:

```
DEFAULT_ADDONS = {
    # Add-on with no parameters
    "weblate.flags.target_edit": {},
    # Add-on with parameters
    "weblate.autotranslate.autotranslate": {
        "mode": "suggest",
        "filter_type": "todo",
        "auto_source": "mt",
        "component": "",
        "engines": ["weblate-translation-memory"],
        "threshold": "80",
    },
}
```



**Shihni edhe:**

*install\_addon, Shitesa, WEBLATE\_ADDONS*

## 2.16.26 DEFAULT\_COMMITER\_EMAIL

Të reja në versionin 2.4.

Committer e-mail address defaulting to `noreply@weblate.org`.

**Shihni edhe:**

*DEFAULT\_COMMITER\_NAME*

## 2.16.27 DEFAULT\_COMMITER\_NAME

Të reja në versionin 2.4.

Committer name defaulting to `Weblate`.

**Shihni edhe:**

*DEFAULT\_COMMITER\_EMAIL*

## 2.16.28 DEFAULT\_LANGUAGE

Të reja në versionin 4.3.2.

Default source language to use for example in *Gjuhë burimi*.

Defaults to *en*. The matching language object needs to exist in the database.

**Shihni edhe:**

*Language definitions, Gjuhë burimi*

## 2.16.29 DEFAULT\_MERGE\_STYLE

Të reja në versionin 3.4.

Merge style for any new components.

- *rebase* - default
- *merge*

**Shihni edhe:**

*Component configuration, Stil përzierjeje*

## 2.16.30 DEFAULT\_SHARED\_TM

Të reja në versionin 3.2.

Configures default value of *Përdor kujtesë përkthimesh të përbashkët* and *Kontribuoni te kujtesë përkthimesh të përbashkët*.

### 2.16.31 DEFAULT\_TRANSLATION\_PROPAGATION

Të reja në versionin 2.5.

Default setting for translation propagation, defaults to `True`.

**Shihni edhe:**

*Component configuration, Lejo përhapje përkthimesh*

### 2.16.32 DEFAULT\_PULL\_MESSAGE

Configures the default title and message for pull requests.

### 2.16.33 ENABLE\_AVATARS

Whether to turn on Gravatar-based avatars for users. By default this is on.

Avatars are fetched and cached on the server, lowering the risk of leaking private info, speeding up the user experience.

**Shihni edhe:**

*Avatar caching, AVATAR\_URL\_PREFIX, Avatars*

### 2.16.34 ENABLE\_HOOKS

Whether to enable anonymous remote hooks.

**Shihni edhe:**

*Hook-e njoftimesh*

### 2.16.35 ENABLE\_HTTPS

Whether to send links to Weblate as HTTPS or HTTP. This setting affects sent e-mails and generated absolute URLs.

In the default configuration this is also used for several Django settings related to HTTPS - it enables secure cookies, toggles HSTS or enables redirection to HTTPS URL.

The HTTPS redirection might be problematic in some cases and you might hit issue with infinite redirection in case you are using a reverse proxy doing SSL termination which does not correctly pass protocol headers to Django. Please tweak your reverse proxy configuration to emit `X-Forwarded-Proto` or `Forwarded` headers or configure `SECURE_PROXY_SSL_HEADER` to let Django correctly detect the SSL status.

**Shihni edhe:**

`SESSION_COOKIE_SECURE,` `CSRF_COOKIE_SECURE,` `SECURE_SSL_REDIRECT,`  
`SECURE_PROXY_SSL_HEADER` *Set correct site domain*

### 2.16.36 ENABLE\_SHARING

Turn on/off the *Share* menu so users can share translation progress on social networks.

### 2.16.37 EXTRA\_HTML\_HEAD

Të reja në versionin 4.15.

Insert additional markup into HTML header. Can be used for verification of site ownership, for example:

```
EXTRA_HTML_HEAD = '<link href="https://fosstodon.org/@weblate" rel="me">'
```

**Sinjalizim:** No sanitization is performed on the string, it is inserted as is into the HTML header.

### 2.16.38 GET\_HELP\_URL

Të reja në versionin 4.5.2.

URL where support for your Weblate instance can be found.

### 2.16.39 GITEA\_CREDENTIALS

Të reja në versionin 4.12.

List for credentials for Gitea servers.

```
GITEA_CREDENTIALS = {
    "try.gitea.io": {
        "username": "weblate",
        "token": "your-api-token",
    },
    "gitea.example.com": {
        "username": "weblate",
        "token": "another-api-token",
    },
}
```

**Shihni edhe:**

*Gitea pull requests*, *Creating a Gitea personal access token*

### 2.16.40 GITLAB\_CREDENTIALS

Të reja në versionin 4.3.

List for credentials for GitLab servers.

```
GITLAB_CREDENTIALS = {
    "gitlab.com": {
        "username": "weblate",
        "token": "your-api-token",
    },
    "gitlab.example.com": {
        "username": "weblate",
        "token": "another-api-token",
    },
}
```

**Shihni edhe:**

*GitLab merge requests*, *GitLab: Personal access token*

## 2.16.41 GITHUB\_CREDENTIALS

Të reja në versionin 4.3.

List for credentials for GitHub servers.

```
GITHUB_CREDENTIALS = {
  "api.github.com": {
    "username": "weblate",
    "token": "your-api-token",
  },
  "github.example.com": {
    "username": "weblate",
    "token": "another-api-token",
  },
}
```

**Shihni edhe:**

*GitHub pull requests*, Creating a GitHub personal access token

## 2.16.42 BITBUCKETSERVER\_CREDENTIALS

Të reja në versionin 4.16.

List for credentials for Bitbucket servers.

```
BITBUCKETSERVER_CREDENTIALS = {
  "git.self-hosted.com": {
    "username": "weblate",
    "token": "http-access-token",
  },
}
```

**Shihni edhe:**

*Bitbucket Server pull requests*, Bitbucket: HTTP access token

## 2.16.43 GOOGLE\_ANALYTICS\_ID

Google Analytics ID to turn on monitoring of Weblate using Google Analytics.

## 2.16.44 HIDE\_REPO\_CREDENTIALS

Hide repository credentials from the web interface. In case you have repository URL with user and password, Weblate will hide it when related info is shown to users.

For example instead of `https://user:password@git.example.com/repo.git` it will show just `https://git.example.com/repo.git`. It tries to clean up VCS error messages too in a similar manner.

---

**Shënim:** Kjo është e aktivizuar, si parazgjedhje.

---

### 2.16.45 HIDE\_VERSION

Të reja në versionin 4.3.1.

Hides version information from unauthenticated users. This also makes all documentation links point to latest version instead of the documentation matching currently installed version.

Hiding version is recommended security practice in some corporations, but it doesn't prevent attacker to figure out version by probing the behavior.

---

**Shënim:** Kjo është e çaktivizuar, si parazgjedhje.

---

### 2.16.46 INTERLEDGER\_PAYMENT\_POINTERS

Të reja në versionin 4.12.1.

List of Interledger Payment Pointers (ILPs) for Web Monetization.

If multiple are specified, probabilistic revenue sharing is achieved by selecting one randomly.

Please check <<https://webmonetization.org/>> for more details.

---

**Ndihmëz:** The default value lets users fund Weblate itself.

---

### 2.16.47 IP\_BEHIND\_REVERSE\_PROXY

Të reja në versionin 2.14.

Indicates whether Weblate is running behind a reverse proxy.

If set to `True`, Weblate gets IP address from a header defined by `IP_PROXY_HEADER`.

**Sinjalizim:** Ensure you are actually using a reverse proxy and that it sets this header, otherwise users will be able to fake the IP address.

---

**Shënim:** Kjo s'është e aktivizuar, si parazgjedhje.

---

**Shihni edhe:**

*Running behind reverse proxy, Rate limiting, IP\_PROXY\_HEADER, IP\_PROXY\_OFFSET*

### 2.16.48 IP\_PROXY\_HEADER

Të reja në versionin 2.14.

Indicates which header Weblate should obtain the IP address from when `IP_BEHIND_REVERSE_PROXY` is turned on.

Defaults to `HTTP_X_FORWARDED_FOR`.

**Shihni edhe:**

*Running behind reverse proxy, Rate limiting, SECURE\_PROXY\_SSL\_HEADER, IP\_BEHIND\_REVERSE\_PROXY, IP\_PROXY\_OFFSET*

## 2.16.49 IP\_PROXY\_OFFSET

Të reja në versionin 2.14.

Indicates which part of `IP_PROXY_HEADER` is used as client IP address.

Depending on your setup, this header might consist of several IP addresses, (for example X-Forwarded-For: a, b, client-ip) and you can configure which address from the header is used as client IP address here.

**Sinjalizim:** Setting this affects the security of your installation, you should only configure it to use trusted proxies for determining IP address.

0, si parazgjedhje.

**Shihni edhe:**

*Running behind reverse proxy*, *Rate limiting*, `SECURE_PROXY_SSL_HEADER`, `IP_BEHIND_REVERSE_PROXY`, `IP_PROXY_HEADER`

## 2.16.50 LEGAL\_TOS\_DATE

Të reja në versionin 4.15.

---

**Shënim:** You need *Ligjore* installed to make this work.

---

Date of last update of terms of service documents. Whenever the date changes, users are required to agree with the terms of service.

```
from datetime import date

LEGAL_TOS_DATE = date(2022, 2, 2)
```

## 2.16.51 LEGAL\_URL

Të reja në versionin 3.5.

URL where your Weblate instance shows its legal documents.

---

**Ndihmëz:** Useful if you host your legal documents outside Weblate for embedding them inside Weblate, please check *Ligjore* for details.

---

Shembull:

```
LEGAL_URL = "https://weblate.org/terms/"
```

**Shihni edhe:**

`PRIVACY_URL`

## 2.16.52 LICENSE\_EXTRA

Additional licenses to include in the license choices.

---

**Shënim:** Each license definition should be tuple of its short name, a long name and an URL.

---

Për shembull:

```
LICENSE_EXTRA = [
    (
        "AGPL-3.0",
        "GNU Affero General Public License v3.0",
        "https://www.gnu.org/licenses/agpl-3.0-standalone.html",
    ),
]
```

## 2.16.53 LICENSE\_FILTER

Ndryshuar në versionin 4.3: Setting this to blank value now disables license alert.

Filter list of licenses to show. This also disables the license alert when set to empty.

---

**Shënim:** This filter uses the short license names.

---

Për shembull:

```
LICENSE_FILTER = {"AGPL-3.0", "GPL-3.0-or-later"}
```

Following disables the license alert:

```
LICENSE_FILTER = set()
```

**Shihni edhe:**

alerts

## 2.16.54 LICENSE\_REQUIRED

Defines whether the license attribute in *Component configuration* is required.

---

**Shënim:** This is off by default.

---

## 2.16.55 LIMIT\_TRANSLATION\_LENGTH\_BY\_SOURCE\_LENGTH

Whether the length of a given translation should be limited. The restriction is the length of the source string × 10 characters.

---

**Ndihmëz:** Set this to `False` to allow longer translations (up to 10,000 characters) irrespective of source string length.

---



---

**Shënim:** `True`, si parazgjedhje.

---

## 2.16.56 LOCALIZE\_CDN\_URL and LOCALIZE\_CDN\_PATH

These settings configure the *CDN përthimesh JavaScript* add-on. *LOCALIZE\_CDN\_URL* defines root URL where the localization CDN is available and *LOCALIZE\_CDN\_PATH* defines path where Weblate should store generated files which will be served at the *LOCALIZE\_CDN\_URL*.

---

**Ndihmëz:** On Hosted Weblate, this uses `https://weblate-cdn.com/`.

---

**Shihni edhe:**

*CDN përthimesh JavaScript*

## 2.16.57 LOGIN\_REQUIRED\_URLS

A list of URLs you want to require signing in. (Besides the standard rules built into Weblate).

---

**Ndihmëz:** This allows you to password protect a whole installation using:

```
LOGIN_REQUIRED_URLS = (r"/(.*)$",)
REST_FRAMEWORK["DEFAULT_PERMISSION_CLASSES"] = [
    "rest_framework.permissions.IsAuthenticated"
]
```

---

**Ndihmëz:** It is desirable to lock down API access as well, as shown in the above example.

---

**Shihni edhe:**

*REQUIRE\_LOGIN*

## 2.16.58 LOGIN\_REQUIRED\_URLS\_EXCEPTIONS

List of exceptions for *LOGIN\_REQUIRED\_URLS*. If not specified, users are allowed to access the sign in page.

Some of exceptions you might want to include:

```
LOGIN_REQUIRED_URLS_EXCEPTIONS = (
    r"/accounts/(.*)$", # Required for sign in
    r"/static/(.*)$", # Required for development mode
    r"/widgets/(.*)$", # Allowing public access to widgets
    r"/data/(.*)$", # Allowing public access to data exports
    r"/hooks/(.*)$", # Allowing public access to notification hooks
    r"/api/(.*)$", # Allowing access to API
    r"/js/i18n/$", # JavaScript localization
)
```



### 2.16.59 MATOMO\_SITE\_ID

ID of a site in Matomo (formerly Piwik) you want to track.

---

**Shënim:** This integration does not support the Matomo Tag Manager.

---

**Shihni edhe:**

*MATOMO\_URL*

### 2.16.60 MATOMO\_URL

Full URL (including trailing slash) of a Matomo (formerly Piwik) installation you want to use to track Weblate use. Please check <<https://matomo.org/>> for more details.

---

**Ndihmëz:** This integration does not support the Matomo Tag Manager.

---

Për shembull:

```
MATOMO_SITE_ID = 1
MATOMO_URL = "https://example.matomo.cloud/"
```

**Shihni edhe:**

*MATOMO\_SITE\_ID*

### 2.16.61 NEARBY\_MESSAGES

How many strings to show around the currently translated string. This is just a default value, users can adjust this in *Profil përdoruesi*.

### 2.16.62 DEFAULT\_PAGE\_LIMIT

Të reja në versionin 4.7.

Default number of elements to display when pagination is active.

### 2.16.63 PAGURE\_CREDENTIALS

Të reja në versionin 4.3.2.

List for credentials for Pagure servers.

```
PAGURE_CREDENTIALS = {
    "pagure.io": {
        "username": "weblate",
        "token": "your-api-token",
    },
    "pagure.example.com": {
        "username": "weblate",
        "token": "another-api-token",
    },
}
```

**Shihni edhe:**

*Pagure merge requests*, *Pagure API*

## 2.16.64 PRIVACY\_URL

Të reja në versionin 4.8.1.

URL where your Weblate instance shows its privacy policy.

---

**Ndihmëz:** Useful if you host your legal documents outside Weblate for embedding them inside Weblate, please check *Ligjore* for details.

---

Shembull:

```
PRIVACY_URL = "https://weblate.org/terms/"
```

**Shihni edhe:**

*LEGAL\_URL*

## 2.16.65 PRIVATE\_COMMIT\_EMAIL\_OPT\_IN

Të reja në versionin 4.15.

Configures whether the private commit e-mail is opt-in or opt-out (by default it is opt-out).

**Shihni edhe:**

*Profil*, *PRIVATE\_COMMIT\_EMAIL\_TEMPLATE*

## 2.16.66 PRIVATE\_COMMIT\_EMAIL\_TEMPLATE

Të reja në versionin 4.15.

Template to generate private commit e-mail for an user. Defaults to "{username}@users.noreply.{site\_domain}".

Set to blank string to disable.

---

**Shënim:** Using different commit e-mail is opt-in for users unless configured by *PRIVATE\_COMMIT\_EMAIL\_OPT\_IN*. Users can configure commit e-mail in the *Profil*.

---

## 2.16.67 PROJECT\_BACKUP\_KEEP\_COUNT

Të reja në versionin 4.14.

Defines how many backups per project are kept on the server. It defaults to 3.

**Shihni edhe:**

*Project level backups*

## 2.16.68 PROJECT\_BACKUP\_KEEP\_DAYS

Të reja në versionin 4.14.

Defines how long the project backups will be kept on the server. Defaults to 30 days.

**Shihni edhe:**

*Project level backups*

## 2.16.69 PROJECT\_NAME\_RESTRICT\_RE

Të reja në versionin 4.15.

Defines a regular expression to restrict project naming. Any matching names will be rejected.

**Shihni edhe:**

*Emër projekti*

## 2.16.70 PROJECT\_WEB\_RESTRICT\_HOST

Të reja në versionin 4.16.2.

Reject using certain hosts in project website. Any subdomain is matched, so including `example.com` will block `test.example.com` as well. The list should contain lower case strings only, the parsed domain is lower cased before matching.

Default configuration:

```
PROJECT_WEB_RESTRICT_HOST = {"localhost"}
```

**Shihni edhe:**

*Sajt projekti PROJECT\_WEB\_RESTRICT\_NUMERIC, PROJECT\_WEB\_RESTRICT\_RE,*

## 2.16.71 PROJECT\_WEB\_RESTRICT\_NUMERIC

Të reja në versionin 4.16.2.

Reject using numeric IP address in project website. Enabled by default.

**Shihni edhe:**

*Sajt projekti PROJECT\_WEB\_RESTRICT\_HOST, PROJECT\_WEB\_RESTRICT\_RE,*

## 2.16.72 PROJECT\_WEB\_RESTRICT\_RE

Të reja në versionin 4.15.

Defines a regular expression to restrict project websites. Any matching URLs will be rejected.

**Shihni edhe:**

*Sajt projekti PROJECT\_WEB\_RESTRICT\_HOST, PROJECT\_WEB\_RESTRICT\_NUMERIC*

### 2.16.73 RATELIMIT\_ATTEMPTS

Të reja në versionin 3.2.

Maximum number of authentication attempts before rate limiting is applied.

5, si parazgjedhje.

**Shihni edhe:**

*Rate limiting*, *RATELIMIT\_WINDOW*, *RATELIMIT\_LOCKOUT*

### 2.16.74 RATELIMIT\_WINDOW

Të reja në versionin 3.2.

How long authentication is accepted after rate limiting applies.

An amount of seconds defaulting to 300 (5 minutes).

**Shihni edhe:**

*Rate limiting*, *RATELIMIT\_ATTEMPTS*, *RATELIMIT\_LOCKOUT*

### 2.16.75 RATELIMIT\_LOCKOUT

Të reja në versionin 3.2.

How long authentication is locked after rate limiting applies.

An amount of seconds defaulting to 600 (10 minutes).

**Shihni edhe:**

*Rate limiting*, *RATELIMIT\_ATTEMPTS*, *RATELIMIT\_WINDOW*

### 2.16.76 REGISTRATION\_ALLOW\_BACKENDS

Të reja në versionin 4.1.

List of authentication backends to allow registration from. This only limits new registrations, users can still authenticate and add authentication using all configured authentication backends.

It is recommended to keep *REGISTRATION\_OPEN* enabled while limiting registration backends, otherwise users will be able to register, but Weblate will not show links to register in the user interface.

Shembull:

```
REGISTRATION_ALLOW_BACKENDS = ["azuread-oauth2", "azuread-tenant-oauth2"]
```

---

**Ndihmëz:** The backend names match names used in URL for authentication.

---

**Shihni edhe:**

*REGISTRATION\_OPEN*, *Mirëfilltësim*

### 2.16.77 REGISTRATION\_CAPTCHA

A value of either `True` or `False` indicating whether registration of new accounts is protected by CAPTCHA. This setting is optional, and a default of `True` will be assumed if it is not supplied.

If turned on, a CAPTCHA is added to all pages where a users enters their e-mail address:

- Regjistrim llogarie të re.
- Rimarrje fjalëkalimesh.
- Shtim email-i te një llogari.
- Formular kontaktesh për përdorues që s'kanë bërë hyrjen.

### 2.16.78 REGISTRATION\_EMAIL\_MATCH

Të reja në versionin 2.17.

Allows you to filter which e-mail addresses can register.

Defaults to `.*`, which allows any e-mail address to be registered.

You can use it to restrict registration to a single e-mail domain:

```
REGISTRATION_EMAIL_MATCH = r"^.*@weblate\.org$"
```

### 2.16.79 REGISTRATION\_OPEN

Whether registration of new accounts is currently permitted. This optional setting can remain the default `True`, or changed to `False`.

This setting affects built-in authentication by e-mail address or through the Python Social Auth (you can whitelist certain back-ends using `REGISTRATION_ALLOW_BACKENDS`).

---

**Shënim:** If using third-party authentication methods such as *Mirëfilltësim LDAP*, it just hides the registration form, but new users might still be able to sign in and create accounts.

---

**Shihni edhe:**

`REGISTRATION_ALLOW_BACKENDS`, `REGISTRATION_EMAIL_MATCH`, *Mirëfilltësim*

### 2.16.80 REGISTRATION\_REBIND

Të reja në versionin 4.16.

Allow rebinding authentication backends for existing users. Turn this on when migrating between authentication providers.

---

**Shënim:** Disabled by default to not allow adding other authentication backends to existing account. Rebinding can lead to account compromise when using more third-party authentication backends.

---

### 2.16.81 REPOSITORY\_ALERT\_THRESHOLD

Të reja në versionin 4.0.2.

Threshold for triggering an alert for outdated repositories, or ones that contain too many changes. Defaults to 25.

**Shihni edhe:**

alerts

### 2.16.82 REQUIRE\_LOGIN

Të reja në versionin 4.1.

This enables `LOGIN_REQUIRED_URLS` and configures REST framework to require authentication for all API endpoints.

---

**Shënim:** This is implemented in the *Sample configuration*. For Docker, use `WEBLATE_REQUIRE_LOGIN`.

---

### 2.16.83 SENTRY\_DSN

Të reja në versionin 3.9.

Sentry DSN to use for *Collecting error reports*.

**Shihni edhe:**

Django integration for Sentry

### 2.16.84 SESSION\_COOKIE\_AGE\_AUTHENTICATED

Të reja në versionin 4.3.

Set session expiry for authenticated users. This complements `SESSION_COOKIE_AGE` which is used for unauthenticated users.

**Shihni edhe:**

`SESSION_COOKIE_AGE`

### 2.16.85 SIMPLIFY\_LANGUAGES

Use simple language codes for default language/country combinations. For example an `fr_FR` translation will use the `fr` language code. This is usually the desired behavior, as it simplifies listing languages for these default combinations.

Turn this off if you want to different translations for each variant.

## 2.16.86 SITE\_DOMAIN

Configures site domain. This is necessary to produce correct absolute links in many scopes (for example activation e-mails, notifications or RSS feeds).

In case Weblate is running on non-standard port, include it here as well.

**Shembuj:**

```
# Production site with domain name
SITE_DOMAIN = "weblate.example.com"

# Local development with IP address and port
SITE_DOMAIN = "127.0.0.1:8000"
```

**Shënim:** This setting should only contain the domain name. For configuring protocol, (enabling and enforcing HTTPS) use `ENABLE_HTTPS` and for changing URL, use `URL_PREFIX`.

**Ndihmëz:** On a Docker container, the site domain is configured through `WEBLATE_ALLOWED_HOSTS`.

**Shihni edhe:**

*Set correct site domain, Allowed hosts setup, Formësoni si duhet HTTPS-në `WEBLATE_SITE_DOMAIN`, `ENABLE_HTTPS`*

## 2.16.87 SITE\_TITLE

Site title to be used for the website and sent e-mails.

## 2.16.88 SPECIAL\_CHARS

Additional characters to include in the visual keyboard, *Tastierë pamore*.

Vlera parazgjedhje është:

```
SPECIAL_CHARS = ("\t", "\n", "\u00a0", "...")
```

## 2.16.89 SINGLE\_PROJECT

Të reja në versionin 3.8.

Redirects users directly to a project or component instead of showing the dashboard. You can either set it to `True` and in this case it only works in case there is actually only single project in Weblate. Alternatively set the project slug, and it will redirect unconditionally to this project.

Ndryshuar në versionin 3.11: The setting now also accepts a project slug, to force displaying that single project.

**Shembull:**

```
SINGLE_PROJECT = "test"
```

## 2.16.90 SSH\_EXTRA\_ARGS

Të reja në versionin 4.9.

Allows to add custom parameters when Weblate is invoking SSH. This is useful when connecting to servers using legacy encryption or other non-standard features.

For example when SSH connection in Weblate fails with *Unable to negotiate with legacyhost: no matching key exchange method found. Their offer: diffie-hellman-group1-sha1*, you can enable that using:

```
SSH_EXTRA_ARGS = "-oKexAlgorithms=+diffie-hellman-group1-sha1"
```

---

**Ndihmëz:** The string is evaluated by shell, so make sure to quote any whitespace and special characters.

---

**Shihni edhe:**

[OpenSSH Legacy Options](#)

## 2.16.91 STATUS\_URL

The URL where your Weblate instance reports its status.

## 2.16.92 SUGGESTION\_CLEANUP\_DAYS

Të reja në versionin 3.2.1.

Automatically deletes suggestions after a given number of days. Defaults to `None`, meaning no deletions.

## 2.16.93 UPDATE\_LANGUAGES

Të reja në versionin 4.3.2.

Controls whether languages database should be updated when running database migration and is enabled by default. This setting has no effect on invocation of `setuplang`.

**Sinjalizim:** The languages display might become inconsistent with this. Weblate language definitions extend over time and it will not display language code for the defined languages.

**Shihni edhe:**

[Built-in language definitions](#)

## 2.16.94 URL\_PREFIX

This setting allows you to run Weblate under some path (otherwise it relies on being run from the webserver root).

---

**Shënim:** To use this setting, you also need to configure your server to strip this prefix. For example with WSGI, this can be achieved by setting `WSGIScriptAlias`.

---

---

**Ndihmëz:** Prefiksi duhet të fillojë me një `/`.

---

Shembull:



```
URL_PREFIX = "/translations"
```

**Shënim:** This setting does not work with Django's built-in server, you would have to adjust `urls.py` to contain this prefix.

### 2.16.95 VCS\_API\_DELAY

Të reja në versionin 4.15.1.

Configures minimal delay in seconds between third-party API calls in *GitHub pull requests*, *GitLab merge requests*, *Gitea pull requests*, and *Pagure merge requests*.

This rate-limits API calls from Weblate to these services to avoid overloading them.

If you are being limited by secondary rate limiter at GitHub, increasing this might help.

The default value is 10.

### 2.16.96 VCS\_BACKENDS

Configuration of available VCS backends.

**Shënim:** Weblate tries to use all supported back-ends you have the tools for.

**Ndihmëz:** You can limit choices or add custom VCS back-ends by using this.

```
VCS_BACKENDS = ("weblate.vcs.git.GitRepository",)
```

**Shihni edhe:**

*Integrim kontrolli versioni*

### 2.16.97 VCS\_CLONE\_DEPTH

Të reja në versionin 3.10.2.

Configures how deep cloning of repositories Weblate should do.

**Shënim:** Currently this is only supported in *Git*. By default Weblate does shallow clones of the repositories to make cloning faster and save disk space. Depending on your usage (for example when using custom *Shtesa*), you might want to increase the depth or turn off shallow clones completely by setting this to 0.

**Ndihmëz:** In case you get `fatal: protocol error: expected old/new/ref, got 'shallow <commit hash>'` error when pushing from Weblate, turn off shallow clones completely by setting:

```
VCS_CLONE_DEPTH = 0
```

## 2.16.98 WEBLATE\_ADDONS

List of add-ons available for use. To use them, they have to be enabled for a given translation component. By default this includes all built-in add-ons, when extending the list you will probably want to keep existing ones enabled, for example:

```
WEBLATE_ADDONS = (  
    # Built-in add-ons  
    "weblate.addons.gettext.GenerateMoAddon",  
    "weblate.addons.gettext.UpdateLinguasAddon",  
    "weblate.addons.gettext.UpdateConfigureAddon",  
    "weblate.addons.gettext.MsgmergeAddon",  
    "weblate.addons.gettext.GettextCustomizeAddon",  
    "weblate.addons.gettext.GettextAuthorComments",  
    "weblate.addons.cleanup.CleanupAddon",  
    "weblate.addons.consistency.LanguangeConsistencyAddon",  
    "weblate.addons.discovery.DiscoveryAddon",  
    "weblate.addons.flags.SourceEditAddon",  
    "weblate.addons.flags.TargetEditAddon",  
    "weblate.addons.flags.SameEditAddon",  
    "weblate.addons.flags.BulkEditAddon",  
    "weblate.addons.generate.GenerateFileAddon",  
    "weblate.addons.json.JSONCustomizeAddon",  
    "weblate.addons.xml.XMLCustomizeAddon",  
    "weblate.addons.properties.PropertiesSortAddon",  
    "weblate.addons.git.GitSquashAddon",  
    "weblate.addons.removal.RemoveComments",  
    "weblate.addons.removal.RemoveSuggestions",  
    "weblate.addons.resx.ResxUpdateAddon",  
    "weblate.addons.autotranslate.AutoTranslateAddon",  
    "weblate.addons.yaml.YAMLCustomizeAddon",  
    "weblate.addons.cdn.CDNJSAddon",  
    # Add-on you want to include  
    "weblate.addons.example.ExampleAddon",  
)
```

---

**Shënim:** Removing the add-on from the list does not uninstall it from the components. Weblate will crash in that case. Please uninstall add-on from all components prior to removing it from this list.

---

### Shihni edhe:

*Shtesa, DEFAULT\_ADDONS*

## 2.16.99 WEBLATE\_EXPORTERS

Të reja në versionin 4.2.

List of a available exporters offering downloading translations or glossaries in various file formats.

### Shihni edhe:

*Formate të mbuluar kartelash*

### 2.16.100 WEBLATE\_FORMATS

Të reja në versionin 3.0.

Listë formatesh kartelash që mund të përdoren.

---

**Shënim:** The default list already has the common formats.

---

**Shihni edhe:**

*Formate të mbuluar kartelash*

### 2.16.101 WEBLATE\_MACHINERY

Të reja në versionin 4.13.

List of machinery services available for use.

**Shihni edhe:**

*Configuring automatic suggestions*

### 2.16.102 WEBLATE\_GPG\_IDENTITY

Të reja në versionin 3.1.

Identity used by Weblate to sign Git commits, for example:

```
WEBLATE_GPG_IDENTITY = "Weblate <weblate@example.com>"
```

The Weblate GPG keyring is searched for a matching key (home/.gnupg under *DATA\_DIR*). If not found, a key is generated, please check *Signing Git commits with GnuPG* for more details.

**Shihni edhe:**

*Signing Git commits with GnuPG*

### 2.16.103 WEBSITE\_REQUIRED

Defines whether *Sajt projekti* has to be specified when creating a project. Turned on by default as that suits public server setups.

## 2.17 Sample configuration

The following example is shipped as `weblate/settings_example.py` with Weblate:

```
# Copyright © Michal Čihař <michal@weblate.org>
#
# SPDX-License-Identifier: GPL-3.0-or-later

import os
import platform
from logging.handlers import SysLogHandler

# Title of site to use
SITE_TITLE = "Weblate"
```

(vazhdon në faqen pasuese)

(vazhduar nga faqja e mëparshme)

```

# Site domain
SITE_DOMAIN = ""

# Whether site uses https
ENABLE_HTTPS = False

#
# Django settings for Weblate project.
#

DEBUG = True

ADMINS = (
    # ("Your Name", "your_email@example.com"),
)

MANAGERS = ADMINS

DATABASES = {
    "default": {
        # Use "postgresql" or "mysql".
        "ENGINE": "django.db.backends.postgresql",
        # Database name.
        "NAME": "weblate",
        # Database user.
        "USER": "weblate",
        # Name of role to alter to set parameters in PostgreSQL,
        # use in case role name is different than user used for authentication.
        # "ALTER_ROLE": "weblate",
        # Database password.
        "PASSWORD": "",
        # Set to empty string for localhost.
        "HOST": "127.0.0.1",
        # Set to empty string for default.
        "PORT": "",
        # Customizations for databases.
        "OPTIONS": {
            # In case of using an older MySQL server,
            # which has MyISAM as a default storage
            # "init_command": "SET storage_engine=INNODB",
            # Uncomment for MySQL older than 5.7:
            # "init_command": "SET sql_mode='STRICT_TRANS_TABLES'",
            # Set emoji capable charset for MySQL:
            # "charset": "utf8mb4",
            # Change connection timeout in case you get MySQL gone away error:
            # "connect_timeout": 28800,
        },
        # Persistent connections
        "CONN_MAX_AGE": 0,
        # Disable server-side cursors, might be needed with pgbouncer
        "DISABLE_SERVER_SIDE_CURSORS": False,
    }
}

# Data directory, you can use following for the development purposes:
# os.path.join(os.path.dirname(os.path.dirname(os.path.abspath(__file__))), "data")
DATA_DIR = "/home/weblate/data"
CACHE_DIR = f"{DATA_DIR}/cache"

# Local time zone for this installation. Choices can be found here:
# http://en.wikipedia.org/wiki/List_of_tz_zones_by_name

```

(vazhdon në faqen pasuese)

(vazhduar nga faqja e mëparshme)

```

# although not all choices may be available on all operating systems.
# In a Windows environment this must be set to your system time zone.
TIME_ZONE = "UTC"

# Language code for this installation. All choices can be found here:
# http://www.i18nguy.com/unicode/language-identifiers.html
LANGUAGE_CODE = "en-us"

LANGUAGES = (
    ("ar", "العربية"),
    ("az", "Azərbaycan"),
    ("be", "Беларуская"),
    ("be@latin", "Biełaruskaja"),
    ("bg", "Български"),
    ("br", "Brezhoneg"),
    ("ca", "Català"),
    ("cs", "Čeština"),
    ("da", "Dansk"),
    ("de", "Deutsch"),
    ("en", "English"),
    ("el", "Ελληνικά"),
    ("en-gb", "English (United Kingdom)"),
    ("es", "Español"),
    ("fi", "Suomi"),
    ("fr", "Français"),
    ("gl", "Galego"),
    ("he", "עברית"),
    ("hu", "Magyar"),
    ("hr", "Hrvatski"),
    ("id", "Indonesia"),
    ("is", "Íslenska"),
    ("it", "Italiano"),
    ("ja", "日本語"),
    ("kab", "Taqbaylit"),
    ("kk", "Қазақ тілі"),
    ("ko", "한국어"),
    ("nb", "Norsk bokmål"),
    ("nl", "Nederlands"),
    ("pl", "Polski"),
    ("pt", "Português"),
    ("pt-br", "Português brasileiro"),
    ("ro", "Română"),
    ("ru", "Русский"),
    ("sk", "Slovenčina"),
    ("sl", "Slovenščina"),
    ("sq", "Shqip"),
    ("sr", "Српски"),
    ("sr-latn", "Srpski"),
    ("sv", "Svenska"),
    ("th", "ไทย"),
    ("tr", "Türkçe"),
    ("uk", "Українська"),
    ("zh-hans", "简体中文"),
    ("zh-hant", "繁體中文"),
)

SITE_ID = 1

# If you set this to False, Django will make some optimizations so as not
# to load the internationalization machinery.
USE_I18N = True

```

(vazhdon në faqen pasuese)

(vazhduar nga faqja e mëparshme)

```

# If you set this to False, Django will not format dates, numbers and
# calendars according to the current locale.
USE_L10N = True

# If you set this to False, Django will not use timezone-aware datetimes.
USE_TZ = True

# Type of automatic primary key, introduced in Django 3.2
DEFAULT_AUTO_FIELD = "django.db.models.AutoField"

# URL prefix to use, please see documentation for more details
URL_PREFIX = ""

# Absolute filesystem path to the directory that will hold user-uploaded files.
MEDIA_ROOT = os.path.join(DATA_DIR, "media")

# URL that handles the media served from MEDIA_ROOT. Make sure to use a
# trailing slash.
MEDIA_URL = f"{URL_PREFIX}/media/"

# Absolute path to the directory static files should be collected to.
# Don't put anything in this directory yourself; store your static files
# in apps' "static/" subdirectories and in STATICFILES_DIRS.
STATIC_ROOT = os.path.join(CACHE_DIR, "static")

# URL prefix for static files.
STATIC_URL = f"{URL_PREFIX}/static/"

# Additional locations of static files
STATICFILES_DIRS = (
    # Put strings here, like "/home/html/static" or "C:/www/django/static".
    # Always use forward slashes, even on Windows.
    # Don't forget to use absolute paths, not relative paths.
)

# List of finder classes that know how to find static files in
# various locations.
STATICFILES_FINDERS = (
    "django.contrib.staticfiles.finders.FileSystemFinder",
    "django.contrib.staticfiles.finders.AppDirectoriesFinder",
    "compressor.finders.CompressorFinder",
)

# Make this unique, and don't share it with anybody.
# You can generate it using weblate-generate-secret-key
SECRET_KEY = ""

TEMPLATES = [
    {
        "BACKEND": "django.template.backends.django.DjangoTemplates",
        "OPTIONS": {
            "context_processors": [
                "django.contrib.auth.context_processors.auth",
                "django.template.context_processors.debug",
                "django.template.context_processors.i18n",
                "django.template.context_processors.request",
                "django.template.context_processors.csrf",
                "django.contrib.messages.context_processors.messages",
                "weblate.trans.context_processors.weblate_context",
            ],
        },
    },
]

```

(vazhdon në faqen pasuese)

(vazhduar nga faqja e mëparshme)

```

    },
    "APP_DIRS": True,
}
]

# GitHub username and token for sending pull requests.
# Please see the documentation for more details.
GITHUB_CREDENTIALS = {}

# GitLab username and token for sending merge requests.
# Please see the documentation for more details.
GITLAB_CREDENTIALS = {}

# Bitbucket username and token for sending merge requests.
# Please see the documentation for more details.
BITBUCKETSERVER_CREDENTIALS = {}

# Authentication configuration
AUTHENTICATION_BACKENDS = (
    "social_core.backends.email.EmailAuth",
    # "social_core.backends.google.GoogleOAuth2",
    # "social_core.backends.github.GithubOAuth2",
    # "social_core.backends.bitbucket.BitbucketOAuth2",
    # "social_core.backends.suse.OpenSUSEOpenId",
    # "social_core.backends.ubuntu.UbuntuOpenId",
    # "social_core.backends.fedora.FedoraOpenId",
    # "social_core.backends.facebook.FacebookOAuth2",
    "weblate.accounts.auth.WeblateUserBackend",
)

# Custom user model
AUTH_USER_MODEL = "weblate_auth.User"

# Social auth backends setup
SOCIAL_AUTH_GITHUB_KEY = ""
SOCIAL_AUTH_GITHUB_SECRET = ""
SOCIAL_AUTH_GITHUB_SCOPE = ["user:email"]

SOCIAL_AUTH_GITHUB_ORG_KEY = ""
SOCIAL_AUTH_GITHUB_ORG_SECRET = ""
SOCIAL_AUTH_GITHUB_ORG_NAME = ""

SOCIAL_AUTH_GITHUB_TEAM_KEY = ""
SOCIAL_AUTH_GITHUB_TEAM_SECRET = ""
SOCIAL_AUTH_GITHUB_TEAM_ID = ""

SOCIAL_AUTH_BITBUCKET_OAUTH2_KEY = ""
SOCIAL_AUTH_BITBUCKET_OAUTH2_SECRET = ""
SOCIAL_AUTH_BITBUCKET_OAUTH2_VERIFIED_EMAILS_ONLY = True

SOCIAL_AUTH_FACEBOOK_KEY = ""
SOCIAL_AUTH_FACEBOOK_SECRET = ""
SOCIAL_AUTH_FACEBOOK_SCOPE = ["email", "public_profile"]
SOCIAL_AUTH_FACEBOOK_PROFILE_EXTRA_PARAMS = {"fields": "id,name,email"}

SOCIAL_AUTH_GOOGLE_OAUTH2_KEY = ""
SOCIAL_AUTH_GOOGLE_OAUTH2_SECRET = ""

# Social auth settings
SOCIAL_AUTH_PIPELINE = (

```

(vazhdon në faqen pasuese)

(vazhduar nga faqja e mëparshme)

```

    "social_core.pipeline.social_auth.social_details",
    "social_core.pipeline.social_auth.social_uid",
    "social_core.pipeline.social_auth.auth_allowed",
    "social_core.pipeline.social_auth.social_user",
    "weblate.accounts.pipeline.store_params",
    "weblate.accounts.pipeline.verify_open",
    "social_core.pipeline.user.get_username",
    "weblate.accounts.pipeline.require_email",
    "social_core.pipeline.mail.mail_validation",
    "weblate.accounts.pipeline.revoke_mail_code",
    "weblate.accounts.pipeline.ensure_valid",
    "weblate.accounts.pipeline.remove_account",
    "social_core.pipeline.social_auth.associate_by_email",
    "weblate.accounts.pipeline.reauthenticate",
    "weblate.accounts.pipeline.verify_username",
    "social_core.pipeline.user.create_user",
    "social_core.pipeline.social_auth.associate_user",
    "social_core.pipeline.social_auth.load_extra_data",
    "weblate.accounts.pipeline.cleanup_next",
    "weblate.accounts.pipeline.user_full_name",
    "weblate.accounts.pipeline.store_email",
    "weblate.accounts.pipeline.notify_connect",
    "weblate.accounts.pipeline.password_reset",
)
SOCIAL_AUTH_DISCONNECT_PIPELINE = (
    "social_core.pipeline.disconnect.allowed_to_disconnect",
    "social_core.pipeline.disconnect.get_entries",
    "social_core.pipeline.disconnect.revoke_tokens",
    "weblate.accounts.pipeline.cycle_session",
    "weblate.accounts.pipeline.adjust_primary_mail",
    "weblate.accounts.pipeline.notify_disconnect",
    "social_core.pipeline.disconnect.disconnect",
    "weblate.accounts.pipeline.cleanup_next",
)

# Custom authentication strategy
SOCIAL_AUTH_STRATEGY = "weblate.accounts.strategy.WeblateStrategy"

# Raise exceptions so that we can handle them later
SOCIAL_AUTH_RAISE_EXCEPTIONS = True

SOCIAL_AUTH_EMAIL_VALIDATION_FUNCTION = "weblate.accounts.pipeline.send_validation"
SOCIAL_AUTH_EMAIL_VALIDATION_URL = f"{URL_PREFIX}/accounts/email-sent/"
SOCIAL_AUTH_LOGIN_ERROR_URL = f"{URL_PREFIX}/accounts/login/"
SOCIAL_AUTH_EMAIL_FORM_URL = f"{URL_PREFIX}/accounts/email/"
SOCIAL_AUTH_NEW_ASSOCIATION_REDIRECT_URL = f"{URL_PREFIX}/accounts/profile/#account
↪"
SOCIAL_AUTH_PROTECTED_USER_FIELDS = ("email",)
SOCIAL_AUTH_SLUGIFY_USERNAMES = True
SOCIAL_AUTH_SLUGIFY_FUNCTION = "weblate.accounts.pipeline.slugify_username"

# Password validation configuration
AUTH_PASSWORD_VALIDATORS = [
    {
        "NAME": "django.contrib.auth.password_validation.
↪UserAttributeSimilarityValidator" # noqa: E501, pylint: disable=line-too-long
    },
    {
        "NAME": "django.contrib.auth.password_validation.MinimumLengthValidator",
        "OPTIONS": {"min_length": 10},
    },
]

```

(vazhdon në faqen pasuese)



(vazhduar nga faqja e mëparshme)

```

{ "NAME": "django.contrib.auth.password_validation.CommonPasswordValidator"},
{ "NAME": "django.contrib.auth.password_validation.NumericPasswordValidator"},
{ "NAME": "weblate.accounts.password_validation.CharsPasswordValidator"},
{ "NAME": "weblate.accounts.password_validation.PastPasswordsValidator"},
# Optional password strength validation by django-zxcvbn-password
# {
#     "NAME": "zxcvbn_password.ZXCVBNValidator",
#     "OPTIONS": {
#         "min_score": 3,
#         "user_attributes": ("username", "email", "full_name")
#     }
# },
]

# Password hashing (prefer Argon)
PASSWORD_HASHERS = [
    "django.contrib.auth.hashers.Argon2PasswordHasher",
    "django.contrib.auth.hashers.PBKDF2PasswordHasher",
    "django.contrib.auth.hashers.PBKDF2SHA1PasswordHasher",
    "django.contrib.auth.hashers.BCryptSHA256PasswordHasher",
]

# Allow new user registrations
REGISTRATION_OPEN = True

# Shortcut for login required setting
REQUIRE_LOGIN = False

# Middleware
MIDDLEWARE = [
    "weblate.middleware.RedirectMiddleware",
    "weblate.middleware.ProxyMiddleware",
    "corsheaders.middleware.CorsMiddleware",
    "django.middleware.security.SecurityMiddleware",
    "django.contrib.sessions.middleware.SessionMiddleware",
    "django.middleware.csrf.CsrfViewMiddleware",
    "weblate.accounts.middleware.AuthenticationMiddleware",
    "django.contrib.messages.middleware.MessageMiddleware",
    "django.middleware.clickjacking.XFrameOptionsMiddleware",
    "social_django.middleware.SocialAuthExceptionMiddleware",
    "weblate.accounts.middleware.RequireLoginMiddleware",
    "weblate.api.middleware.ThrottlingMiddleware",
    "weblate.middleware.SecurityMiddleware",
    "weblate.wladmin.middleware.ManageMiddleware",
]

ROOT_URLCONF = "weblate.urls"

# Django and Weblate apps
INSTALLED_APPS = [
    # Weblate apps on top to override Django locales and templates
    "weblate.addons",
    "weblate.auth",
    "weblate.checks",
    "weblate.formats",
    "weblate.glossary",
    "weblate.machinery",
    "weblate.trans",
    "weblate.lang",
    "weblate_language_data",
    "weblate.memory",

```

(vazhdon në faqen pasuese)

(vazhduar nga faqja e mëparshme)

```

    "weblate.screenshots",
    "weblate.fonts",
    "weblate.accounts",
    "weblate.configuration",
    "weblate.utils",
    "weblate.vcs",
    "weblate.wladmin",
    "weblate.metrics",
    "weblate",
    # Optional: Git exporter
    "weblate.gitexport",
    # Standard Django modules
    "django.contrib.auth",
    "django.contrib.contenttypes",
    "django.contrib.sessions",
    "django.contrib.messages",
    "django.contrib.staticfiles",
    "django.contrib.admin.apps.SimpleAdminConfig",
    "django.contrib.admindocs",
    "django.contrib.sitemaps",
    "django.contrib.humanize",
    # Third party Django modules
    "social_django",
    "crispy_forms",
    "crispy_bootstrap3",
    "compressor",
    "rest_framework",
    "rest_framework.authtoken",
    "django_filters",
    "django_celery_beat",
    "corsheaders",
]

# Custom exception reporter to include some details
DEFAULT_EXCEPTION_REPORTER_FILTER = "weblate.trans.debug.
↳WeblateExceptionReporterFilter"

# Default logging of Weblate messages
# - to syslog in production (if available)
# - otherwise to console
# - you can also choose "logfile" to log into separate file
#   after configuring it below

# Detect if we can connect to syslog
HAVE_SYSLOG = False
if platform.system() != "Windows":
    try:
        handler = SysLogHandler(address="/dev/log", facility=SysLogHandler.LOG_
↳LOCAL2)
        handler.close()
        HAVE_SYSLOG = True
    except OSError:
        HAVE_SYSLOG = False

DEFAULT_LOG = "console" if DEBUG or not HAVE_SYSLOG else "syslog"
DEFAULT_LOGLEVEL = "DEBUG" if DEBUG else "INFO"

# A sample logging configuration. The only tangible logging
# performed by this configuration is to send an email to
# the site admins on every HTTP 500 error when DEBUG=False.
# See http://docs.djangoproject.com/en/stable/topics/logging for

```

(vazhdon në faqen pasuese)

(vazhduar nga faqja e mëparshme)

```

# more details on how to customize your logging configuration.
LOGGING = {
    "version": 1,
    "disable_existing_loggers": True,
    "filters": {"require_debug_false": {"()": "django.utils.log.RequireDebugFalse"}
    ↪},
    "formatters": {
        "syslog": {"format": "weblate[%(process)d]: %(levelname)s %(message)s"},
        "simple": {"format": "[% (asctime)s: %(levelname)s/%(process)s] %(message)s
    ↪"},
        "logfile": {"format": "%(asctime)s %(levelname)s %(message)s"},
        "django.server": {
            "()": "django.utils.log.ServerFormatter",
            "format": "[% (server_time)s] %(message)s",
        },
    },
    "handlers": {
        "mail_admins": {
            "level": "ERROR",
            "filters": ["require_debug_false"],
            "class": "django.utils.log.AdminEmailHandler",
            "include_html": True,
        },
        "console": {
            "level": "DEBUG",
            "class": "logging.StreamHandler",
            "formatter": "simple",
        },
        "django.server": {
            "level": "INFO",
            "class": "logging.StreamHandler",
            "formatter": "django.server",
        },
        "syslog": {
            "level": "DEBUG",
            "class": "logging.handlers.SysLogHandler",
            "formatter": "syslog",
            "address": "/dev/log",
            "facility": SysLogHandler.LOG_LOCAL2,
        },
        # Logging to a file
        # "logfile": {
        #     "level": "DEBUG",
        #     "class": "logging.handlers.RotatingFileHandler",
        #     "filename": "/var/log/weblate/weblate.log",
        #     "maxBytes": 100000,
        #     "backupCount": 3,
        #     "formatter": "logfile",
        # },
    },
    "loggers": {
        "django.request": {
            "handlers": ["mail_admins", DEFAULT_LOG],
            "level": "ERROR",
            "propagate": True,
        },
        "django.server": {
            "handlers": ["django.server"],
            "level": "INFO",
            "propagate": False,
        },
    },
}

```

(vazhdon në faqen pasuese)

(vazhduar nga faqja e mëparshme)

```

    # Logging database queries
    # "django.db.backends": {
    #     "handlers": [DEFAULT_LOG],
    #     "level": "DEBUG",
    # },
    "weblate": {"handlers": [DEFAULT_LOG], "level": DEFAULT_LOGLEVEL},
    # Logging VCS operations
    "weblate.vcs": {"handlers": [DEFAULT_LOG], "level": DEFAULT_LOGLEVEL},
    # Python Social Auth
    "social": {"handlers": [DEFAULT_LOG], "level": DEFAULT_LOGLEVEL},
    # Django Authentication Using LDAP
    "django_auth_ldap": {"handlers": [DEFAULT_LOG], "level": DEFAULT_LOGLEVEL},
    # SAML IdP
    "djangosaml2idp": {"handlers": [DEFAULT_LOG], "level": DEFAULT_LOGLEVEL},
    },
}

# Remove syslog setup if it's not present
if not HAVE_SYSLOG:
    del LOGGING["handlers"]["syslog"]

# List of machine translations
MT_SERVICES = (
    # "weblate.machinery.apertium.ApertiumAPYTranslation",
    # "weblate.machinery.baidu.BaiduTranslation",
    # "weblate.machinery.deepl.DeepLTranslation",
    # "weblate.machinery.glosbe.GlosbeTranslation",
    # "weblate.machinery.google.GoogleTranslation",
    # "weblate.machinery.googlev3.GoogleV3Translation",
    # "weblate.machinery.libretranslate.LibreTranslateTranslation",
    # "weblate.machinery.microsoft.MicrosoftCognitiveTranslation",
    # "weblate.machinery.microsoftterminology.MicrosoftTerminologyService",
    # "weblate.machinery.modernmt.ModernMTTranslation",
    # "weblate.machinery.mymemory.MyMemoryTranslation",
    # "weblate.machinery.netease.NeteaseSightTranslation",
    # "weblate.machinery.tmserver.AmagamaTranslation",
    # "weblate.machinery.tmserver.TMServerTranslation",
    # "weblate.machinery.yandex.YandexTranslation",
    # "weblate.machinery.saptranslationhub.SAPTranslationHub",
    # "weblate.machinery.youdao.YoudaoTranslation",
    "weblate.machinery.weblatetm.WeblateTranslation",
    "weblate.memory.machine.WeblateMemory",
)

# Machine translation API keys

# URL of the Apertium APY server
MT_APERTIUM_APY = None

# DeepL API key
MT_DEEPL_KEY = None

# LibreTranslate
MT_LIBRETRANSLATE_API_URL = None
MT_LIBRETRANSLATE_KEY = None

# Microsoft Cognitive Services Translator API, register at
# https://portal.azure.com/
MT_MICROSOFT_COGNITIVE_KEY = None
MT_MICROSOFT_REGION = None

```

(vazhdon në faqen pasuese)

(vazhduar nga faqja e mëparshme)

```

# ModernMT
MT_MODERNMT_KEY = None

# MyMemory identification email, see
# https://mymemory.translated.net/doc/spec.php
MT_MYMEMORY_EMAIL = None

# Optional MyMemory credentials to access private translation memory
MT_MYMEMORY_USER = None
MT_MYMEMORY_KEY = None

# Google API key for Google Translate API v2
MT_GOOGLE_KEY = None

# Google Translate API3 credentials and project id
MT_GOOGLE_CREDENTIALS = None
MT_GOOGLE_PROJECT = None

# Baidu app key and secret
MT_BAIDU_ID = None
MT_BAIDU_SECRET = None

# Youdao Zhiyun app key and secret
MT_YOUDAO_ID = None
MT_YOUDAO_SECRET = None

# Netease Sight (Jianwai) app key and secret
MT_NETEASE_KEY = None
MT_NETEASE_SECRET = None

# API key for Yandex Translate API
MT_YANDEX_KEY = None

# tmserver URL
MT_TMSERVER = None

# SAP Translation Hub
MT_SAP_BASE_URL = None
MT_SAP_SANDBOX_APIKEY = None
MT_SAP_USERNAME = None
MT_SAP_PASSWORD = None
MT_SAP_USE_MT = True

# Use HTTPS when creating redirect URLs for social authentication, see
# documentation for more details:
# https://python-social-auth-docs.readthedocs.io/en/latest/configuration/settings.
# ↪html#processing-redirects-and-urlopen
SOCIAL_AUTH_REDIRECT_IS_HTTPS = ENABLE_HTTPS

# Make CSRF cookie HttpOnly, see documentation for more details:
# https://docs.djangoproject.com/en/1.11/ref/settings/#csrf-cookie-httponly
CSRF_COOKIE_HTTPONLY = True
CSRF_COOKIE_SECURE = ENABLE_HTTPS
# Store CSRF token in session
CSRF_USE_SESSIONS = True
# Customize CSRF failure view
CSRF_FAILURE_VIEW = "weblate.trans.views.error.csrf_failure"
SESSION_COOKIE_SECURE = ENABLE_HTTPS
SESSION_COOKIE_HTTPONLY = True
# SSL redirect
SECURE_SSL_REDIRECT = ENABLE_HTTPS

```

(vazhdon në faqen pasuese)

(vazhduar nga faqja e mëparshme)

```

SECURE_SSL_HOST = SITE_DOMAIN
# Sent referrrer only for same origin links
SECURE_REFERRER_POLICY = "same-origin"
# SSL redirect URL exemption list
SECURE_REDIRECT_EXEMPT = (r"healthz/$",) # Allowing HTTP access to health check
# Session cookie age (in seconds)
SESSION_COOKIE_AGE = 1000
SESSION_COOKIE_AGE_AUTHENTICATED = 1209600
SESSION_COOKIE_SAMESITE = "Lax"
# Increase allowed upload size
DATA_UPLOAD_MAX_MEMORY_SIZE = 50000000
# Allow more fields for case with a lot of subscriptions in profile
DATA_UPLOAD_MAX_NUMBER_FIELDS = 2000

# Apply session coookie settings to language cookie as ewll
LANGUAGE_COOKIE_SECURE = SESSION_COOKIE_SECURE
LANGUAGE_COOKIE_HTTPONLY = SESSION_COOKIE_HTTPONLY
LANGUAGE_COOKIE_AGE = SESSION_COOKIE_AGE_AUTHENTICATED * 10
LANGUAGE_COOKIE_SAMESITE = SESSION_COOKIE_SAMESITE

# Some security headers
SECURE_BROWSER_XSS_FILTER = True
X_FRAME_OPTIONS = "DENY"
SECURE_CONTENT_TYPE_NOSNIFF = True

# Optionally enable HSTS
SECURE_HSTS_SECONDS = 31536000 if ENABLE_HTTPS else 0
SECURE_HSTS_PRELOAD = ENABLE_HTTPS
SECURE_HSTS_INCLUDE_SUBDOMAINS = ENABLE_HTTPS

# HTTPS detection behind reverse proxy
SECURE_PROXY_SSL_HEADER = None

# URL of login
LOGIN_URL = f"{URL_PREFIX}/accounts/login/"

# URL of logout
LOGOUT_URL = f"{URL_PREFIX}/accounts/logout/"

# Default location for login
LOGIN_REDIRECT_URL = f"{URL_PREFIX}/"

# Anonymous user name
ANONYMOUS_USER_NAME = "anonymous"

# Reverse proxy settings
IP_PROXY_HEADER = "HTTP_X_FORWARDED_FOR"
IP_BEHIND_REVERSE_PROXY = False
IP_PROXY_OFFSET = 0

# Sending HTML in mails
EMAIL_SEND_HTML = True

# Subject of emails includes site title
EMAIL_SUBJECT_PREFIX = f"[{SITE_TITLE}] "

# Enable remote hooks
ENABLE_HOOKS = True

# By default the length of a given translation is limited to the length of
# the source string * 10 characters. Set this option to False to allow longer

```

(vazhdon në faqen pasuese)

(vazhduar nga faqja e mëparshme)

```

# translations (up to 10.000 characters)
LIMIT_TRANSLATION_LENGTH_BY_SOURCE_LENGTH = True

# Use simple language codes for default language/country combinations
SIMPLIFY_LANGUAGES = True

# Render forms using bootstrap
CRISPY_ALLOWED_TEMPLATE_PACKS = "bootstrap3"
CRISPY_TEMPLATE_PACK = "bootstrap3"

# List of quality checks
# CHECK_LIST = (
#     "weblate.checks.same.SameCheck",
#     "weblate.checks.chars.BeginNewlineCheck",
#     "weblate.checks.chars.EndNewlineCheck",
#     "weblate.checks.chars.BeginSpaceCheck",
#     "weblate.checks.chars.EndSpaceCheck",
#     "weblate.checks.chars.DoubleSpaceCheck",
#     "weblate.checks.chars.EndStopCheck",
#     "weblate.checks.chars.EndColonCheck",
#     "weblate.checks.chars.EndQuestionCheck",
#     "weblate.checks.chars.EndExclamationCheck",
#     "weblate.checks.chars.EndEllipsisCheck",
#     "weblate.checks.chars.EndSemicolonCheck",
#     "weblate.checks.chars.MaxLengthCheck",
#     "weblate.checks.chars.KashidaCheck",
#     "weblate.checks.chars.PunctuationSpacingCheck",
#     "weblate.checks.format.PythonFormatCheck",
#     "weblate.checks.format.PythonBraceFormatCheck",
#     "weblate.checks.format.PHPFormatCheck",
#     "weblate.checks.format.CFormatCheck",
#     "weblate.checks.format.PerlFormatCheck",
#     "weblate.checks.format.JavaScriptFormatCheck",
#     "weblate.checks.format.LuaFormatCheck",
#     "weblate.checks.format.ObjectPascalFormatCheck",
#     "weblate.checks.format.SchemeFormatCheck",
#     "weblate.checks.format.CSharpFormatCheck",
#     "weblate.checks.format.JavaFormatCheck",
#     "weblate.checks.format.JavaMessageFormatCheck",
#     "weblate.checks.format.PercentPlaceholdersCheck",
#     "weblate.checks.format.VueFormattingCheck",
#     "weblate.checks.format.I18NextInterpolationCheck",
#     "weblate.checks.format.ESTemplateLiteralsCheck",
#     "weblate.checks.angularjs.AngularJSInterpolationCheck",
#     "weblate.checks.icu.ICUMessageFormatCheck",
#     "weblate.checks.icu.ICUSourceCheck",
#     "weblate.checks.qt.QtFormatCheck",
#     "weblate.checks.qt.QtPluralCheck",
#     "weblate.checks.ruby.RubyFormatCheck",
#     "weblate.checks.consistency.PluralsCheck",
#     "weblate.checks.consistency.SamePluralsCheck",
#     "weblate.checks.consistency.ConsistencyCheck",
#     "weblate.checks.consistency.TranslatedCheck",
#     "weblate.checks.chars.EscapedNewlineCountingCheck",
#     "weblate.checks.chars.NewLineCountCheck",
#     "weblate.checks.markup.BBCodeCheck",
#     "weblate.checks.chars.ZeroWidthSpaceCheck",
#     "weblate.checks.render.MaxSizeCheck",
#     "weblate.checks.markup.XMLValidityCheck",
#     "weblate.checks.markup.XMLTagsCheck",
#     "weblate.checks.markup.MarkdownRefLinkCheck",

```

(vazhdon në faqen pasuese)

(vazhduar nga faqja e mëparshme)

```

# "weblate.checks.markup.MarkdownLinkCheck",
# "weblate.checks.markup.MarkdownSyntaxCheck",
# "weblate.checks.markup.URLCheck",
# "weblate.checks.markup.SafeHTMLCheck",
# "weblate.checks.placeholders.PlaceholderCheck",
# "weblate.checks.placeholders.RegexCheck",
# "weblate.checks.duplicate.DuplicateCheck",
# "weblate.checks.source.OptionalPluralCheck",
# "weblate.checks.source.EllipsisCheck",
# "weblate.checks.source.MultipleFailingCheck",
# "weblate.checks.source.LongUntranslatedCheck",
# "weblate.checks.format.MultipleUnnamedFormatsCheck",
# "weblate.checks.glossary.GlossaryCheck",
# )

# List of automatic fixups
# AUTOFIX_LIST = (
#     "weblate.trans.autofixes.whitespace.SameBookendingWhitespace",
#     "weblate.trans.autofixes.chars.ReplaceTrailingDotsWithEllipsis",
#     "weblate.trans.autofixes.chars.RemoveZeroSpace",
#     "weblate.trans.autofixes.chars.RemoveControlChars",
# )

# List of enabled addons
# WEBLATE_ADDONS = (
#     "weblate.addons.gettext.GenerateMoAddon",
#     "weblate.addons.gettext.UpdateLinguasAddon",
#     "weblate.addons.gettext.UpdateConfigureAddon",
#     "weblate.addons.gettext.MsgmergeAddon",
#     "weblate.addons.gettext.GettextCustomizeAddon",
#     "weblate.addons.gettext.GettextAuthorComments",
#     "weblate.addons.cleanup.CleanupAddon",
#     "weblate.addons.cleanup.RemoveBlankAddon",
#     "weblate.addons.consistency.LanguaugeConsistencyAddon",
#     "weblate.addons.discovery.DiscoveryAddon",
#     "weblate.addons.autotranslate.AutoTranslateAddon",
#     "weblate.addons.flags.SourceEditAddon",
#     "weblate.addons.flags.TargetEditAddon",
#     "weblate.addons.flags.SameEditAddon",
#     "weblate.addons.flags.BulkEditAddon",
#     "weblate.addons.generate.GenerateFileAddon",
#     "weblate.addons.generate.PseudolocaleAddon",
#     "weblate.addons.generate.PrefillAddon",
#     "weblate.addons.json.JSONCustomizeAddon",
#     "weblate.addons.xml.XMLCustomizeAddon",
#     "weblate.addons.properties.PropertiesSortAddon",
#     "weblate.addons.git.GitSquashAddon",
#     "weblate.addons.removal.RemoveComments",
#     "weblate.addons.removal.RemoveSuggestions",
#     "weblate.addons.resx.ResxUpdateAddon",
#     "weblate.addons.yaml.YAMLCustomizeAddon",
#     "weblate.addons.cdn.CDNJSAddon",
# )

# E-mail address that error messages come from.
SERVER_EMAIL = "noreply@example.com"

# Default email address to use for various automated correspondence from
# the site managers. Used for registration emails.
DEFAULT_FROM_EMAIL = "noreply@example.com"

```

(vazhdon në faqen pasuese)



(vazhduar nga faqja e mëparshme)

```

# List of URLs your site is supposed to serve
ALLOWED_HOSTS = ["*"]

# Configuration for caching
CACHES = {
    "default": {
        "BACKEND": "django_redis.cache.RedisCache",
        "LOCATION": "redis://127.0.0.1:6379/1",
        # If redis is running on same host as Weblate, you might
        # want to use unix sockets instead:
        # "LOCATION": "unix:///var/run/redis/redis.sock?db=1",
        "OPTIONS": {
            "CLIENT_CLASS": "django_redis.client.DefaultClient",
            "PARSER_CLASS": "redis.connection.HiredisParser",
            # If you set password here, adjust CELERY_BROKER_URL as well
            "PASSWORD": None,
            "CONNECTION_POOL_KWARGS": {},
        },
        "KEY_PREFIX": "weblate",
        "TIMEOUT": 3600,
    },
    "avatar": {
        "BACKEND": "django.core.cache.backends.filebased.FileBasedCache",
        "LOCATION": os.path.join(CACHE_DIR, "avatar"),
        "TIMEOUT": 86400,
        "OPTIONS": {"MAX_ENTRIES": 1000},
    },
}

# Store sessions in cache
SESSION_ENGINE = "django.contrib.sessions.backends.cache"
# Store messages in session
MESSAGE_STORAGE = "django.contrib.messages.storage.session.SessionStorage"

# REST framework settings for API
REST_FRAMEWORK = {
    # Use Django's standard `django.contrib.auth` permissions,
    # or allow read-only access for unauthenticated users.
    "DEFAULT_PERMISSION_CLASSES": [
        # Require authentication for login required sites
        "rest_framework.permissions.IsAuthenticated"
        if REQUIRE_LOGIN
        else "rest_framework.permissions.IsAuthenticatedOrReadOnly"
    ],
    "DEFAULT_AUTHENTICATION_CLASSES": (
        "rest_framework.authentication.TokenAuthentication",
        "weblate.api.authentication.BearerAuthentication",
        "rest_framework.authentication.SessionAuthentication",
    ),
    "DEFAULT_THROTTLE_CLASSES": (
        "weblate.api.throttling.UserRateThrottle",
        "weblate.api.throttling.AnonRateThrottle",
    ),
    "DEFAULT_THROTTLE_RATES": {"anon": "100/day", "user": "5000/hour"},
    "DEFAULT_PAGINATION_CLASS": "weblate.api.pagination.StandardPagination",
    "PAGE_SIZE": 50,
    "VIEW_DESCRIPTION_FUNCTION": "weblate.api.views.get_view_description",
    "UNAUTHENTICATED_USER": "weblate.auth.models.get_anonymous",
}

# Fonts CDN URL

```

(vazhdon në faqen pasuese)

(vazhduar nga faqja e mëparshme)

```

FONTS_CDN_URL = None

# Django compressor offline mode
COMPRESS_OFFLINE = False
COMPRESS_OFFLINE_CONTEXT = [
    {"fonts_cdn_url": FONTS_CDN_URL, "STATIC_URL": STATIC_URL, "LANGUAGE_BIDI": ↵
↵ True},
    {"fonts_cdn_url": FONTS_CDN_URL, "STATIC_URL": STATIC_URL, "LANGUAGE_BIDI": ↵
↵ False},
]

# Require login for all URLs
if REQUIRE_LOGIN:
    LOGIN_REQUIRED_URLS = (r"/(.*)$",)

# In such case you will want to include some of the exceptions
# LOGIN_REQUIRED_URLS_EXCEPTIONS = (
#     rf"{URL_PREFIX}/accounts/(.*)$", # Required for login
#     rf"{URL_PREFIX}/admin/login/(.*)$", # Required for admin login
#     rf"{URL_PREFIX}/static/(.*)$", # Required for development mode
#     rf"{URL_PREFIX}/widgets/(.*)$", # Allowing public access to widgets
#     rf"{URL_PREFIX}/data/(.*)$", # Allowing public access to data exports
#     rf"{URL_PREFIX}/hooks/(.*)$", # Allowing public access to notification hooks
#     rf"{URL_PREFIX}/healthz/$", # Allowing public access to health check
#     rf"{URL_PREFIX}/api/(.*)$", # Allowing access to API
#     rf"{URL_PREFIX}/js/i18n/$", # JavaScript localization
#     rf"{URL_PREFIX}/contact/$", # Optional for contact form
#     rf"{URL_PREFIX}/legal/(.*)$", # Optional for legal app
#     rf"{URL_PREFIX}/avatar/(.*)$", # Optional for avatars
# )

# Silence some of the Django system checks
SILENCED_SYSTEM_CHECKS = [
    # We have modified django.contrib.auth.middleware.AuthenticationMiddleware
    # as weblate.accounts.middleware.AuthenticationMiddleware
    "admin.E408"
]

# Celery worker configuration for testing
# CELERY_TASK_ALWAYS_EAGER = True
# CELERY_BROKER_URL = "memory://"
# CELERY_TASK_EAGER_PROPAGATES = True
# Celery worker configuration for production
CELERY_TASK_ALWAYS_EAGER = False
CELERY_BROKER_URL = "redis://localhost:6379"
CELERY_RESULT_BACKEND = CELERY_BROKER_URL

# Celery settings, it is not recommended to change these
CELERY_WORKER_MAX_MEMORY_PER_CHILD = 200000
CELERY_BEAT_SCHEDULER = "django_celery_beat.schedulers:DatabaseScheduler"
CELERY_TASK_ROUTES = {
    "weblate.trans.tasks.auto_translate*": {"queue": "translate"},
    "weblate.accounts.tasks.notify_*": {"queue": "notify"},
    "weblate.accounts.tasks.send_mails": {"queue": "notify"},
    "weblate.utils.tasks.settings_backup": {"queue": "backup"},
    "weblate.utils.tasks.database_backup": {"queue": "backup"},
    "weblate.wladmin.tasks.backup": {"queue": "backup"},
    "weblate.wladmin.tasks.backup_service": {"queue": "backup"},
    "weblate.memory.tasks.*": {"queue": "memory"},
}

```

(vazhdon në faqen pasuese)

(vazhduar nga faqja e mëparshme)

```
# CORS allowed origins
CORS_ALLOWED_ORIGINS = []
CORS_URLS_REGEX = r"^/api/.*$"

# Enable plain database backups
DATABASE_BACKUP = "plain"

# Enable auto updating
AUTO_UPDATE = False

# PGP commits signing
WEBLATE_GPG_IDENTITY = None

# Third party services integration
MATOMO_SITE_ID = None
MATOMO_URL = None
GOOGLE_ANALYTICS_ID = None
SENTRY_DSN = None
SENTRY_ENVIRONMENT = SITE_DOMAIN
AKISMET_API_KEY = None
```

## 2.18 Management commands

**Shënim:** Running management commands under a different user than the one running your webserver can result in files getting wrong permissions, please check [Leje sistemi kartelash](#) for more details.

You will find basic management commands (available as `./manage.py` in the Django sources, or as an extended set in a script called **weblate** installable atop Weblate).

### 2.18.1 Invoking management commands

As mentioned before, invocation depends on how you installed Weblate.

If using virtualenv for Weblate, you can either specify the full path to **weblate**, or activate the virtualenv prior to invoking it:

```
# Direct invocation
~/weblate-env/bin/weblate

# Activating virtualenv adds it to search path
. ~/weblate-env/bin/activate
weblate
```

If you are using source code directly (either from a tarball or Git checkout), the management script is `./manage.py` available in the Weblate sources. To run it:

```
python ./manage.py list_versions
```

If you've installed Weblate using the pip installer, or by using the `./setup.py` script, the **weblate** is installed to your path (or virtualenv path), from where you can use it to control Weblate:

```
weblate list_versions
```

For the Docker image, the script is installed like above, and you can run it using **docker exec**:

```
docker exec --user weblate <container> weblate list_versions
```

For **docker-compose** the process is similar, you just have to use **docker-compose exec**:

```
docker-compose exec --user weblate weblate weblate list_versions
```

In case you need to pass it a file, you can temporary add a volume:

```
docker-compose exec --user weblate /tmp:/tmp weblate weblate importusers /tmp/  
↪users.json
```

### Shihni edhe:

*Installing using Docker, Installing on Debian and Ubuntu, Installing on SUSE and openSUSE, Installing on RedHat, Fedora and CentOS, Installing from sources*

## 2.18.2 add\_suggestions

**weblate add\_suggestions <project> <component> <language> <file>**

Të reja në versionin 2.5.

Imports a translation from the file to use as a suggestion for the given translation. It skips duplicated translations; only different ones are added.

**--author** USER@EXAMPLE.COM

E-mail of author for the suggestions. This user has to exist prior to importing (you can create one in the admin interface if needed).

Shembull:

```
weblate --author michal@cihar.com add_suggestions weblate application cs /tmp/  
↪suggestions-cs.po
```

## 2.18.3 auto\_translate

**weblate auto\_translate <project> <component> <language>**

Të reja në versionin 2.5.

Ndryshuar në versionin 4.6: Added parameter for translation mode.

Performs automatic translation based on other component translations.

**--source** PROJECT/COMPONENT

Specifies the component to use as source available for translation. If not specified all components in the project are used.

**--user** USERNAME

Specify username listed as author of the translations. «Anonymous user» is used if not specified.

**--overwrite**

Whether to overwrite existing translations.

**--inconsistent**

Whether to overwrite existing translations that are inconsistent (see *Jo i njëtrajtshëm*).

**--add**

Automatically add language if a given translation does not exist.

**--mt** MT

Use machine translation instead of other components as machine translations.

**--threshold** THRESHOLD

Similarity threshold for machine translation, defaults to 80.

**--mode** MODE

Specify translation mode, default is `translate` but `fuzzy` or `suggest` can be used.

Shembull:

```
weblate auto_translate --user nijel --inconsistent --source weblate/application_
↪weblate website cs
```

**Shihni edhe:**

*Përkthim i automatizuar*

## 2.18.4 celery\_queues

**weblate celery\_queues**

Të reja në versionin 3.7.

Displays length of Celery task queues.

## 2.18.5 checkgit

**weblate checkgit** <project|project/component>

Prints current state of the back-end Git repository.

You can either define which project or component to update (for example `weblate/application`), or use `--all` to update all existing components.

## 2.18.6 commitgit

**weblate commitgit** <project|project/component>

Commits any possible pending changes to the back-end Git repository.

You can either define which project or component to update (for example `weblate/application`), or use `--all` to update all existing components, or use `--file-format` to filter based on the file format.

## 2.18.7 commit\_pending

**weblate commit\_pending** <project|project/component>

Commits pending changes older than a given age.

You can either define which project or component to update (for example `weblate/application`), or use `--all` to update all existing components.

**--age** HOURS

Age in hours for committing. If not specified the value configured in *Component configuration* is used.

---

**Shënim:** This is automatically performed in the background by Weblate, so there no real need to invoke this manually, besides forcing an earlier commit than specified by *Component configuration*.

---

**Shihni edhe:**

*Xhirim aktesh mirëmbajtjeje*, `COMMIT_PENDING_HOURS`

### 2.18.8 cleanuptrans

#### **weblate cleanuptrans**

Cleans up orphaned checks and translation suggestions. There is normally no need to run this manually, as the cleanups happen automatically in the background.

**Shihni edhe:**

*Xhirim aktesh mirëmbajtjeje*

### 2.18.9 cleanup\_ssh\_keys

#### **weblate cleanup\_ssh\_keys**

Të reja në versionin 4.9.1.

Performs cleanup of stored SSH host keys:

- Removes deprecated RSA keys for GitHub which might cause issues connecting to GitHub.
- Removes duplicate entries in host keys.

**Shihni edhe:**

*Depo SSH*

### 2.18.10 createadmin

#### **weblate createadmin**

Creates an `admin` account with a random password, unless it is specified.

**--password** PASSWORD

Provides a password on the command-line, to not generate a random one.

**--no-password**

Do not set password, this can be useful with `-update`.

**--username** USERNAME

Use the given name instead of `admin`.

**--email** USER@EXAMPLE.COM

Specify the admin e-mail address.

**--name**

Specify the admin name (visible).

**--update**

Update the existing user (you can use this to change passwords).

Ndryshuar në versionin 2.9: Added parameters `--username`, `--email`, `--name` and `--update`.

### 2.18.11 dump\_memory

**weblate dump\_memory**

Të reja në versionin 2.20.

Export a JSON file containing Weblate Translation Memory content.

**Shihni edhe:**

*Kujtesë Përkthimesh, Weblate Translation Memory Schema*

### 2.18.12 dumpuserdata

**weblate dumpuserdata <file.json>**

Dumps userdata to a file for later use by *importuserdata*.

---

**Ndihmëz:** This comes in handy when migrating or merging Weblate instances.

---

### 2.18.13 import\_demo

**weblate import\_demo**

Të reja në versionin 4.1.

Creates a demo project with components based on <<https://github.com/WeblateOrg/demo>>. Make sure the celery tasks are running before running this command.

This can be useful when developing Weblate.

### 2.18.14 import\_json

**weblate import\_json <json-file>**

Të reja në versionin 2.7.

Batch import of components based on JSON data.

The imported JSON file structure pretty much corresponds to the component object (see *GET /api/components/(string:project)/(string:component)/*). You have to include the name and filemask fields.

**--project** PROJECT

Specifies where the components will be imported from.

**--main-component** COMPONENT

Use the given VCS repository from this component for all of them.

**--ignore**

Skip (already) imported components.

**--update**

Update (already) imported components.

Ndryshuar në versionin 2.9: The parameters **--ignore** and **--update** are there to deal with already imported components.

Example of JSON file:

```
[
  {
    "slug": "po",
    "name": "Gettext PO",
    "file_format": "po",
    "filemask": "po/*.po",
    "new_lang": "none"
  },
  {
    "name": "Android",
    "filemask": "android/values-*/strings.xml",
    "template": "android/values/strings.xml",
    "repo": "weblate://test/test",
    "file_format": "aresource"
  }
]
```

Shihni edhe:

*import\_memory*

### 2.18.15 import\_memory

**weblate import\_memory <file>**

Të reja në versionin 2.20.

Imports a TMX or JSON file into the Weblate translation memory.

**--language-map** LANGMAP

Allows mapping languages in the TMX to the Weblate translation memory. The language codes are mapped after normalization usually done by Weblate.

--language-map en\_US:en will for example import all en\_US strings as en ones.

This can be useful in case your TMX file locales happen not to match what you use in Weblate.

Shihni edhe:

*Kujtesë Përkthimesh, Weblate Translation Memory Schema*

### 2.18.16 import\_project

**weblate import\_project <project> <gitrepo> <branch> <filemask>**

Ndryshuar në versionin 3.0: The import\_project command is now based on the *Pikasje përbërësish* add-on, leading to some changes in behavior and what parameters are accepted.

Batch imports components into project based on the file mask.

<project> names an existing project, into which the components are to be imported.

The <gitrepo> defines the Git repository URL to use, and <branch> signifies the Git branch. To import additional translation components from an existing Weblate component, use a *weblate://<project>/<component>* URL for the <gitrepo>.

The <filemask> defines file discovery for the repository. It can be either be made simple using wildcards, or it can use the full power of regular expressions.

The simple matching uses *\*\** for component name and *\** for language, for example: *\*\*/\*.po*

The regular expression has to contain groups named *component* and *language*. For example: *(?P<language>[^\ ]\*) / (?P<component>[^-/]\*) \.po*



The import matches existing components based on files and adds the ones that do not exist. It does not change already existing ones.

**--name-template** TEMPLATE

Customize the name of a component using Django template syntax.

For example: Documentation: `{{ component }}`

**--base-file-template** TEMPLATE

Customize the base file for monolingual translations.

Për shembull: `{{ component }}/res/values/string.xml`

**--new-base-template** TEMPLATE

Customize the base file for addition of new translations.

Për shembull: `{{ component }}/ts/en.ts`

**--file-format** FORMAT

You can also specify the file format to use (see *Formate të mbuluar kartelash*), the default is auto-detection.

**--language-regex** REGEX

You can specify language filtering (see *Component configuration*) with this parameter. It has to be a valid regular expression.

**--main-component**

You can specify which component will be chosen as the main one—the one actually containing the VCS repository.

**--license** NAME

Specify the overall, project or component translation license.

**--license-url** URL

Specify the URL where the translation license is to be found.

**--vcs** NAME

In case you need to specify which version control system to use, you can do it here. The default version control is Git.

To give you some examples, let's try importing two projects.

First The Debian Handbook translations, where each language has separate a folder with the translations of each chapter:

```
weblate import_project \
  debian-handbook \
  git://anonscm.debian.org/debian-handbook/debian-handbook.git \
  squeeze/master \
  '*/**.po'
```

Then the Tanaguru tool, where the file format needs be specified, along with the base file template, and how all components and translations are located in single folder:

```
weblate import_project \
  --file-format=properties \
  --base-file-template=web-app/tgol-web-app/src/main/resources/i18n/%s-I18N.
↪properties \
  tanaguru \
  https://github.com/Tanaguru/Tanaguru \
  master \
  web-app/tgol-web-app/src/main/resources/i18n/**-I18N*.properties
```

More complex example of parsing of filenames to get the correct component and language out of a filename like `src/security/Numerous_security_holes_in_0.10.1.de.po`:

```
weblate import_project \
  tails \
  git://git.tails.boum.org/tails master \
  'wiki/src/security/(?P<component>.*).\.(?P<language>[^.]*)\.po$'
```

Filtering only translations in a chosen language:

```
./manage import_project \
  --language-regex '^ (cs|sk)$' \
  weblate \
  https://github.com/WeblateOrg/weblate.git \
  'weblate/locale/*/LC_MESSAGES/**/*.po'
```

Importing Sphinx documentation split to multiple files:

```
$ weblate import_project --name-template 'Documentation: %s' \
  --file-format po \
  project https://github.com/project/docs.git master \
  'docs/locale/*/LC_MESSAGES/**/*.po'
```

Importing Sphinx documentation split to multiple files and directories:

```
$ weblate import_project --name-template 'Directory 1: %s' \
  --file-format po \
  project https://github.com/project/docs.git master \
  'docs/locale/*/LC_MESSAGES/dir1/**/*.po'
$ weblate import_project --name-template 'Directory 2: %s' \
  --file-format po \
  project https://github.com/project/docs.git master \
  'docs/locale/*/LC_MESSAGES/dir2/**/*.po'
```

**Shihni edhe:**

More detailed examples can be found in the starting chapter, alternatively you might want to use *import\_json*.

### 2.18.17 importuserdata

**weblate importuserdata <file.json>**

Imports user data from a file created by *dumpuserdata*.

### 2.18.18 importusers

**weblate importusers --check <file.json>**

Imports users from JSON dump of the Django auth\_users database.

**--check**

With this option it will just check whether a given file can be imported and report possible conflicts arising from usernames or e-mails.

You can dump users from the existing Django installation using:

```
weblate dumpdata auth.User > users.json
```

### 2.18.19 install\_addon

Të reja në versionin 3.2.

```
weblate install_addon --addon ADDON <project|project/component>
```

Installs an add-on to a set of components.

**--addon** ADDON

Name of the add-on to install. For example `weblate.gettext.customize`.

**--configuration** CONFIG

JSON encoded configuration of an add-on.

**--update**

Update the existing add-on configuration.

You can either define which project or component to install the add-on in (for example `weblate/application`), or use `--all` to include all existing components.

To install *Përshatni përfundimin e gettext-it* for all components:

```
weblate install_addon --addon weblate.gettext.customize --config '{"width": -1}' --
↪update --all
```

**Shihni edhe:**

*Shitesa*

### 2.18.20 list\_languages

```
weblate list_languages <locale>
```

Lists supported languages in MediaWiki markup - language codes, English names and localized names.

This is used to generate `<https://wiki.110n.cz/Slovn%C3%ADk_s_n%C3%A1zvy_jazyk%C5%AF>`.

### 2.18.21 list\_translators

```
weblate list_translators <project|project/component>
```

Lists translators by contributed language for the given project:

```
[French]
Jean Dupont <jean.dupont@example.com>
[English]
John Doe <jd@example.com>
```

**--language-code**

List names by language code instead of language name.

You can either define which project or component to use (for example `weblate/application`), or use `--all` to list translators from all existing components.

### 2.18.22 list\_versions

**weblate list\_versions**

Lists all Weblate dependencies and their versions.

### 2.18.23 loadpo

**weblate loadpo <project|project/component>**

Reloads translations from disk (for example in case you have done some updates in the VCS repository).

**--force**

Force update, even if the files should be up-to-date.

**--lang** LANGUAGE

Limit processing to a single language.

You can either define which project or component to update (for example `weblate/application`), or use `--all` to update all existing components.

---

**Shënim:** You seldom need to invoke this, Weblate will automatically load changed files for every VCS update. This is needed in case you manually changed an underlying Weblate VCS repository or in some special cases following an upgrade.

---

### 2.18.24 lock\_translation

**weblate lock\_translation <project|project/component>**

Prevents further translation of a component.

---

**Ndihmëz:** Useful in case you want to do some maintenance on the underlying repository.

---

You can either define which project or component to update (for example `weblate/application`), or use `--all` to update all existing components.

**Shihni edhe:**

`unlock_translation`

### 2.18.25 move\_language

**weblate move\_language source target**

Të reja në versionin 3.0.

Allows you to merge language content. This is useful when updating to a new version which contains aliases for previously unknown languages that have been created with the *(generated)* suffix. It moves all content from the *source* language to the *target* one.

Shembull:

```
weblate move_language cze cs
```

After moving the content, you should check whether there is anything left (this is subject to race conditions when somebody updates the repository meanwhile) and remove the *(generated)* language.

### 2.18.26 pushgit

**weblate pushgit** <project|project/component>

Pushes committed changes to the upstream VCS repository.

**--force-commit**

Force commits any pending changes, prior to pushing.

You can either define which project or component to update (for example `weblate/application`), or use `--all` to update all existing components.

---

**Shënim:** Weblate pushes changes automatically if *Push on commit* in *Component configuration* is turned on, which is the default.

---

### 2.18.27 unlock\_translation

**weblate unlock\_translation** <project|project/component>

Unlocks a given component, making it available for translation.

---

**Ndihmëz:** Useful in case you want to do some maintenance on the underlying repository.

---

You can either define which project or component to update (for example `weblate/application`), or use `--all` to update all existing components.

**Shihni edhe:**

*lock\_translation*

### 2.18.28 setupgroups

**weblate setupgroups**

Configures default groups and optionally assigns all users to that default group.

**--no-privs-update**

Turns off automatic updating of existing groups (only adds new ones).

**--no-projects-update**

Prevents automatic updates of groups for existing projects. This allows adding newly added groups to existing projects, see *Kontroll hyrjesh te projekti*.

**Shihni edhe:**

*List of privileges and built-in roles*

### 2.18.29 setuplang

**weblate setuplang**

Updates list of defined languages in Weblate.

**--no-update**

Turns off automatic updates of existing languages (only adds new ones).

### 2.18.30 updatechecks

**weblate updatechecks <project|project/component>**

Updates all checks for all strings.

---

**Ndihmëz:** Useful for upgrades which do major changes to checks.

---

You can either define which project or component to update (for example `weblate/application`), or use `--all` to update all existing components.

### 2.18.31 updategit

**weblate updategit <project|project/component>**

Fetches remote VCS repositories and updates the internal cache.

You can either define which project or component to update (for example `weblate/application`), or use `--all` to update all existing components.

---

**Shënim:** Usually it is better to configure hooks in the repository to trigger *Hook-e njoftimesh*, instead of regular polling by *updategit*.

---

## 2.19 Lajmërimet

Ndryshuar në versionin 4.0: In prior releases this feature was called whiteboard messages.

Provide info to your translators by posting announcements, site-wide, per project, component, or language.

Announce the purpose, deadlines, status, or specify targets for translation.

The users will receive notification on the announcements for watched projects (unless they opt out).

This can be useful for various things from announcing the purpose of the website to specifying targets for translations.

The announcements can be posted on each level in the *Manage* menu, using *Post announcement*:

Weblate

Dashboard

Projects ▾

Languages ▾

Checks ▾

WeblateOrg

translated 90%

Translations will be used only if they reach 60%.

Components

Languages

Info

Search

Insights ▾

Files ▾

Tools ▾

Manage ▾

Share ▾

Not watching ▾

Post announcement

Message

You can use Markdown and mention users by @username.

Category

Info (light blue) ▾

Category defines color used for the message.

Expiry date

mm/dd/yyyy

The message will be not shown after this date. Use it to announce string freeze and translation deadline for next release.

☒ Notify users

The message is shown for all translations within the project, until its given expiry, or permanently until it is deleted.

Add

Powered by Weblate 4.16 [About Weblate](#) [Legal](#) [Contact](#) [Documentation](#) [Donate to Weblate](#)

It can be also added using the admin interface:

Weblate administration

WELCOME, **WEBLATE TEST**. [RETURN TO WEBLATE](#) / [DOCUMENTATION](#) / [CHANGE PASSWORD](#) / [SIGN OUT](#)

[Home](#) · [Weblate translations](#) · [Announcements](#) · [Add Announcement](#)




### Add Announcement




Required fields are marked in bold.




**Message:**


Translations will be used only if they reach 60%.


You can use Markdown and mention users by @username.

**Project:** WeblateOrg   

**Component:** -----   

**Language:** -----   

**Category:** Info (light blue)   
Category defines color used for the message.

**Expiry date:**  [Today](#)   
The message will be not shown after this date. Use it to announce string freeze and translation deadline for next release.

☒ Notify users

Save and add another Save and continue editing SAVE

The announcements are then shown based on their specified context:

S'është specifikuar kontekst

Shfaqur te pulti (faqja ardhjesh).

Project specified

Shown within the project, including all its components and translations.

Component specified

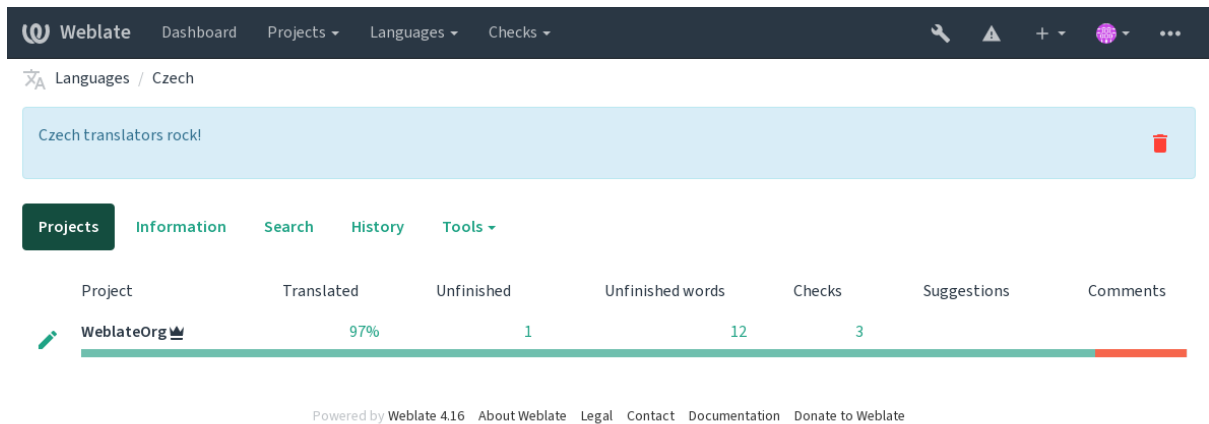
Shown for a given component and all its translations.

Language specified

Shown on the language overview and all translations in that language.

This is how it looks on the language overview page:





## 2.20 Lista Përbërësish

Specify multiple lists of components to appear as options on the user dashboard, from which users can pick one as their default view. See [Pult](#) to learn more.

Ndryshuar në versionin 2.20: A status will be presented for each component list presented on the dashboard.

The names and content of component lists can be specified in the admin interface, in *Component lists* section. Each component list must have a name that is displayed to the user, and a slug representing it in the URL.

Ndryshuar në versionin 2.13: Change dashboard settings for anonymous users from the admin interface, altering what dashboard is presented to unauthenticated users.

### 2.20.1 Automatic component lists

Të reja në versionin 2.13.

Add components to the list automatically based on their slug by creating *Automatic component list assignment* rules.

- Useful for maintaining component lists for large installations, or in case you want to have one component list with all components on your Weblate installation.

---

**Ndihmëz:** Make a component list containing all the components of your Weblate installation.

---

1. Define *Automatic component list assignment* with `^.*$` as regular expression in both the project and the component fields, as shown on this image:

Weblate administration
WELCOME, **WEBLATE TEST**. [RETURN TO WEBLATE](#) / [DOCUMENTATION](#) / [CHANGE PASSWORD](#) / [SIGN OUT](#)

Home · Weblate translations · Component lists · Add Component list

## Add Component list

Required fields are marked in bold.

**Component list name:**  Display name

**URL slug:**  Name used in URLs and filenames.

☒ Show on dashboard  
When enabled this component list will be shown as a tab on the dashboard

Components:

Available components ⓘ

- WeblateOrg/Django
- WeblateOrg/Language names
- WeblateOrg/WeblateOrg

Chosen components ⓘ

Choose all ⓘ Remove all ⓘ

Hold down "Control", or "Command" on a Mac, to select more than one.

AUTOMATIC COMPONENT LIST ASSIGNMENTS

PROJECT REGULAR EXPRESSION ⓘ	COMPONENT REGULAR EXPRESSION ⓘ	DELETE? ⓘ
<input type="text" value="^.*\$"/>	<input type="text" value="^.*\$"/>	<input type="button" value="✕"/>

[+ Add another Automatic component list assignment](#)

## 2.21 Optional Weblate modules

Several optional modules are available for your setup.

### 2.21.1 Git exporter

Të reja në versionin 2.10.

Provides you read-only access to the underlying Git repository using HTTP(S).

#### Instalim

1. Add `weblate.gitexport` to installed apps in `settings.py`:

```
INSTALLED_APPS += ("weblate.gitexport",)
```

2. Export existing repositories by migrating your database after installation:

```
weblate migrate
```

#### Usage

The module automatically hooks into Weblate and sets the exported repository URL in the *Component configuration*. The repositories are accessible under the `/git/` part of the Weblate URL, for example `https://example.org/git/weblate/main/`.

Repositories for publicly available projects can be cloned without authentication:

```
git clone 'https://example.org/git/weblate/main/'
```

Access to browse the repositories with restricted access (with *Private access control* or when `REQUIRE_LOGIN` is enabled) requires an API token which can be obtained in your *user profile*:

```
git clone 'https://user:KEY@example.org/git/weblate/main/'
```

---

**Ndihmëz:** By default members or *Users* group and anonymous user have access to the repositories for public projects via *Access repository* and *Power user* roles.

---

### 2.21.2 Faturim

Të reja në versionin 2.4.

This is used on *Hosted Weblate* to define billing plans, track invoices and usage limits.

#### Instalim

1. Add `weblate.billing` to installed apps in `settings.py`:

```
INSTALLED_APPS += ("weblate.billing",)
```

2. Run the database migration to optionally install additional database structures for the module:

```
weblate migrate
```

### Usage

After installation you can control billing in the admin interface. Users with billing enabled will get new *Billing* tab in their *Profil përdoruesi*.

The billing module additionally allows project admins to create new projects and components without being superusers (see *Adding translation projects and components*). This is possible when following conditions are met:

- The billing is in its configured limits (any overusage results in blocking of project/component creation) and paid (if its price is non zero)
- The user is admin of existing project with billing or user is owner of billing (the latter is necessary when creating new billing for users to be able to import new projects).

Upon project creation user is able to choose which billing should be charged for the project in case he has access to more of them.

### 2.21.3 Ligjore

Të reja në versionin 2.15.

This is used on *Hosted Weblate* to provide required legal documents. It comes provided with blank documents, and you are expected to fill out the following templates in the documents:

**legal/documents/tos.html**

Terms of service document

**legal/documents/privacy.html**

Privacy policy document

**legal/documents/summary.html**

Short overview of the terms of service and privacy policy

On changing the terms of service documents, please adjust `LEGAL_TOS_DATE` so that users are forced to agree with the updated documents.

---

**Shënim:** Legal documents for the Hosted Weblate service are available in this Git repository <<https://github.com/WeblateOrg/wllegal/tree/main/wllegal/templates/legal/documents>>.

Most likely these will not be directly usable to you, but might come in handy as a starting point if adjusted to meet your needs.

---

### Instalim

1. Add `weblate.legal` to installed apps in `settings.py`:

```
INSTALLED_APPS += ("weblate.legal",)

# Optional:

# Social auth pipeline to confirm TOS upon registration/subsequent sign in
SOCIAL_AUTH_PIPELINE += ("weblate.legal.pipeline.tos_confirm",)

# Middleware to enforce TOS confirmation of signed in users
MIDDLEWARE += [
    "weblate.legal.middleware.RequireTOSMiddleware",
]
```

2. Run the database migration to optionally install additional database structures for the module:

```
weblate migrate
```

3. Edit the legal documents in the `weblate/legal/templates/legal/` folder to match your service.

## Usage

After installation and editing, the legal documents are shown in the Weblate UI.

### 2.21.4 Avatars

Avatars are downloaded and cached server-side to reduce information leaks to the sites serving them by default. The built-in support for fetching avatars from e-mails addresses configured for it can be turned off using `ENABLE_AVATARS`.

Weblate currently supports:

- Gravatar
- Libravatar

**Shihni edhe:**

*Avatar caching, AVATAR\_URL\_PREFIX, ENABLE\_AVATARS*

### 2.21.5 Spam protection

You can protect against spamming by users by using the [Akismet](#) service.

1. Install the *akismet* Python module (this is already included in the official Docker image).
2. Obtain the Akismet API key.
3. Store it as `AKISMET_API_KEY` or `WEBLATE_AKISMET_API_KEY` in Docker.

Following content is sent to Akismet for checking:

- Suggestions from unauthenticated users
- Project and component descriptions and links

---

**Shënim:** This (among other things) relies on IP address of the client, please see [Running behind reverse proxy](#) for properly configuring that.

---

**Shihni edhe:**

*Running behind reverse proxy, AKISMET\_API\_KEY, WEBLATE\_AKISMET\_API\_KEY*

### 2.21.6 Signing Git commits with GnuPG

Të reja në versionin 3.1.

All commits can be signed by the GnuPG key of the Weblate instance.

1. Turn on `WEBLATE_GPG_IDENTITY`. (Weblate will generate a GnuPG key when needed and will use it to sign all translation commits.)

This feature needs GnuPG 2.1 or newer installed.

You can find the key in the `DATA_DIR` and the public key is shown on the «About» page:

The screenshot shows the Weblate web interface. At the top, there's a navigation bar with 'Weblate' logo, 'Dashboard', 'Projects', 'Languages', and 'Checks'. On the right, there are links for 'Register', 'Sign in', and a menu icon. Below the navigation bar, there's a breadcrumb trail: 'About Weblate / Weblate keys'. Underneath, there are three tabs: 'About Weblate', 'Statistics', and 'Keys' (which is active). The main content area is divided into two sections: 'SSH key' and 'Commit signing'. The 'SSH key' section has a title bar with an information icon. Below it, a text box explains that Weblate uses SSH keys for remote repositories and provides a public key for granting access. The key is displayed in a monospace font. The 'Commit signing' section also has a title bar with an information icon. It explains that all commits made with Weblate are signed with a specific GPG key and provides the corresponding public key block in a monospace font.

SSH key

Weblate uses SSH key to access remote repositories. The corresponding public key is found below, you can use it to grant Weblate access to a repository.

```
ssh-rsa
AAAAB3NzaC1yc2EAAAADAQABAAQDS44KQNZ8FKPCbs6hiŷpnovamGbWdxgRSjmbGwJV0ZMgkux4GAuPY69M6ZeWbC1skyQJxFPcqyFCvoZniU1yVhlLwp1uYlW1v
Weblate
```

Commit signing

All commits made with Weblate are signed with the GPG key 56E3C078521F2FFAB015106E7105A114D5061D6A, for which the corresponding public key is found below.

```
-----BEGIN PGP PUBLIC KEY BLOCK-----

mQGNBGP/WzoBDADL1oNK7oXL4YPx0wZIC99aTB0D5z8gA8Pdlcpk4mkdYBveDrLA
D/IW7z/mfgSj0Yx3uZ8gkNMLM9mvAA0zURvQCpvZZN/Cudequa7ADtVYVeXaZ
PvCG9M8256PF2ZyO+PUI67HpLEJzHrhFjtjQcRoImKWMWfVfqHsL99lyq2lLeI7q
BaP/RKsbm09ziix/TGNMGPOq4l3JWtBfuApD5yp18235BjuabR++esiy4CtjRe0J
ncpNXAX7fyOt09IU3gUgmBRE3x8oH3B4fkjNAqK/rRobclWruW/3lsmMr9kt9wjh
lMLevg8aMnd0i+wq48sUpVXoo6nZ5gPoOzIR9EtvEuNJBLoMgQzdg3pgsPhhhH9
SaNbr2+V7BD10nyfqYuZRUec6GcbVXzdXfu8IzSjGktZzfjx14DvprEIL+HsAu2c
9kR08KS12kTUQHQdyJnEjIN5Q2tdabkiNgZwSOgHgjaN9kucnWOYeQDqdyIjklR
fM9xhcf08w6uRZ0AEQEAAbQdV2VibGF0ZSA8d2VibGF0ZUBleGFtcGxlLmNvbT6J
Ac4EEwEKAdgWlQRW48B4Uh8v+rAVEG5xBaEU1QYdagUCY/9bOglbAwULCQgHAgYV
CgklCwIEFgIDAQIeAQIXgAAKCRBxBaEU1QYdapDkDACvKLp0vyAXKzfMNq0hoiyW
IHMk/zGH55mM04V1DyCvMnbuHkMfGu2y8mfq2QsrgelTUBikf0lyLu037+I/fJkO
-----
```

Powered by Weblate 4.16 About Weblate Legal Contact Documentation Donate to Weblate

2. Alternatively you can also import existing keys into Weblate, just set `HOME=$DATA_DIR/home` when invoking `gpg`.

#### Shihni edhe:

`WEBLATE_GPG_IDENTITY`

## 2.21.7 Rate limiting

Ndryshuar në versionin 3.2: The rate limiting now accepts more fine-grained configuration.

Ndryshuar në versionin 4.6: The rate limiting no longer applies to superusers.

Several operations in Weblate are rate limited. At most `RATELIMIT_ATTEMPTS` attempts are allowed within `RATELIMIT_WINDOW` seconds. The user is then blocked for `RATELIMIT_LOCKOUT`. There are also settings specific to scopes, for example `RATELIMIT_CONTACT_ATTEMPTS` or `RATELIMIT_TRANSLATE_ATTEMPTS`. The table below is a full list of available scopes.

The following operations are subject to rate limiting:

Emër	Fokus	Allowed attempts	Ratelimit window	Lockout period
Regjistrim	REGISTRATION	5	300	600
Sending message to admins	MESSAGE	2	300	600
Password authentication on sign in	LOGIN	5	300	600
Sitewide search	SEARCH	6	60	60
Translating	TRANSLATE	30	60	600
Adding to glossary	GLOSSARY	30	60	600
Starting translation into a new language	LANGUAGE	2	300	600
Creating new project	PROJECT	5	600	600

If a user fails to sign in `AUTH_LOCK_ATTEMPTS` times, password authentication will be turned off on the account until having gone through the process of having its password reset.

The settings can be also applied in the Docker container by adding `WEBLATE_` prefix to the setting name, for example `RATELIMIT_ATTEMPTS` becomes `WEBLATE_RATELIMIT_ATTEMPTS`.

The API has separate rate limiting settings, see [API rate limiting](#).

#### Shihni edhe:

*Rate limiting, Running behind reverse proxy, API rate limiting*

## 2.21.8 Fedora Messaging integration

Fedora Messaging is AMQP-based publisher for all changes happening in Weblate. You can hook additional services on changes happening in Weblate using this.

The Fedora Messaging integration is available as a separate Python module `weblate-fedora-messaging`. Please see [https://github.com/WeblateOrg/fedora\\_messaging/](https://github.com/WeblateOrg/fedora_messaging/) for setup instructions.

## 2.22 Përshtatje e Weblate-it

Extend and customize using Django and Python. Contribute your changes upstream so that everybody can benefit. This reduces your maintenance costs; code in Weblate is taken care of when changing internal interfaces or refactoring the code.

**Sinjalizim:** Neither internal interfaces nor templates are considered a stable API. Please review your own customizations for every upgrade, the interfaces or their semantics might change without notice.

#### Shihni edhe:

*Dhënie ndihmese te Weblate*

### 2.22.1 Krijim i një moduli Python

If you are not familiar with Python, you might want to look into [Python For Beginners](#), explaining the basics and pointing to further tutorials.

To write a file with custom Python code (called a module), a place to store it is needed, either in the system path (usually something like `/usr/lib/python3.9/site-packages/`) or in the Weblate directory, which is also added to the interpreter search path.

Të reja në versionin 3.8-5: When *using Docker*, you can place Python modules in `/app/data/python/` (see *Docker container volumes*), so they can be loaded by Weblate, for example from a *settings override file*.

Better yet, turn your customization into a proper Python package:

1. Create a folder for your package (we will use `weblate_customization`).
2. Within it, create a `setup.py` file to describe the package:

```
from setuptools import setup

setup(
    name="weblate_customization",
    version="0.0.1",
    author="Your name",
    author_email="yourname@example.com",
    description="Sample Custom check for Weblate.",
    license="GPLv3+",
    keywords="Weblate check example",
    packages=["weblate_customization"],
)
```

3. Create a folder for the Python module (also called `weblate_customization`) for the customization code.
4. Within it, create a `__init__.py` file to make sure Python can import the module.
5. This package can now be installed using `pip install -e`. More info to be found in [Editable installs](#).
6. Once installed, the module can be used in the Weblate configuration (for example `weblate_customization.checks.FooCheck`).

Your package structure should look like this:

```
weblate_customization
├── setup.py
└── weblate_customization
    ├── __init__.py
    ├── addons.py
    └── checks.py
```

You can find an example of customizing Weblate at <https://github.com/WeblateOrg/customize-example>, it covers all the topics described below.

### 2.22.2 Ndryshimi i stemës

1. Create a simple Django app containing the static files you want to overwrite (see *Krijim i një moduli Python*).

Branding appears in the following files:

**icons/weblate.svg**

Stemë e shfaqur te shtylla e lëvizjeve.

**logo-\*.png**

Web icons depending on screen resolution and web-browser.



**favicon.ico**

Web icon used by legacy browsers.

**weblate-\*.png**

Avatars for bots or anonymous users. Some web-browsers use these as shortcut icons.

**email-logo.png**

E përdorur në email-e njoftimesh.

2. Add it to `INSTALLED_APPS`:

```
INSTALLED_APPS = (
    # Add your customization as first
    "weblate_customization",
    # Weblate apps are here...
)
```

3. Run `weblate collectstatic --noinput`, to collect static files served to clients.

**Shihni edhe:**

How to manage static files (e.g. images, JavaScript, CSS), *Serving static files*

### 2.22.3 Custom quality checks, add-ons and auto-fixes

To install your code for *Custom automatic fixups*, *Si të shkruani kontrollet tuaja* or *Writing add-on* in Weblate:

1. Place the files into your Python module containing the Weblate customization (see *Krijim i një moduli Python*).
2. Add its fully-qualified path to the Python class in the dedicated settings (`WEBLATE_ADDONS`, `CHECK_LIST` or `AUTOFIX_LIST`):

```
# Checks
CHECK_LIST += ("weblate_customization.checks.FooCheck",)

# Autofixes
AUTOFIX_LIST += ("weblate_customization.autofix.FooFixer",)

# Add-ons
WEBLATE_ADDONS += ("weblate_customization.addons.ExamplePreAddon",)
```

**Shihni edhe:**

*Custom automatic fixups*, *Si të shkruani kontrollet tuaja*, *Writing add-on*, *Executing scripts from add-on*

## 2.23 Ndërfaqe administrimi

The management interface offer administration settings under the `/manage/` URL. It is available for users signed in with admin privileges, accessible by using the wrench icon top right:

Manage

Weblate status Backups Translation memory Performance report SSH keys Alerts Repositories Users Teams

Appearance Tools Automatic suggestions Billing

Weblate support status ⓘ

**Weblate version** 4.16 — eb73d693310f0d9403c31ded4ff00c5f778150b5

**Support status** Community support Refresh support status

Purchase support package Donate to Weblate

Activate support package ⓘ

The support packages include priority e-mail support, or cloud backups of your Weblate installation.

**Activation token**

Please enter the activation token obtained when making the subscription.

Activate Purchase support package

Powered by Weblate 4.16 About Weblate Legal Contact Documentation Donate to Weblate

It includes basic overview of your Weblate:

- Support status, see *Getting support for Weblate*
- Backups, see *Kopjeruajtje dhe zhvendosje e Weblate*
- Shared translation memory, see *Kujtesë Përkthimesh*
- Performance report to review Weblate health and length of Celery queues
- SSH keys management, see *Depo SSH*
- Alerts overview for all components, see alerts

## 2.23.1 Ndërfaqe përgjegjësi Django

**Sinjalizim:** Use with caution as this is a low level interface. You should not need it in most cases as most things are comfortably approachable through Weblate UI or API.

Here you can manage objects stored in the database, such as users, translations and other settings:

Weblate administration

WELCOME **WEBLATE TEST** [RETURN TO WEBLATE](#) / [DOCUMENTATION](#) / [CHANGE PASSWORD](#) / [SIGN OUT](#)

Site administration

REPORTS

Weblate support status

Status of repositories

SSH keys

Performance report

Translation memory

ACCOUNTS

Audit log entries

User profiles

Verified e-mails

AUTH TOKEN

Tokens

AUTHENTICATION

Groups

Roles

Users

BILLING

Billing plans

Customer billings

Invoices

FONTS

Font groups

Fonts

LEGAL

TOS agreements

PERIODIC TASKS

Clocked

Crontabs

Intervals

Periodic tasks

Solar events

PYTHON SOCIAL AUTH

Associations

Nonces

User social auths

SCREENSHOTS

Screenshots

TRANSLATION MEMORY

Translation memory entries

WEBLATE CONFIGURATION

Settings

WEBLATE LANGUAGES

Languages

WEBLATE TRANSLATIONS

Announcements

Component lists

Components

Contributor agreements

Projects

Recent actions

My actions

None available

In the *Reports* section, you can check the status of your site, tweak it for *Production setup*, or manage SSH keys used to access *Hyrje në depo*.

Manage database objects under any of the sections. The most interesting one is probably *Weblate translations*, where you can manage translatable projects, see *Project configuration* and *Component configuration*.

*Weblate languages* holds language definitions, explained further in *Language definitions*.

### Shtimi i një projekti

Adding a project serves as container for all components. Usually you create one project for one piece of software, or book (See *Project configuration* for info on individual parameters):

## Weblate administration

WELCOME **WEBLATE TEST** [RETURN TO WEBLATE](#) / [DOCUMENTATION](#) / [CHANGE PASSWORD](#) / [SIGN OUT](#)[Home](#) · [Weblate translations](#) · [Projects](#) · [Add Project](#)

## Add Project

Required fields are marked in bold.

<b>Project name:</b>	<input type="text" value="WeblateOrg"/>
	Display name

---

<b>URL slug:</b>	<input type="text" value="weblateorg"/>
	Name used in URLs and filenames.

---

<b>Project website:</b>	<input type="text" value="https://weblate.org/"/>
	Main website of translated project.

---

Translation instructions:	<div><input type="text" value="https://weblate.org/contribute/"/></div>
	You can use Markdown and mention users by @username.

---

☒ **Set "Language-Team" header**  
Lets Weblate update the "Language-Team" file header of your project.

---

☒ **Use shared translation memory**  
Uses the pool of shared translations between projects.

---

☒ **Contribute to shared translation memory**  
Contributes to the pool of shared translations between projects.

---

<b>Access control:</b>	<div>Protected ▾</div>
	How to restrict access to this project is detailed in the documentation.

---

☐ **Enable reviews**  
Requires dedicated reviewers to approve translations.

---

☐ **Enable source reviews**  
Requires dedicated reviewers to approve source strings.

---

☒ **Enable hooks**  
Whether to allow updating this repository by remote hooks.

---

Language aliases:	<div><input type="text"/></div>
	Comma-separated list of language code mappings, for example: en_GB:en,en_US:en

---

Machinery settings:	<div><input type="text" value="⌀"/></div>
---------------------	---

---

**Shihni edhe:***Project configuration*

## Përbërës dygjuhësh

Once you have added a project, translation components can be added to it. (See *Component configuration* for info regarding individual parameters):

[illegible]

### Shihni edhe:

*Component configuration, Formate dygjuhësh dhe njëgjuhësh*

### Përbërës njëgjuhësh

For easier translation of these, provide a template file containing the mapping of message IDs to its respective source language (usually English). (See *Component configuration* for info regarding individual parameters):



Weblate administration
[Weblate 1.16.4](#)
[Return to Weblate](#)
[Documentation](#)
[Feedback](#)
[Help](#)

[Home](#)
[Recent translations](#)
[Components](#)
[Add component](#)

Add Component

Required fields are marked with \*.

Component name

URL slug

Project

Weblate

Version control system

Git

Source code repository

Repository push URL

Repository browser

Expected repository URL

Source string file reporting address

Repository branch

Push branch

File mask

Metadata base language file

Use base file

☒

Intermediate language file

Language for new translations

File format

Locked

☐

Allow translation propagation

☒

Run on suggestions

☒

Suggestion voting

☐

Automatic suggestions

☒

Translation flags

Enforced checks

Translation browser

Contributor agreement

Add new translation

Language code style

Language strings

☐

Merge style

Control message when translating

Control message when adding translation

Control message when merging translation

Control message when merging translation

Control message when add-on makes a change

Merge request message

Push on commit

☒

Age of changes to commit

Push on merge

☒

Source language

Language filter

Variety regular expression

Priority

Restricted component

☐

Show in projects

Use as a gallery

☐

Library color

Remote version

Local version

Save and add another

Save and update details

Save

**Shihni edhe:**

*Component configuration, Formate dygjuhësh dhe njëgjuhësh*

## 2.24 Getting support for Weblate

Weblate is copylefted libre software with community support. Subscribers receive priority support at no extra charge. Prepaid help packages are available for everyone. You can find more info about current support offerings at <https://weblate.org/support/>.

### 2.24.1 Integrating support

Të reja në versionin 3.8.

Purchased support packages can optionally be integrated into your Weblate [subscription management](#) interface, from where you will find a link to it. Basic instance details about your installation are also reported back to Weblate this way.

The screenshot shows the Weblate dashboard interface. At the top, there's a navigation bar with 'Weblate' logo, 'Dashboard', 'Projects', 'Languages', and 'Checks'. Below this is a 'Manage' section with various tabs: 'Weblate status' (active), 'Backups', 'Translation memory', 'Performance report', 'SSH keys', 'Alerts', 'Repositories', 'Users', 'Teams', 'Appearance', 'Tools', 'Automatic suggestions', and 'Billing'. The 'Weblate status' section displays 'Weblate support status' with an information icon. It shows 'Weblate version' as 4.16 with a long hash, and 'Support status' as 'Community support' with a 'Refresh support status' link. Below this are two buttons: 'Purchase support package' and 'Donate to Weblate'. The 'Activate support package' section follows, with an information icon. It contains a text box for 'Activation token' and a message: 'The support packages include priority e-mail support, or cloud backups of your Weblate installation. Please enter the activation token obtained when making the subscription.' At the bottom of this section are 'Activate' and 'Purchase support package' buttons.

Powered by Weblate 4.16 [About Weblate](#) [Legal](#) [Contact](#) [Documentation](#) [Donate to Weblate](#)

### 2.24.2 Data submitted to the Weblate

- URL where your Weblate instance is configured
- Your site title
- The Weblate version you are running
- Tallies of some objects in your Weblate database (projects, components, languages, source strings and users)
- The public SSH key of your instance

Additionally, when *Zbuloni Weblate-in* is turned on:

- List of public projects (name, URL and website)

No other data is submitted.

### 2.24.3 Integration services

- See if your support package is still valid
- *Weblate provisioned backup storage*
- *Zbuloni Weblate-in*

---

**Ndihmëz:** Purchased support packages are already activated upon purchase, and can be used without integrating them.

---

### 2.24.4 Zbuloni Weblate-in

Të reja në versionin 4.5.2.

---

**Shënim:** Kjo veçori gjendet aktualisht në version të hershëm beta.

---

Discover Weblate is an opt-in service that makes it easier for users to find Weblate servers and communities. Users can browse registered services on <<https://weblate.org/discover/>>, and find there projects to contribute.

#### Getting listed

---

**Ndihmëz:** Participating in Discover Weblate makes Weblate submit some information about your server, please see *Data submitted to the Weblate*.

---

To list your server with an active support subscription (see *Integrating support*) in Discover Weblate all you need to do is turn this on in the management panel:

Weblate
Dashboard
Projects
Languages
Checks

Manage

Weblate status
Backups
Translation memory
Performance report
SSH keys
Alerts
Repositories
Users
Teams

Appearance
Tools
Automatic suggestions
Billing

Weblate support status

Weblate version
4.16 — eb73d693310f0d9403c31ded4ff00c5f778150b5

Support status
Community support
Refresh support status

Discover Weblate
Your Weblate is not listed on weblate.org
Browse discovery

Enable discovery

Manage support package
Purchase support package
Donate to Weblate

Activate support package

The support packages include priority e-mail support, or cloud backups of your Weblate installation.

Activation token

Please enter the activation token obtained when making the subscription.

Activate
Purchase support package

Powered by Weblate 4.16
About Weblate
Legal
Contact
Documentation
Donate to Weblate

Listing your server without a support subscription in Discover Weblate:

1. Register yourself at <<https://weblate.org/user/>>
2. Register your Weblate server in the discovery database at <<https://weblate.org/subscription/discovery/>>
3. Confirm the service activation in your Weblate and turn on the discovery listing in your Weblate management page using *Enable discovery* button:

**Weblate status**

**Weblate version** 4.16 — eb73d693310f0d9403c31ded4ff00c5f778150b5

**Support status** Community support [Refresh support status](#)

**Discover Weblate** Your Weblate is not listed on weblate.org [Browse discovery](#)

[Enable discovery](#)

[Manage support package](#) [Purchase support package](#) [Donate to Weblate](#)

**Activate support package**

The support packages include priority e-mail support, or cloud backups of your Weblate installation.

**Activation token**

Please enter the activation token obtained when making the subscription.

[Activate](#) [Purchase support package](#)

Powered by Weblate 4.16 [About Weblate](#) [Legal](#) [Contact](#) [Documentation](#) [Donate to Weblate](#)

## Customizing listing

You can customize the listing by providing a text and image (570 x 260 pixels) at <https://weblate.org/user/>.

## 2.25 Dokumente ligjore

**Shënim:** Herein you will find various legal information you might need to operate Weblate in certain legal jurisdictions. It is provided as a means of guidance, without any warranty of accuracy or correctness. It is ultimately your responsibility to ensure that your use of Weblate complies with all applicable laws and regulations.

### 2.25.1 Licensing compliance

Weblate comes with [REUSE 3.0](#) compliant license specification.

### 2.25.2 ITAR dhe kontrolle të tjera eksporti

Weblate can be run within your own datacenter or virtual private cloud. As such, it can be used to store ITAR or other export-controlled information, however, end users are responsible for ensuring such compliance.

The Hosted Weblate service has not been audited for compliance with ITAR or other export controls, and does not currently offer the ability to restrict translations access by country.

### 2.25.3 Kontrolle fshehtëzimi të ShBA-ee

Weblate does not contain any cryptographic code, but might be subject export controls as it uses third party components utilizing cryptography for authentication, data-integrity and -confidentiality.

Most likely Weblate would be classified as ECCN 5D002 or 5D992 and, as publicly available libre software, it should not be subject to EAR (see [Encryption items NOT Subject to the EAR](#)).

Software components used by Weblate (listing only components related to cryptographic function):

#### Python

See [https://wiki.python.org/moin/PythonSoftwareFoundationLicenseFaq#Is\\_Python\\_subject\\_to\\_export\\_laws.3F](https://wiki.python.org/moin/PythonSoftwareFoundationLicenseFaq#Is_Python_subject_to_export_laws.3F)

#### GnuPG

Optionally used by Weblate

#### Git

Optionally used by Weblate

#### curl

Përdorur nga Git

#### OpenSSL

Përdorur nga Python dhe cURL

The strength of encryption keys depends on the configuration of Weblate and the third party components it interacts with, but in any decent setup it will include all export restricted cryptographic functions:

- In excess of 56 bits for a symmetric algorithm
- Factorisation of integers in excess of 512 bits for an asymmetric algorithm
- Computation of discrete logarithms in a multiplicative group of a finite field of size greater than 512 bits for an asymmetric algorithm
- Discrete logarithms in a group different than above in excess of 112 bits for an asymmetric algorithm

Weblate doesn't have any cryptographic activation feature, but it can be configured in a way where no cryptography code would be involved. The cryptographic features include:

- Accessing remote servers using secure protocols (HTTPS)
- Generating signatures for code commits (PGP)

#### Shihni edhe:

[Export Controls \(EAR\) on Open Source Software](#)

### 3.1 Dhënie ndihmese te Weblate

There are dozens of ways to improve Weblate. You can choose the one you feel comfortable with, be it coding, graphics design, documentation, sponsorship, or an idea:

- *Njoftim problemesh në Weblate*
- *Starting contributing code to Weblate*
- *Contributing to Weblate modules*
- *Përkthim i Weblate-it*
- *Contribute to Weblate documentation*
- *Weblate discussions*
- *Financim i zhvillimit të Weblate-it*

#### 3.1.1 Përkthim i Weblate-it

Weblate is continually being [translated](#) using Weblate itself. Feel free to take your part in the effort of making Weblate available in as many human languages as possible. It brings Weblate closer to its users!

If you find a possible mistake in the source string, you can mark it with a comment in the Weblate editor. This way, it can be discussed and corrected. If you're certain, you can also click on the link in the *Source string location* section and submit a PR with your correction.

### 3.1.2 Contribute to Weblate documentation

You are welcome to improve the documentation page of your choice. Do it easily by clicking the *Edit on GitHub* button in the top-right corner of the page.

Please respect these guidelines while writing:

1. Don't remove part of the documentation if it's valid.
2. Use clear and easily-understandable language. You are writing tech docs, not a poem. Not all docs readers are native speakers, be thoughtful.
3. Don't be afraid to ask if you are not certain. If you have to ask about some feature while editing, don't change its docs before you have the answer. This means: You change or ask. Don't do both at the same time.
4. Verify your changes by performing described actions while following the docs.
5. Send PR with changes in small chunks to make it easier and quicker to review and merge.
6. If you want to rewrite and change the structure of a big article, do it in two steps:
  1. Rewrite
  2. Once the rewrite is reviewed, polished, and merged, change the structure of the paragraphs in another PR.

---

**Ndihmëz:** You can [translate the docs](#).

---

### 3.1.3 Extending built-in language definitions

The language definitions are in the [weblate-language-data repository](#).

You are welcome to add missing language definitions to `languages.csv`, other files are generated from that file.

### 3.1.4 Weblate discussions

If you have an idea and not sure if it's suitable for an issue, don't worry. You can join the community in [GitHub discussions](#).

### 3.1.5 Financim i zhvillimit të Weblate-it

You can boost Weblate's development on the [donate page](#). Funds collected there are used to enable gratis hosting for libre software projects and further development of Weblate. Please check the [donate page](#) for options, such as funding goals and the rewards you get as a proud funder.

#### Supporters who have funded Weblate

Listë e Përkrahësve të Weblate-it:

- Yashiro Ccs
- Cheng-Chia Tseng
- Timon Reinhard
- [Cassidy James](#)
- Loic Dachary
- Marozed



- <https://freedombox.org/>
- GNU Solidario (GNU Health)
- BallotReady
- Richard Nespithal
- MyExpenses.Mobi
- Michael Totschnig

Do you want to be in the list? Please see options on the [Donate to Weblate](#).

## 3.2 Starting contributing code to Weblate

Understand the Weblate source code by going through *Kod burim i Weblate-it*, *Pjesa e dukshme e Weblate-it* and *Gjërat e brendshme të Weblate-it*.

### 3.2.1 Starting with the codebase

Familiarize yourself with the Weblate codebase, by having a go at the bugs labelled [good first issue](#).

You are welcome to start working on these issues without asking. Just announce that in the issue, so that it's clear that somebody is working on that issue.

### 3.2.2 Xhirim lokalisht i Weblate-it

The most comfortable approach to get started with Weblate development is to follow *Installing from sources*. It will get you a virtualenv with editable Weblate sources.

1. Clone the Weblate source code:

```
git clone https://github.com/WeblateOrg/weblate.git
cd weblate
```

2. Create a virtualenv:

```
virtualenv .venv
.venv/bin/activate
```

3. Install Weblate (for this you need some system dependencies, see *Installing from sources*):

```
pip install -e .
```

3. Install all dependencies useful for development:

```
pip install -r requirements-dev.txt
```

4. Start a development server:

```
weblate runserver
```

5. Depending on your configuration, you might also want to start Celery workers:

```
./weblate/examples/celery start
```

6. To run a test (see *Testim vendor* for more details):

```
. scripts/test-database.sh
./manage.py test
```

**Shihni edhe:**

*Installing from sources*

### 3.2.3 Running Weblate locally in Docker

If you have Docker and docker-compose installed, you can spin up the development environment by simply running:

```
./rundev.sh
```

It will create a development Docker image and start it. Weblate is running on <http://127.0.0.1:8080/> and you can sign in as the user `admin` using `admin` as the password. The new installation is empty, so you might want to continue with *Adding translation projects and components*.

The `Dockerfile` and `docker-compose.yml` for this are located in the `dev-docker` directory.

The script also accepts some parameters, to execute tests, run it with the `test` parameter and then specify any `test` parameters, for example running only tests in the `weblate.machine` module:

```
./rundev.sh test --failfast weblate.machine
```

---

**Shënim:** Be careful that your Docker containers are up and running before running the tests. You can check that by running the `docker ps` command.

---

To display the logs:

```
./rundev.sh logs
```

To stop the background containers, run:

```
./rundev.sh stop
```

Running the script without arguments will re-create the Docker container and restart it.

---

**Shënim:** This is not a suitable setup for production, as it includes several hacks which are insecure, but they make development easier.

---

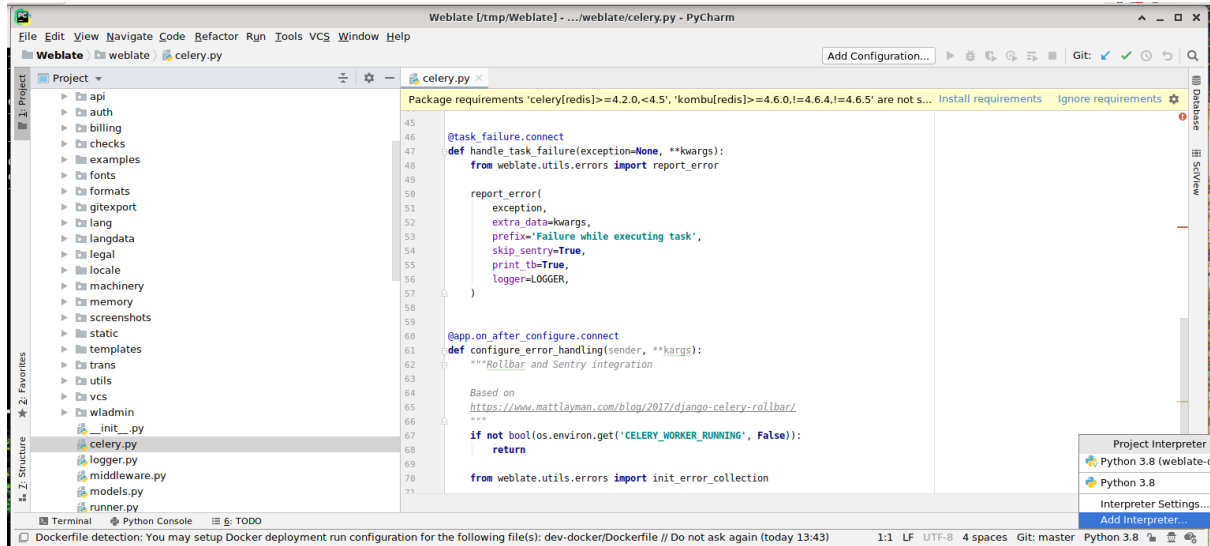
### 3.2.4 Bootstrapping your devel instance

You might want to use *import\_demo* to create demo translations and *createadmin* to make an admin user.

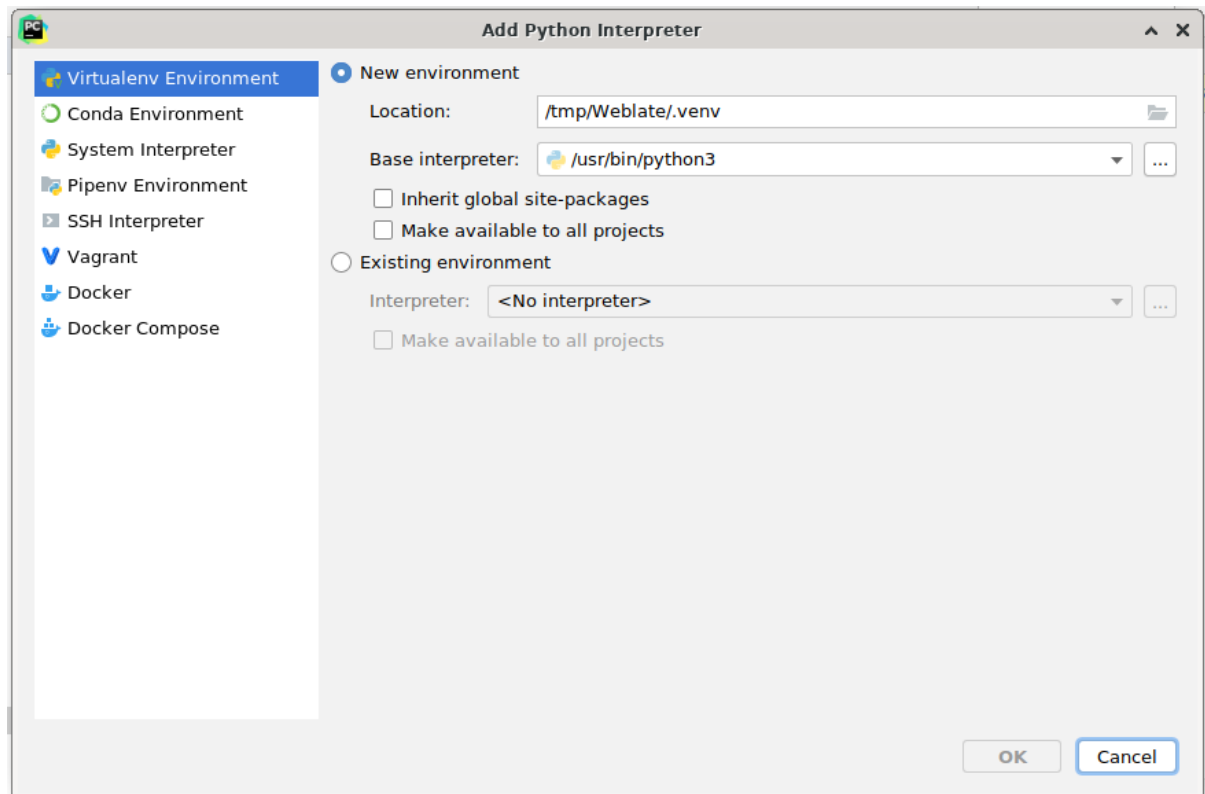
### 3.2.5 Coding Weblate with PyCharm

PyCharm is a known IDE for Python, here are some guidelines to help you set up your Weblate project in it.

Considering you have just cloned the GitHub repository to a folder, just open it with PyCharm. Once the IDE is open, the first step is to specify the interpreter you want to use:

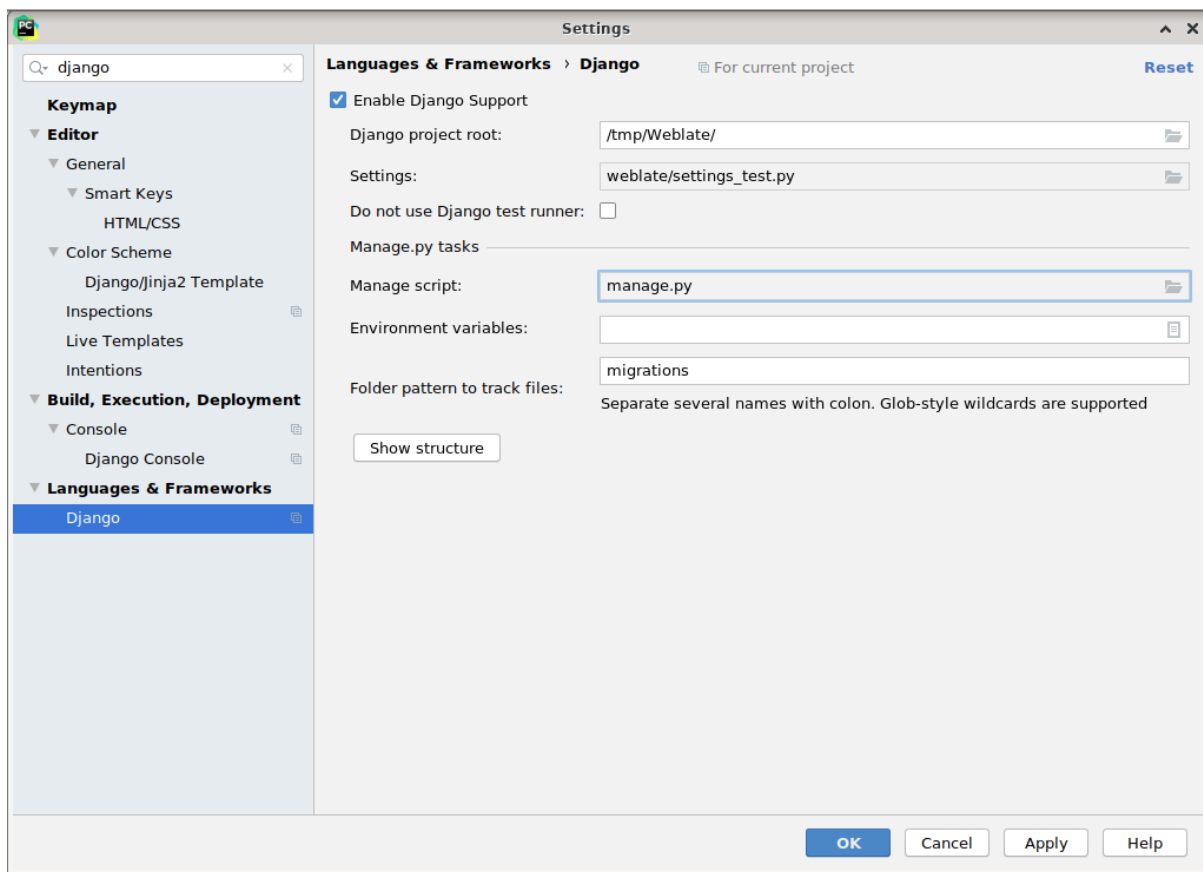


You can either choose to let PyCharm create the virtualenv for you, or select an already existing one:



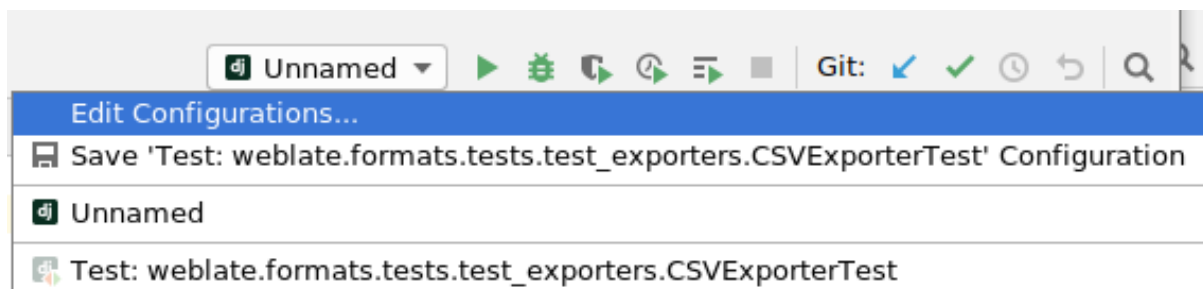
Don't forget to install the dependencies once the interpreter is set: Either through the console (the console from the IDE will directly use your virtualenv by default), or through the interface when you get a warning about missing dependencies.

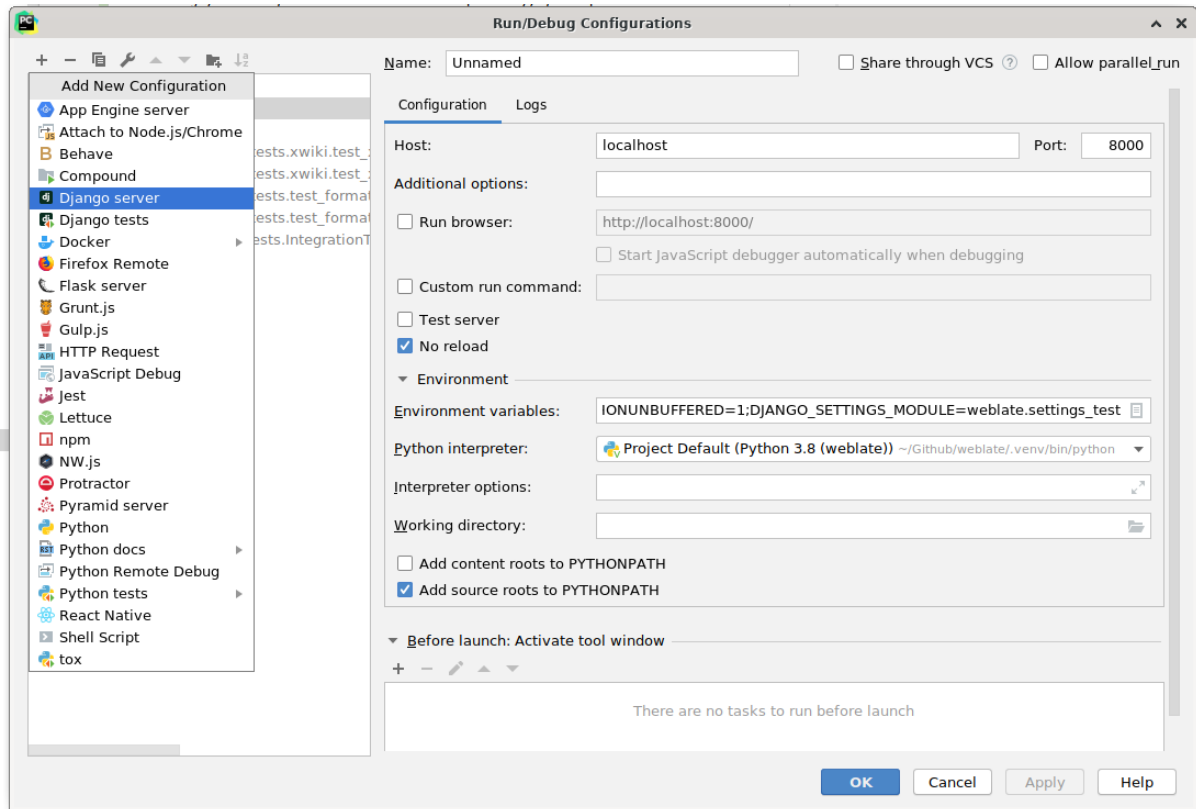
The second step is to set the right info to use Django natively inside PyCharm: The idea is to be able to immediately trigger the unit tests in the IDE. For that you need to specify the root path of the Django project and the path to its settings:



Be careful, the *Django project root* is the actual root of the repository, not the Weblate sub-directory. About the settings, you could use the `weblate/settings_test.py` from the repository, but you could create your own setting and set it there.

The last step is to run the server and to put breakpoints in the code to be able to debug it. This is done by creating a new *Django Server* configuration:





**Ndihmëz:** Be careful with the property called *No reload*: It prevents the server from being reloaded live if you modify files. This allows the existing debugger breakpoints to persist, when they normally would be discarded upon reloading the server.

## 3.3 Kod burim i Weblate-it

Weblate is developed on [GitHub](#). You are welcome to fork the code and open pull requests. Patches in any other form are welcome too.

### Shihni edhe:

Check out *Gjërat e brendshme të Weblate-it* to see how Weblate looks from inside.

### 3.3.1 Coding guidelines

Any code for Weblate should be written with [Security by Design Principles](#) in mind.

Any code should come with documentation explaining the behavior. Don't forget documenting methods, complex code blocks, or user visible features.

Any new code should utilize [PEP 484](#) type hints. We're not checking this in our CI yet as existing code does not yet include them.

### 3.3.2 Coding standard and linting the code

The code should follow PEP-8 coding guidelines and should be formatted using **black** code formatter.

To check the code quality, you can use **flake8**, the recommended plugins are listed in `.pre-commit-config.yaml` and its configuration is placed in `setup.cfg`.

The easiest approach to enforce all this is to install **pre-commit**. The repository contains configuration for it to verify the committed files are sane. After installing it (it is already included in the `requirements-lint.txt`) turn it on by running `pre-commit install` in Weblate checkout. This way all your changes will be automatically checked.

You can also trigger check manually, to check all files run:

```
pre-commit run --all
```

## 3.4 Diagnostikim Weblate-i

Bugs can behave as application crashes or as various misbehavior. You are welcome to collect info on any such issue and submit it to the [issue tracker](#).

### 3.4.1 Mënyra diagnostikim

Turning on debug mode will make the exceptions show in the web browser. This is useful to debug issues in the web interface, but not suitable for a production environment because it has performance consequences and might leak private data.

In a production environment, use [ADMINS](#) to receive e-mails containing error reports, or configure error collection using a third-party service.

#### Shihni edhe:

*[Disable debug mode](#), [Properly configure admins](#), [Collecting error reports](#)*

### 3.4.2 Regjistra Weblate-i

Weblate can produce detailed logs of what is going on in the background. In the default configuration it uses syslog and that makes the log appear either in `/var/log/messages` or `/var/log/syslog` (depending on your syslog daemon configuration).

The Celery process (see [Background tasks using Celery](#)) usually produces its own logs as well. The example system-wide setups logs to several files under `/var/log/celery/`.

Docker containers log to their output (as per usual in the Docker world), so you can look at the logs using `docker-compose logs`.

#### Shihni edhe:

*[Sample configuration](#) contains `LOGGING` configuration.*

### 3.4.3 Not processing background tasks

A lot of things are done in the background by Celery workers. If things like sending out e-mails or component removal does not work, there might be a related issue.

Things to check in that case:

- Check that the Celery process is running, see *Background tasks using Celery*
- Check the Celery queue status, either in *Ndërfaqe administrimi*, or using `celery_queues`
- Look in the Celery logs for errors (see *Regjistra Weblate-i*)

### 3.4.4 Not receiving e-mails from Weblate

You can verify whether outgoing e-mail is working correctly by using the `sendtestemail` management command (see *Invoking management commands* for instructions on how to invoke it in different environments) or by using *Ndërfaqe administrimi* under the *Tools* tab.

These send e-mails directly, so this verifies that your SMTP configuration is correct (see *Formësim i email-eve që dërgohen*). Most of the e-mails from Weblate are however sent in the background and there might be some issues with Celery involved as well, please see *Not processing background tasks* for debugging that.

### 3.4.5 Analyzing application crashes

In case the application crashes, it is useful to collect as much info about the crash as possible. This can be achieved by using third-party services which can collect such info automatically. You can find info on how to set this up in *Collecting error reports*.

### 3.4.6 Silent failures

Lots of tasks are offloaded to Celery for background processing. Failures are not shown in the user interface, but appear in the Celery logs. Configuring *Collecting error reports* helps you to notice such failures easier.

### 3.4.7 Probleme funksionimi

In case Weblate performs badly in some scenario, please collect the relevant logs showing the issue, and anything that might help figuring out where the code might be improved.

In case some requests take too long without any indication, you might want to install `dogslow` along with *Collecting error reports* and get pinpointed and detailed tracebacks in the error collection tool.

In case the slow performance is linked to the database, you can also enable logging of all database queries using following configuration after enabling `DEBUG`:

```
LOGGING["loggers"]["django.db.backends"] = {"handlers": ["console"], "level":
↪ "DEBUG" }
```

## 3.5 Gjërat e brendshme të Weblate-it

---

**Shënim:** This chapter will give you basic overview of Weblate internals.

---

Weblate derives most of its code structure from, and is based on [Django](#).

### 3.5.1 Strukturë drejtorish

Quick overview of directory structure of Weblate main repository:

**dokumentime**

Source code for this documentation, which can be built using [Sphinx](#).

**dev-docker**

Docker code to run development server, see [Running Weblate locally in Docker](#).

**weblate**

Source code of Weblate as a [Django](#) application, see [Gjërat e brendshme të Weblate-it](#).

**weblate/static**

Client files (CSS, Javascript and images), see [Pjesa e dukshme e Weblate-it](#).

### 3.5.2 Module

Weblate consists of several Django applications (some optional, see [Optional Weblate modules](#)):

**llogari**

Llogari, profile dhe njoftime përdoruesi.

**shtesa**

Add-ons to tweak Weblate behavior, see [Shtesa](#).

**api**

API based on [Django REST framework](#).

**auth**

Mirëfilltësim dhe Leje.

**faturim**

The optional [Faturim](#) module.

**kontrolle**

Translation string [Kontrolle cilësie](#) module.

**shkronja**

Font rendering checks module.

**formate**

File format abstraction layer based on translate-toolkit.

**gitexport**

The optional [Git exporter](#) module.

**gjuhë**

Module defining language and plural models.

**ligjore**



The optional *Ligjore* module.

makineri

Integrim shërbimesh përkthimi nga makina.

kujtesë

Built-in translation memory, see *Kujtesë Përkthimesh*.

foto ekrani

Screenshots management and OCR module.

trans

Main module handling translations.

utils

Various helper utilities.

vcs

Version control system abstraction.

wladmin

Përshtatje ndërfaqeje përgjegjësi Django.

## 3.6 Developing add-ons

*Shitesa* are way to customize localization workflow in Weblate.

**class** `weblate.addons.base.BaseAddon` (*storage=None*)

Base class for Weblate add-ons.

**classmethod** `can_install` (*component, user*)

Check whether add-on is compatible with given component.

**configure** (*settings*)

Save configuration.

**daily** (*component*)

Hook triggered daily.

**classmethod** `get_add_form` (*user, component, \*\*kwargs*)

Return configuration form for adding new add-on.

**get\_settings\_form** (*user, \*\*kwargs*)

Return configuration form for this add-on.

**post\_add** (*translation*)

Hook triggered after new translation is added.

**post\_commit** (*component*)

Hook triggered after changes are committed to the repository.

**post\_push** (*component*)

Hook triggered after repository is pushed upstream.

**post\_update** (*component, previous\_head: str, skip\_push: bool*)

Hook triggered after repository is updated from upstream.

### Parametra

- **previous\_head** (*str*) – HEAD of the repository prior to update, can be blank on initial clone.
- **skip\_push** (*bool*) – Whether the add-on operation should skip pushing changes upstream. Usually you can pass this to underlying methods as `commit_and_push` or `commit_pending`.

**pre\_commit** (*translation, author*)

Hook triggered before changes are committed to the repository.

**pre\_push** (*component*)

Hook triggered before repository is pushed upstream.

**pre\_update** (*component*)

Hook triggered before repository is updated from upstream.

**save\_state** ()

Save add-on state information.

**store\_post\_load** (*translation, store*)

Hook triggered after a file is parsed.

It receives an instance of a file format class as a argument.

This is useful to modify file format class parameters, for example adjust how the file will be saved.

**unit\_pre\_create** (*unit*)

Hook triggered before new unit is created.

Here is an example add-on:

```
# Copyright © Michal Čihař <michal@weblate.org>
#
# SPDX-License-Identifier: GPL-3.0-or-later

from django.utils.translation import gettext_lazy as _

from weblate.addons.base import BaseAddon
from weblate.addons.events import EVENT_PRE_COMMIT

class ExampleAddon(BaseAddon):
    # Filter for compatible components, every key is
    # matched against property of component
    compat = {"file_format": {"po", "po-mono"}}
    # List of events add-on should receive
    events = (EVENT_PRE_COMMIT,)
    # Add-on unique identifier
    name = "weblate.example.example"
    # Verbose name shown in the user interface
    verbose = _("Example add-on")
    # Detailed add-on description
    description = _("This add-on does nothing it is just an example.")

    # Callback to implement custom behavior
    def pre_commit(self, translation, author):
        return
```

## 3.7 Pjesa e dukshme e Weblate-it

The frontend is currently built using Bootstrap, jQuery and few third party libraries.

### 3.7.1 Supported browsers

Weblate supports the latest, stable releases of all major browsers and platforms.

Alternative browsers which use the latest version of WebKit, Blink, or Gecko, whether directly or via the platform's web view API, are not explicitly supported. However, Weblate should (in most cases) display and function correctly in these browsers as well.

Older browsers might work, but some features might be limited.

### 3.7.2 Administrim varësish

The yarn package manager is used to update third party libraries. The configuration lives in `scripts/yarn` and there is a wrapper script `scripts/yarn-update` to upgrade the libraries, build them and copy to correct locations in `weblate/static/vendor`, where all third partly frontend code is located. The Weblate specific code should be placed directly in `weblate/static` or feature specific subdirectories (for example `weblate/static/editor`).

Adding new third-party library typically consists of:

```
# Add a yarn package
yarn --cwd scripts/yarn add PACKAGE
# Edit the script to copy package to the static folder
edit scripts/yarn-update
# Run the update script
./scripts/yarn-update
# Add files to git
git add .
```

### 3.7.3 Stil kodimi

Weblate relies on [Prettier](#) for the code formatting for both JavaScript and CSS files.

We also use [ESLint](#) to check the JavaScript code.

### 3.7.4 Përkthim

Should you need any user visible text in the frontend code, it should be localizable. In most cases all you need is to wrap your text inside `gettext` function, but there are more complex features available:

```
document.write(gettext('this is to be translated'));

var object_count = 1 // or 0, or 2, or 3, ...
s = gettext('literal for the singular case',
            'literal for the plural case', object_count);

fmts = gettext('There is %s object. Remaining: %s',
               'There are %s objects. Remaining: %s', 11);
s = interpolate(fmts, [11, 20]);
// s is 'There are 11 objects. Remaining: 20'
```

**Shihni edhe:**

[Translation topic in the Django documentation](#)

### 3.7.5 Ikona

Weblate currently uses material design icons. In case you are looking for new symbol, check [Material Design Icons](#) or [Material Design Resources](#).

Additionally, there is `scripts/optimize-svg` to reduce size of the SVG as most of the icons are embedded inside the HTML to allow styling of the paths.

## 3.8 Njoftim problemesh në Weblate

Weblate [issue tracker](#) is hosted at GitHub.

Feel welcome to report any issues you have, or suggest improvement for Weblate there. There are various templates prepared to comfortably guide you through the issue report.

If what you have found is a security issue in Weblate, please consult the [Probleme sigurie](#) section below.

If you are not sure about your bug report or feature request, you can try [Weblate discussions](#).

### 3.8.1 Probleme sigurie

In order to give the community time to respond and upgrade, you are strongly urged to report all security issues privately. HackerOne is used to handle security issues, and can be reported directly at [HackerOne](#). Once you submit it there, community has limited but enough time to solve the incident.

Alternatively, report to [security@weblate.org](mailto:security@weblate.org), which ends up on HackerOne as well.

If you don't want to use HackerOne, for whatever reason, you can send the report by e-mail to [michal@weblate.org](mailto:michal@weblate.org). You can choose to encrypt it using this PGP key `3CB 1DF1 EF12 CF2A C0EE 5A32 9C27 B313 42B7 511D`. You can also get the PGP key from [Keybase](#).

---

**Shënim:** Weblate depends on third-party components for many things. In case you find a vulnerability affecting one of those components in general, please report it directly to the respective project.

Disa nga këto janë:

- [Django](#)
  - [Django REST framework](#)
  - [Python Social Auth](#)
- 

## 3.9 Weblate testsuite and continuous integration

Testsuites exist for most of the current code, increase coverage by adding testcases for any new functionality, and verify that it works.

### 3.9.1 Continuous integration

Current test results can be found on [GitHub Actions](#) and coverage is reported on [Codecov](#).

There are several jobs to verify different aspects:

- Unit tests
- Documentation build and external links
- Migration testing from all supported releases
- Code linting
- Setup verification (ensures that generated dist files do not miss anything and can be tested)

The configuration for the CI is in `.github/workflows` directory. It heavily uses helper scripts stored in `ci` directory. The scripts can be also executed manually, but they require several environment variables, mostly defining Django settings file to use and database connection. The example definition of that is in `scripts/test-database.sh`:

```
# Copyright © Michal Čihař <michal@weblate.org>
#
# SPDX-License-Identifier: GPL-3.0-or-later

# Simple way to configure test database from environment

# shellcheck shell=sh

# Database backend to use postgresql / mysql / mariadb
export CI_DATABASE="${1:-postgresql}"

# Database server configuration
export CI_DB_USER=weblate
export CI_DB_PASSWORD=weblate
export CI_DB_HOST=127.0.0.1

# Django settings module to use
export DJANGO_SETTINGS_MODULE=weblate.settings_test
```

The simple execution can look like:

```
. scripts/test-database.sh
./ci/run-migrate
./ci/run-test
./ci/run-docs
```

### 3.9.2 Testim vendor

To run a testsuite locally, use:

```
DJANGO_SETTINGS_MODULE=weblate.settings_test ./manage.py test
```

**Ndihmëz:** You will need a database (PostgreSQL) server to be used for tests. By default Django creates separate database to run tests with `test_` prefix, so in case your settings is configured to use `weblate`, the tests will use `test_weblate` database. See [Ujdisje baze të dhënash për Weblate](#) for setup instructions.

The `weblate/settings_test.py` is used in CI environment as well (see [Continuous integration](#)) and can be tuned using environment variables:

```
# Copyright © Michal Čihař <michal@weblate.org>
#
# SPDX-License-Identifier: GPL-3.0-or-later

# Simple way to configure test database from environment

# shellcheck shell=sh

# Database backend to use postgresql / mysql / mariadb
export CI_DATABASE="${1:-postgresql}"

# Database server configuration
export CI_DB_USER=weblate
export CI_DB_PASSWORD=weblate
export CI_DB_HOST=127.0.0.1

# Django settings module to use
export DJANGO_SETTINGS_MODULE=weblate.settings_test
```

Prior to running tests you should collect static files as some tests rely on them being present:

```
DJANGO_SETTINGS_MODULE=weblate.settings_test ./manage.py collectstatic
```

You can also specify individual tests to run:

```
DJANGO_SETTINGS_MODULE=weblate.settings_test ./manage.py test weblate.gitexport
```

**Ndihmëz:** The tests can also be executed inside developer docker container, see [Running Weblate locally in Docker](#).

#### Shihni edhe:

See [Testing in Django](#) for more info on running and writing tests for Django.

## 3.10 Skema të dhënash

Weblate uses [JSON Schema](#) to define layout of external JSON files.

### 3.10.1 Weblate Translation Memory Schema

<a href="https://weblate.org/schemas/weblate-memory.schema.json">https://weblate.org/schemas/weblate-memory.schema.json</a>	
lloj	array
objekte	<i>The Translation Memory Item</i>
lloj	objekt
veti	
• category	<i>The String Category</i>
	1 is global, 2 is shared, 10000000+ are project specific, 200000000+ are user specific
lloj	integer
shembuj	1
minimum	0
parazgjedhje	1
• origjinë	<i>The String Origin</i>
	Emër kartele ose emër përbërësi
lloj	varg

vazhdon në faqen pasuese

Tabela 1 – vazhduar nga faqja e mëparshme

	shembuj	test.tmx project/component
• <b>burim</b>	parazgjedhje	
	<i>The Source String</i>	
	lloj	<i>varg</i>
	shembuj	Tungjatjeta
• <b>source_language</b>	minLength	1
	parazgjedhje	
	<i>The Source Language</i>	
	ISO 639-1 / ISO 639-2 / IETF BCP 47	
• <b>target</b>	lloj	<i>varg</i>
	shembuj	en
	rregullsi	$^{\wedge}[\wedge]^+ \$$
	parazgjedhje	
• <b>target_language</b>	<i>The Target String</i>	
	lloj	<i>varg</i>
	shembuj	Ahoj
	minLength	1
• <b>target_language</b>	parazgjedhje	
	<i>The Target Language</i>	
	ISO 639-1 / ISO 639-2 / IETF BCP 47	
	lloj	<i>varg</i>
• <b>target_language</b>	shembuj	cs
	rregullsi	$^{\wedge}[\wedge]^+ \$$
	parazgjedhje	
additionalProperties	False	
përkufizime		

**Shihni edhe:**

*Kujtesë Përkthimesh*, *dump\_memory*, *import\_memory*

**3.10.2 Eksportim të dhënash përdoruesi në Weblate**

<a href="https://weblate.org/schemas/weblate-userdata.schema.json">https://weblate.org/schemas/weblate-userdata.schema.json</a>		
lloj	<i>objekt</i>	
veti		
• <b>basic</b>	<i>Basic</i>	
	lloj	<i>objekt</i>
	veti	
• <b>emër përdoruesi</b>	<i>Emër përdoruesi</i>	
	lloj	<i>varg</i>
	shembuj	përgjegjës
	parazgjedhje	
• <b>full_name</b>	<i>Emër i plotë</i>	
	lloj	<i>varg</i>
	shembuj	Përgjegjës Weblate
	parazgjedhje	
• <b>email</b>	<i>Email</i>	
	lloj	<i>varg</i>
	shembuj	<a href="mailto:noreply@example.com">noreply@example.com</a>
	parazgjedhje	
	format	email
• <b>date_joined</b>	<i>Date joined</i>	

vazhdon në faqen pasuese

Tabela 2 – vazhduar nga faqja e mëparshme

• profil

lloj

varg

shembuj

2019-11-18T18:53:54.862Z

parazgjedhje

format

date-time

additionalProperties

False

Profil

lloj

objekt

veti

• gjuhë

lloj

varg

shembuj

cs

rregullsi

^[^ ]\*\$

parazgjedhje

• suggested

Numër vargësh të sugjeruar

lloj

integer

shembuj

1

parazgjedhje

0

• translated

Numër vargësh të përkthyer

lloj

integer

shembuj

24

parazgjedhje

0

• uploaded

Numër fotosh ekrani të ngarkuara

lloj

integer

shembuj

1

parazgjedhje

0

•

Fshihi përkthimet e plotësuara te pulti

hide\_complete

lloj

boolean

shembuj

False

parazgjedhje

True

•

Show secondary translations in the Zen mode

secondary\_in

lloj

boolean

shembuj

True

parazgjedhje

True

•

Fshihe burimin nëse ekziston një përkthim dytësor

hide\_source\_s

lloj

boolean

shembuj

False

parazgjedhje

True

• editor\_link

Lidhje përpunuesi

lloj

varg

shembuj

rregullsi

^.\*\$

parazgjedhje

•

Mënyrë përpunuesi përkthimesh

translate\_mod

lloj

integer

shembuj

0

parazgjedhje

0

• zen\_mode

Mënyra përpunues Zen

lloj

integer

shembuj

0

parazgjedhje

0

•

Shenja speciale

special\_chars

lloj

varg

shembuj

rregullsi

^.\*\$

parazgjedhje

•

Pamje parazgjedhje e pultit

dashboard\_view

vazhdon në faqen pasuese



Tabela 2 – vazhduar nga faqja e mëparshme

•	• dashboard_co	lloj	<i>integer</i>
		shembuj	1
		parazgjedhje	0
	• gjuhë	<i>Listë përbërësish parazgjedhje</i>	
		parazgjedhje	null
		anyOf	lloj <i>null</i>
	• secondary_lang	lloj	<i>integer</i>
		<i>Gjuhë të përkthyer</i>	
		lloj	<i>array</i>
		parazgjedhje	
		objekte	<i>Kod gjuhe</i>
		lloj	<i>varg</i>
		shembuj	cs
	• watched	rregullsi	<i>^.*\$</i>
		parazgjedhje	
		<i>Gjuhë dytësore</i>	
		lloj	<i>array</i>
		parazgjedhje	
		objekte	<i>Kod gjuhe</i>
		lloj	<i>varg</i>
	• auditlog	shembuj	sk
		rregullsi	<i>^.*\$</i>
		parazgjedhje	
		<i>Projekte të mbikëqyrur</i>	
		lloj	<i>array</i>
		parazgjedhje	
		objekte	<i>Identifikues projekti</i>
•	• address	lloj	<i>varg</i>
		shembuj	127.0.0.1
		rregullsi	<i>^.*\$</i>
	• user_agent	parazgjedhje	
		<i>Agjent përdoruesi</i>	
		lloj	<i>varg</i>
	• vulë kohore	shembuj	PC / Linux / Firefox 70.0
		rregullsi	<i>^.*\$</i>
		parazgjedhje	
	• veprimtari	<i>Vulë kohore</i>	
		lloj	<i>varg</i>
		shembuj	2019-11-18T18:58:30.845Z
	• additionalProperties	parazgjedhje	
		format	<i>date-time</i>
		<i>Veprimtari</i>	
	• Audit log	lloj	<i>array</i>
		parazgjedhje	
		objekte	<i>Items</i>
	• veti	lloj	<i>objekt</i>
		parazgjedhje	
		shembuj	
	• rregullsi	lloj	<i>varg</i>
		shembuj	127.0.0.1
		rregullsi	<i>^.*\$</i>
	• parazgjedhje	lloj	<i>varg</i>
		shembuj	PC / Linux / Firefox 70.0
		rregullsi	<i>^.*\$</i>
	• format	lloj	<i>varg</i>
		shembuj	2019-11-18T18:58:30.845Z
		rregullsi	<i>^.*\$</i>
	• parazgjedhje	lloj	<i>varg</i>
		shembuj	PC / Linux / Firefox 70.0
		rregullsi	<i>^.*\$</i>

vazhdon në faqen pasuese

Tabela 2 – vazhduar nga faqja e mëparshme

	lloj	<i>varg</i>
	shembuj	login
	rregullsi	^.*\$
	parazgjedhje	
	additionalProperties	False
përkufizime		

**Shihni edhe:***Profil përdoruesi, dumpuserdata*

## 3.11 Releasing Weblate

### 3.11.1 Releasing schedule

Weblate has two month release cycle for releases (x.y). These are usually followed by a bunch of bugfix releases to fix issues which slip into them (x.y.z).

The change in the major version indicates that the upgrade process can not skip this version - you always have to upgrade to x.0 before upgrading to higher x.y releases.

**Shihni edhe:***Upgrading Weblate*

### 3.11.2 Release planning

The features for upcoming releases are collected using GitHub milestones, you can see our roadmap at <<https://github.com/WeblateOrg/weblate/milestones>>.

### 3.11.3 Release process

Things to check prior to release:

1. Check newly translated languages by `./scripts/list-translated-languages`.
2. Set final version by `./scripts/prepare-release`.
3. Make sure screenshots are up to date `make -j 12 -C docs update-screenshots`.
4. Merge any possibly pending translations `wlc push; git remote update; git merge origin/weblate`

Perform the release:

5. Create a release `./scripts/create-release --tag` (see below for requirements).

Post release manual steps:

6. Update Docker image.
7. Close GitHub milestone.
8. Once the Docker image is tested, add a tag and push it.
9. Update Helm chart to new version.
10. Include new version in `.github/workflows/migrations.yml` to cover it in migration testing.
11. Increase version in the website download links.

12. Increase version in the repository by `./scripts/set-version`.
13. Check that `readthedocs.org` did build all translations of the documentation using `./scripts/rtd-projects`.

To create tags using the `./scripts/create-release` script you will need following:

- GnuPG with private key used to sign the release
- Push access to Weblate git repositories (it pushes tags)
- Configured **hub** tool and access to create releases on the Weblate repo
- SSH access to Weblate download server (the Website downloads are copied there)

## 3.12 Security and privacy

---

**Ndihmëz:** Te Weblate, siguria mban një mjedis që vlerëson privatësinë e përdoruesve tanë.

---

Development of Weblate adheres to the [Best Practices of the Linux Foundation's Core Infrastructure Initiative](#).

**Shihni edhe:**

*Probleme sigurie*

### 3.12.1 Security updates

Only the latest release is guaranteed to receive security updates.

### 3.12.2 Tracking dependencies for vulnerabilities

Security issues in our dependencies are monitored using [Dependabot](#). This covers the Python and JavaScript libraries, and the latest stable release has its dependencies updated to avoid vulnerabilities.

---

**Ndihmëz:** There might be vulnerabilities in third-party libraries which do not affect Weblate, so those are not addressed by releasing bugfix versions of Weblate.

---

### 3.12.3 Docker container security

The Docker containers are regularly scanned using [Anchore](#) and [Trivy](#) security scanners.

This allows us to detect vulnerabilities early and release improvements quickly.

You can get the results of these scans at GitHub — they are stored as artifacts on our CI in the SARIF format (Static Analysis Results Interchange Format).

**Shihni edhe:**

*Continuous integration*

## 3.13 Contributing to Weblate modules

Besides the main repository, Weblate consists of several Python modules. All these follow same structure and this documentation covers them all.

For example, this covers:

- `wlc`, Python client library, see *Klient Weblate*
- `translation-finder`, used to discover translatable files in the repository
- `language-data`, language definitions for Weblate, see *Language definitions*

### 3.13.1 Coding guidelines

Any code for Weblate should be written with [Security by Design Principles](#) in mind.

Any code should come with documentation explaining the behavior. Don't forget documenting methods, complex code blocks, or user visible features.

Any new code should utilize [PEP 484](#) type hints. We're not checking this in our CI yet as existing code does not yet include them.

### 3.13.2 Running tests

The tests are executed using `py.test`. First you need to install test requirements:

```
pip install -r requirements-test.txt
```

You can then execute the testsuite in the repository checkout:

```
py.test
```

#### Shihni edhe:

The CI integration is very similar to *Weblate testsuite and continuous integration*.

### 3.13.3 Coding standard and linting the code

The code should follow PEP-8 coding guidelines and should be formatted using **black** code formatter.

To check the code quality, you can use **flake8**, the recommended plugins are listed in `.pre-commit-config.yaml` and its configuration is placed in `setup.cfg`.

The easiest approach to enforce all this is to install [pre-commit](#). The repository contains configuration for it to verify the committed files are sane. After installing it (it is already included in the `requirements-lint.txt`) turn it on by running `pre-commit install` in Weblate checkout. This way all your changes will be automatically checked.

You can also trigger check manually, to check all files run:

```
pre-commit run --all
```

#### Shihni edhe:

*Kod burim i Weblate-it*

## 3.14 Rreth Weblate-it

### 3.14.1 Objektiva projekti

Web-based continuous localization tool with tight *Integrim kontrolli versioni* supporting a wide range of *file formats*, making it easy for translators to contribute.

### 3.14.2 Emër projekti

«Weblate» is a portmanteau of the words «web» and «translate».

### 3.14.3 Sajt projekti

The landing page is <https://weblate.org> and there is a cloud-hosted service at <https://hosted.weblate.org>. The documentation can be read at <https://docs.weblate.org>.

### 3.14.4 Stema projekti

The project logos and other graphics are available in <https://github.com/WeblateOrg/graphics>.

### 3.14.5 Drejtues

This project is maintained by Michal Čihař, who can be reached at [michal@weblate.org](mailto:michal@weblate.org).

### 3.14.6 Autore

Weblate was started by Michal Čihař. Since its inception in 2012, thousands of people have contributed.

## 3.15 Licencë

More detailed licensing information is available in the Weblate source code and follows [REUSE 3.0 specification](#).

Copyright © Michal Čihař [michal@weblate.org](mailto:michal@weblate.org)

Ky program është software i lirë; mund ta rishpërndani dhe/ose ndryshoni sipas kushteve të licencës GNU General Public License, siç botohet nga Free Software Foundation; ose versioni 3 i Licencës, ose (në dëshirën tuaj) çfarëdo versioni të mëvonshëm.

Ky program shpërndahet me shpresën se do të jetë i dobishëm, por PA ASNJË GARANCI; madje pa as edhe garancinë e nënkuptuar të TREGTUESHMËRISË ose PËRSHTATSHMËRISË PËR NJË QËLLIM TË VEÇANTË. Për më tepër hollësi, shihni licencën GNU General Public License.

You should have received a copy of the GNU General Public License along with this program. If not, see <https://www.gnu.org/licenses/>.

### 4.1 Weblate 4.16.4

Released on March 16th 2023.

- Dependencies updates.
- Improved background tasks scheduling.

[All changes in detail.](#)

### 4.2 Weblate 4.16.3

Released on March 15th 2023.

- Improved session handling with project backups.
- Dependencies updates.
- Localization updates.
- Documentation improvements.

[All changes in detail.](#)

### 4.3 Weblate 4.16.2

Released on March 8th 2023.

- Fixed searching in the translation memory.
- Fixed automatic translation with more services.
- Improved rendering of overlapping glossary term matches.
- Fixed plurals parsing for non-English source language in some formats.
- Added support for go-i18n v2 JSON files.

[All changes in detail.](#)

## 4.4 Weblate 4.16.1

Released on March 1st 2023.

- Fixed testsuite error.

[All changes in detail.](#)

## 4.5 Weblate 4.16

Released on March 1st 2023.

- Format string checks now also detects duplicated formats.
- Improved search performance for some specially formatted strings.
- Celery beat is now storing the tasks schedule in the database.
- Added support for IBM Watson Language Translator.
- Dropped support for VCS integration settings deprecated in 4.14.
- Added support for Bitbucket Server pull requests.
- Improved conflicts handling in gettext PO files.
- Added support for defining strings state when adding via API.
- Added support for configuring CORS allowed origins.
- Added plurals support to automatic suggestions.

[All changes in detail.](#)

## 4.6 Weblate 4.15.2

Released on January 25th 2023.

- Enabled gotext JSON and i18next v4 formats in the default configuration.
- Fixed crash on uploading corrupted files.
- Show stale directories in Git repository status.

[All changes in detail.](#)

## 4.7 Weblate 4.15.1

Released on January 19th 2023.

- Fixed suggestions from automatic translation.
- Fixed add-on page crash in some corner cases.
- Fixed untranslating template for new translations in some cases.
- Documented licensing using [REUSE 3.0](#).
- Fixed users pagination on team management.
- Improved performance of project creation and saving.
- Added support for gotext JSON files.
- Added support for i18next v4 files.

- Pagination in the API is now customizable.

[All changes in detail.](#)

## 4.8 Weblate 4.15

Released on December 16th 2022.

- Added support for browsing changes for a individual string.
- Fixed plurals handling in automatic translation from other components.
- Added keyboard shortcut Alt+Enter to submit string as a suggestion.
- Added support for placeables in the Fluent format.
- Improved performance of translation memory.
- Autogenerate repoweb browsing links for well known code hosting services.
- Improved performance of several views.
- Improved listing of strings with plurals.
- Added support for adding custom markup to HTML head.
- Fixed generation of MO files in the add-on to include only translated files.
- Fixed rendering of regular expression flags.
- Improved placeholders check behavior with plurals.
- Added support for translation files naming suitable for Google Play.
- Added support for labels in API.
- Added support for choosing different e-mail for commits than for notifications.
- The Docker image no longer enables debug mode by default.
- Order glossary terms based on the glossary component priority.
- Added team administrators who can add or remove members of the team.
- Added a popup confirmation before deleting users.
- Added add-on to customize XML output.

[All changes in detail.](#)

## 4.9 Weblate 4.14.2

Released on November 5th 2022.

- Added support for removing entries from translation memory.
- Improved analysis on the duplicate language alert.
- Improved accuracy of the consecutive duplicated words check.
- Improved scaling of sending many notifications.
- Improved string state handling for subtitle translation.
- Deprecated insecure configuration of VCS service API keys via `_TOKEN/_USERNAME` configuration instead of `_CREDENTIALS` list.
- Fixed processing of some uploaded CSV files.
- Improved whitespace changes handling in diff display.



- Added automatic suggestions management link to management pages.
- Track comment removal/resolving in history.
- Fixed restoring project backups with linked components.
- Fixed captcha entering on unsuccessful registration.
- Improved languages support in DeepL.
- Improved webhooks compatibility with authenticated repositories.
- Added support for Python 3.11.

[All changes in detail.](#)

## 4.10 Weblate 4.14.1

Released on September 15th 2022.

- Fixed generating project backups in some situations.
- Improved error reporting on file upload.
- Fetch all user verified e-mails from GitHub during authentication.
- Avoid matching glossary terms on context or keys.
- Added notifications for string removals.
- Improved management of untranslatable terms in glossary.
- List number of team members on team management page.
- Add group management interface.
- Always show review stats when reviews are enabled.
- Added searching support in units API.
- Fixed progress bar display for read-only strings in the review workflow.
- Improved Burmese punctuation check.
- Fixed garbage collecting of metrics data.

[All changes in detail.](#)

## 4.11 Weblate 4.14

Released on August 22nd 2022.

- Track add-on changes in a history.
- Fixed parsing translation from Windows RC, HTML and text files.
- Extended language code style configuration options.
- Added support for plurals updated in the recent CLDR releases.
- Reduced memory usage while updating components with a lot of translations.
- Added support for translation domain in SAP Translation Hub.
- Allow absolute links in source string locations.
- Improved operation behind some reverse proxies.
- Extended API to cover translation memory.

- Improved document translation workflow.
- Improved reliability of HTML and text files translation.
- Added support for project level backups.
- Improved performance and memory usage of translation memory lookups.

[All changes in detail.](#)

## 4.12 Weblate 4.13.1

Released on July 1st 2022.

- Fixed tracking suggestions in history.
- Fixed parsing reverse proxy info from Cloudflare.
- Make parse error lock a component from translating.
- Fixed configuring intermediate file in the discovery add-on.
- Fixed DeepL translations behavior with placeholders.
- Fixed untranslating strings via API.
- Added support for removing user from a group via API.
- Fixed audit log for user invitation e-mails.
- Fixed flag names for Java formatting strings.

[All changes in detail.](#)

## 4.13 Weblate 4.13

Released on June 15th 2022.

- Changed behavior of updating language names.
- Added pagination to projects listing.
- API for creating new units now returns information about newly created unit.
- Component discovery now supports configuring an intermediate language.
- Added fixed encoding variants to CSV formats.
- Changed handling of context and location for some formats to better fit underlying implementation.
- Added support for ResourceDictionary format.
- Improved progress bar colors for color blind.
- Fixed variants cleanup on string removal.
- Compatibility with Django 4.1.
- Added support for storing escaped XML elements in XLIFF.
- Improved formatting of placeholder check errors.
- Redirect `/well-known/change-password` to `/accounts/password/`.
- Machine translation services are now configurable per project.
- Added separate permission for resolving comments and grant it to the *Review strings* role.
- Added support for storing alternative translations in the CSV file.

- The placeholders check can now be case-insensitive as well.

[All changes in detail.](#)

## 4.14 Weblate 4.12.2

Released on May 11th 2022.

- Fixed rebuilding project translation memory for some components.
- Fixed sorting components by untranslated strings.
- Fixed possible loss of translations while adding new language.
- Ensure Weblate SSH key is generated during migrations.

[All changes in detail.](#)

## 4.15 Weblate 4.12.1

Released on April 29th 2022.

- Fixed pull request message title.
- Improved syntax error handling in Fluent format.
- Fixed avatar display in notification e-mails.
- Add support for web monetization.
- Fixed removal of stale source strings when removing translations.

[All changes in detail.](#)

## 4.16 Weblate 4.12

Released on April 20th 2022.

- Added support for Amharic in *Mospërputhje pike*.
- Added support for Burmese in *Mospërputhje pikëpyetjesh*.
- Extended options of the *Prodhim pseudovendoreje* add-on.
- Added `ignore-all-checks` flag to ignore all quality checks on a string.
- Avoid *Prodhim pseudovendoreje* add-on to trigger failing checks.
- Added support for *Gitea pull requests*.
- Added Linux style language code to *Stil kodi gjuhe*.
- Added support for rebuilding project translation memory.
- Improved API for creating components from a file.
- Add copy and clone buttons to other translations.
- Make merge request message configurable at component level.
- Improved maximal length restriction behavior with XML tags.
- Fixed loading Fluent files with additional comments.

[All changes in detail.](#)

## 4.17 Weblate 4.11.2

Released on March 4th 2022.

- Fixed corrupted MO files in the binary release.

[All changes in detail.](#)

## 4.18 Weblate 4.11.1

Released on March 4th 2022.

- Fixed missing sanitizing of arguments to Git and Mercurial - CVE-2022-23915, see [GHSA-3872-f48p-pxqj](#) for more details.
- Fixed loading fuzzy strings from CSV files.
- Added support for creating teams using the API.
- Fixed user mention suggestions display.
- The project tokens access can now be customized.

[All changes in detail.](#)

## 4.19 Weblate 4.11

Released on February 25th 2022.

- Fixes stored XSS - CVE-2022-24710, see [GHSA-6jp6-9rf9-gc66](#) for more details.
- Fixed add-on installation using API.
- Renamed *Strings needing action* to *Unfinished strings*.
- Fixed false positives from *Sintaksë ICU MessageFormat*.
- Indicate lock and contributor agreement on other occurrences listing.
- Fixed updating PO files with obsolete strings or missing plurals.
- Improved squash add-on compatibility with Gerrit.
- Automatically initialize user languages based on the [Accept-Language](#) header.
- Improved error handling on string removal.
- Weblate now requires Python 3.7 or newer.
- Fixed some write operations with project token authentication.
- Fixed string state tracking when the strings changes in the repository.
- Track string changes from the repository.
- Sticky header on translations listing to improve navigation.
- Fixed untranslating strings in *Veti Java*.
- Fixed Git operation with non-ascii branch names.
- New add-on *Plotëso paraprakisht përkthimin me burimin*.
- Added *Merge without fast-forward Stil përzierjeje*.
- Fixed *Përkthim i automatizuar* add-on trigger on newly added strings.
- Improved punctuation checks for Burmese.

- Added support for defining custom teams at project level to grant users access, see *Managing per-project access control*.
- Added documentation links to alerts.
- Docker container automatically enables TLS/SSL for outgoing e-mail when needed.
- Added support for searching for resolved comments.
- Added support for borgbackup 1.2.
- Fixed applying of *Automatically translated* label.

[All changes in detail.](#)

## 4.20 Weblate 4.10.1

Released on December 22nd 2021.

- Documented changes introduced by upgrading to Django 4.0.
- Fixed displaying of *Automatically translated* label.
- Fixed API display of branch in components with a shared repository.
- Improved analysis on the failed push alert.
- Fixed manually editing page when browsing changes.
- Improved accuracy of *Është përdorur shkronjë Kashida*.
- The Weblate Docker container now uses Python 3.10.

[All changes in detail.](#)

## 4.21 Weblate 4.10

Released on December 16th 2021.

- Added support for formality and placeholders with DeepL.
- Bulk edit and search and replace are now available on project and language level.
- Added filtering to search and replace.
- Fixed: «Perform automatic translation» privilege is no longer part of the *Languages* group.
- «Perform automatic translation» is in the *Administration* and the new *Automatic translation* group.
- Fixed generating XLSX files with special chars.
- Added ability to the GitHub authentication backend to check if the user belongs to a specific GitHub organization or team.
- Improved feedback on invalid parameters passed to API.
- Added support for project scoped access tokens for API.
- Fixed string removal in some cases.
- Fixed translating newly added strings.
- Label automatically translated strings to ease their filtering.

[All changes in detail.](#)

## 4.22 Weblate 4.9.1

Released on November 19th 2021.

- Fixed upload of monolingual files after changing template.
- Improved handling of whitespace in flags.
- Add support for filtering in download API.
- Fixed statistics display when adding new translations.
- Mitigate issues with GitHub SSH key change.

[All changes in detail.](#)

## 4.23 Weblate 4.9

Released on November 10th 2021.

- Provide more details for events in history.
- Improved rendering of history.
- Improved performance of the translation pages.
- Added support for restricting translation file downloads.
- The `safe-html` can now understand Markdown when used with `md-text`.
- The `max-length` tag now ignores XML markup when used with `xml-text`.
- Fixed dimensions of rendered texts in *Madhësi maksimum e përkthimit*.
- Lowered app store title length to 30 to assist with upcoming Google policy changes.
- Added support for customizing SSH invocation via `SSH_EXTRA_ARGS`.
- Added checks for ICU MessageFormat.
- Improved error condition handling in machine translation backends.
- Highlight unusual whitespace characters in the strings.
- Added option to stay on translated string while editing.
- Added support for customizing Borg invocation via `BORG_EXTRA_ARGS`.
- Fixed generating of MO files for monolingual translations.
- Added API endpoint to download all component translations as a ZIP file.
- Added support for Python 3.10.
- Added support for resending e-mail invitation from the management interface.

[All changes in detail.](#)

## 4.24 Weblate 4.8.1

Released on September 10th 2021.

- Fixed user removal in Django admin interface.
- Document add-on parameters in greater detail.
- Fixed JavaScript error in glossary.
- Add limit to number of matches in consistency check.
- Improve handling of placeholders in machine translations.
- Fixed creating add-ons using API.
- Added `PRIVACY_URL` setting to add privacy policy link to the footer.
- Hide member e-mail addresses from project admins.
- Improved gettext PO merging in case of conflicts.
- Improved glossary highlighting.
- Improved `safe-html` flag behavior with XML checks.
- Fixed commit messages for linked components.

[All changes in detail.](#)

## 4.25 Weblate 4.8

Released on August 21th 2021.

- Added support for Apple stringsdict format.
- The exact search operator is now case-sensitive with PostgreSQL.
- Fixed saving glossary explanations in some cases.
- Documentation improvements.
- Përmirësime funksionimi.
- Improved squash add-on compatibility with Gerrit.
- Fixed adding strings to monolingual glossary components.
- Improved performance in handling variants.
- Fixed squash add-on sometimes skipping parsing upstream changes.
- Preserve file extension for downloads.
- Added support for the Fluent format.
- Added support for using tabs to indent JSON formats.

[All changes in detail.](#)

## 4.26 Weblate 4.7.2

Released on July 15th 2021.

- Support more language aliases to be configured on a project.
- Fixed search string validation in API.
- Fixed Git exporter URLs after a domain change.
- Fixed cleanup add-on for Windows RC files.
- Fixed possible crash in XLIFF updating.

[All changes in detail.](#)

## 4.27 Weblate 4.7.1

Released on June 30th 2021.

- Improved popup for adding terms to glossary.
- Added support for LibreTranslate machine translation service.
- Added rate limiting on creating new projects.
- Improved performance of file updates.

[All changes in detail.](#)

## 4.28 Weblate 4.7

Released on June 17th 2021.

- Improved configuration health check.
- Added support for `object-pascal-format` used in gettext PO, see *Format Objektesh Pascal*.
- Renamed *Nearby keys* to *Similar keys* to better describe the purpose.
- Added support for *mi18n lang files*.
- Improved SAML authentication integration.
- Fixed *Gerrit* integration to better handle corner cases.
- Weblate now requires Django 3.2.
- Fixed inviting users when e-mail authentication is disabled.
- Improved language definitions.
- Added support for blocking users from contributing to a project.
- Fixed automatic creation of glossary languages.
- Extended documentation about add-ons.
- Performance improvements for components with linked repositories.
- Added support for free DeepL API.
- The user management no longer needs Django admin interface.

[All changes in detail.](#)



## 4.29 Weblate 4.6.2

Released on May 8th 2021.

- Fixed crash after moving shared component between projects.
- Fixed adding new strings to empty properties files.
- Fixed copy icon alignment in RTL languages.
- Extended string statistics on the Info tab.
- Fixed handling of translation files ignored in Git.
- Improved metrics performance.
- Fixed possible bug in saving glossaries.
- Fixed consistency check behavior on languages with different plural rules.

[All changes in detail.](#)

## 4.30 Weblate 4.6.1

Released on May 2nd 2021.

- Remove obsolete spam protection code.
- Improve source plural check accuracy.
- Update list of user interface languages in Docker.
- Improved error messages when creating pull requests.
- Fixed creating pull requests on Pagure.
- Fixed triggering automatically installed add-ons.
- Fixed possible caching issues on upgrade.
- Fixed adding new units to monolingual translations using upload.

[All changes in detail.](#)

## 4.31 Weblate 4.6

Released on April 19th 2021.

- The `auto_translate` management command has now a parameter for specifying translation mode.
- Added support for *Kartela tekst*.
- Added trends and metrics for all objects.
- Added support for directly copying text from secondary languages.
- Added date filtering when browsing changes.
- Improved activity charts.
- Sender for contact form e-mails can now be configured.
- Improved parameters validation in component creation API.
- The rate limiting no longer applies to superusers.
- Improved automatic translation add-on performance and reliability.

- The rate limiting now can be customized in the Docker container.
- API for creating components now automatically uses *URL të brendshme Weblate*.
- Simplified state indication while listing strings.
- Password hashing now uses Argon2 by default.
- Simplified progress bars indicating translation status.
- Renamed *Shtoni gjuhë që mungojnë* to clarify the purpose.
- Fixed saving string state to XLIFF.
- Added language-wide search.
- Initial support for *Scaling horizontally* the Docker deployment.

[All changes in detail.](#)

### 4.32 Weblate 4.5.3

Released on April 1st 2021.

- Fixed metrics collection.
- Fixed possible crash when adding strings.
- Improved search query examples.
- Fixed possible loss of newly added strings on replace upload.

### 4.33 Weblate 4.5.2

Released on March 26th 2021.

- Configurable schedule for automatic translation.
- Added Lua format check.
- Ignore format strings in the *Fjalë të njëpasnjëshme të përsëdytura* check.
- Allow uploading screenshot from a translate page.
- Added forced file synchronization to the repository maintenance.
- Fixed automatic suggestions for languages with a longer code.
- Improved performance when adding new strings.
- Several bug fixes in quality checks.
- Several performance improvements.
- Added integration with *Zbuloni Weblate-in*.
- Fixed checks behavior with read-only strings.

[All changes in detail.](#)

## 4.34 Weblate 4.5.1

Released on March 5th 2021.

- Fixed editing of glossary flags in some corner cases.
- Extend metrics usage to improve performance of several pages.
- Store correct source language in TMX files.
- Better handling for uploads of monolingual PO using API.
- Improved alerts behavior on glossary components.
- Improved Markdown link checks.
- Indicate glossary and source language in breadcrumbs.
- Paginated component listing of huge projects.
- Improved performance of translation, component or project removal.
- Improved bulk edit performance.
- Fixed preserving «Needs editing» and «Approved» states for ODF files.
- Improved interface for customizing translation-file downloads

[All changes in detail.](#)

## 4.35 Weblate 4.5

Released on February 19th 2021.

- Added support for `lua-format` used in gettext PO.
- Added support for sharing a component between projects.
- Fixed multiple unnamed variables check behavior with multiple format flags.
- Dropped mailing list field on the project in favor of generic instructions for translators.
- Added pseudolocale generation add-on.
- Added support for TermBase eXchange files.
- Added support for manually defining string variants using a flag.
- Improved performance of consistency checks.
- Improved performance of translation memory for long strings.
- Added support for searching in explanations.
- Strings can now be added and removed in bilingual formats as well.
- Extend list of supported languages in Amazon Translate machine translation.
- Automatically enable Java MessageFormat checks for Java Properties.
- Added a new upload method to add new strings to a translation.
- Added a simple interface to browse translation.
- Glossaries are now stored as regular components.
- Dropped specific API for glossaries as component API is used now.
- Added simplified interface to toggle some of the flags.
- Added support for non-translatable or forbidden terms in the glossary.

- Added support for defining terminology in a glossary.
- Moved text direction toggle to get more space for the visual keyboard.
- Added option to automatically watch projects user-contributed to.
- Added check whether translation matches the glossary.
- Added support for customizing navigation text color.

[All changes in detail.](#)

### 4.36 Weblate 4.4.2

Released on January 14th 2021.

- Fixed corruption of one distributed MO file.

### 4.37 Weblate 4.4.1

Released on January 13th 2021.

- Fixed reverting plural changes.
- Fixed displaying help for project settings.
- Improved administration of users.
- Improved handling of context in monolingual PO files.
- Fixed cleanup add-on behavior with HTML, ODF, IDML and Windows RC formats.
- Fixed parsing of location from CSV files.
- Use content compression for file downloads.
- Improved user experience on importing from ZIP file.
- Improved detection of file format for uploads.
- Avoid duplicate pull requests on Pagine.
- Improved performance when displaying ghost translations.
- Reimplemented translation editor to use native browser textarea.
- Fixed cleanup add-on breaking adding new strings.
- Added API for add-ons.

[All changes in detail.](#)

### 4.38 Weblate 4.4

Released on December 15th 2020.

- Improved validation when creating a component.
- Weblate now requires Django 3.1.
- Added support for appearance customization in the management interface.
- Fixed read-only state handling in bulk edit.
- Improved CodeMirror integration.

- Added add-on to remove blank strings from translation files.
- The CodeMirror editor is now used for translations.
- Syntax highlighting in translation editor for XML, HTML, Markdown and reStructuredText.
- Highlight placeables in translation editor.
- Improved support for non-standard language codes.
- Added alert when using ambiguous language codes.
- The user is now presented with a filtered list of languages when adding a new translation.
- Extended search capabilities for changes in history.
- Improved billing detail pages and Libre hosting workflow.
- Extended translation statistics API.
- Improved «other translations» tab while translating.
- Added tasks API.
- Improved performance of file upload.
- Improved display of user defined special characters.
- Improved performance of auto-translation.
- Several minor improvements in the user interface.
- Improved naming of ZIP downloads.
- Added option for getting notifications on unwatched projects.

[All changes in detail.](#)

## 4.39 Weblate 4.3.2

Released on November 4th 2020.

- Fixed crash on certain component file masks.
- Improved accuracy of the consecutive duplicated words check.
- Added support for Pagure pull requests.
- Improved error messages for failed registrations.
- Reverted rendering developer comments as Markdown.
- Simplified setup of Git repositories with different default branch than «master».
- Newly created internal repositories now use main as the default branch.
- Reduced false positives rate of unchanged translation while translating reStructuredText.
- Fixed CodeMirror display issues in some situations.
- Renamed Template group to «Sources» to clarify its meaning.
- Fixed GitLab pull requests on repositories with longer paths.

[All changes in detail.](#)

## 4.40 Weblate 4.3.1

Hedhur në qarkullim m 21 tetor, 2020.

- Improved auto-translation performance.
- Fixed session expiry for authenticated users.
- Shtim mbulimi për fshehje të dhënash versioni.
- Improve hooks compatibility with Bitbucket Server.
- Improved performance of translation memory updates.
- Reduced memory usage.
- Improved performance of Matrix view.
- Added confirmation before removing a user from a project.

[All changes in detail.](#)

## 4.41 Weblate 4.3

Released on October 15th 2020.

- Include user stats in the API.
- Fixed component ordering on paginated pages.
- Define source language for a glossary.
- Rewritten support for GitHub and GitLab pull requests.
- Fixed stats counts after removing suggestion.
- Extended public user profile.
- Fixed configuration of enforced checks.
- Improve documentation about built-in backups.
- Moved source language attribute from project to a component.
- Add Vue I18n formatting check.
- Generic placeholders check now supports regular expressions.
- Improved look of Matrix mode.
- Machinery is now called automatic suggestions.
- Added support for interacting with multiple GitLab or GitHub instances.
- Extended API to cover project updates, unit updates and removals and glossaries.
- Unit API now properly handles plural strings.
- Component creation can now handle ZIP file or document upload.
- Consolidated API response status codes.
- Support Markdown in contributor agreement.
- Improved source strings tracking.
- Improved JSON, YAML and CSV formats compatibility.
- Added support for removing strings.
- Improved performance of file downloads.

- Improved repository management view.
- Automatically enable java-format for Android.
- Added support for localized screenshots.
- Added support for Python 3.9.
- Fixed translating HTML files under certain conditions.

[All changes in detail.](#)

## 4.42 Weblate 4.2.2

Released on September 2nd 2020.

- Fixed matching of source strings for JSON formats.
- Fixed login redirect for some authentication configurations.
- Fixed LDAP authentication with group sync.
- Fixed crash in reporting automatic translation progress.
- Fixed Git commit squashing with trailers enabled.
- Fixed creating local VCS components using API.

## 4.43 Weblate 4.2.1

Released on August 21st 2020.

- Fixed saving plurals for some locales in Android resources.
- Fixed crash in the cleanup add-on for some XLIFF files.
- Allow setting up localization CDN in Docker image.

## 4.44 Weblate 4.2

Released on August 18th 2020.

- Improved user pages and added listing of users.
- Dropped support for migrating from 3.x releases, migrate through 4.1 or 4.0.
- Added exports into several monolingual formats.
- Improved activity charts.
- Number of displayed nearby strings can be configured.
- Added support for locking components experiencing repository errors.
- Simplified main navigation (replaced buttons with icons).
- Improved language code handling in Google Translate integration.
- The Git squash add-on can generate `Co-authored-by:` trailers.
- Improved query search parser.
- Improved user feedback from format strings checks.
- Improved performance of bulk state changes.

- Added compatibility redirects after project or component renaming.
- Added notifications for strings approval, component locking and license change.
- Added support for ModernMT.
- Allow to avoid overwriting approved translations on file upload.
- Dropped support for some compatibility URL redirects.
- Added check for ECMAScript template literals.
- Added option to watch a component.
- Removed leading dot from JSON unit keys.
- Removed separate Celery queue for translation memory.
- Allow translating all components a language at once.
- Allow to configure Content-Security-Policy HTTP headers.
- Added support for aliasing languages at project level.
- New add-on to help with HTML or JavaScript localization, see *CDN përthimesh JavaScript*.
- The Weblate domain is now configured in the settings, see *SITE\_DOMAIN*.
- Add support for searching by component and project.

## 4.45 Weblate 4.1.1

Released on June 19th 2020.

- Fixed changing autofix or add-ons configuration in Docker.
- Fixed possible crash in «About» page.
- Improved installation of byte-compiled locale files.
- Fixed adding words to glossary.
- Fixed keyboard shortcuts for machinery.
- Removed debugging output causing discarding log events in some setups.
- Fixed lock indication on project listing.
- Fixed listing GPG keys in some setups.
- Added option for which DeepL API version to use.
- Added support for acting as SAML Service Provider, see *Mirëfilltësim SAML*.

## 4.46 Weblate 4.1

Released on June 15th 2020.

- Added support for creating new translations with included country code.
- Added support for searching source strings with screenshot.
- Extended info available in the stats insights.
- Improved search editing on «Translate» pages.
- Improve handling of concurrent repository updates.
- Include source language in project creation form.



- Include changes count in credits.
- Fixed UI language selection in some cases.
- Allow to whitelist registration methods with registrations closed.
- Improved lookup of related terms in glossary.
- Improved translation memory matches.
- Group same machinery results.
- Add direct link to edit screenshot from translate page.
- Improved removal confirmation dialog.
- Include templates in ZIP download.
- Add support for Markdown and notification configuration in announcements.
- Extended details in check listings.
- Added support for new file formats: *Vargje PHP Lavarel*, *Kartela HTML*, *Format OpenDocument*, *Format IDML*, *Kartela Windows RC*, *Përkthime INI*, *Inno Setup INI translations*, *Veti GWT*, *go-i18n JSON files*, *Kartelë ARB*.
- Consistently use dismissed as state of dismissed checks.
- Add support for configuring default add-ons to enable.
- Fixed editor keyboard shortcut to dismiss checks.
- Improved machine translation of strings with placeholders.
- Show ghost translation for user languages to ease starting them.
- Improved language code parsing.
- Show translations in user language first in the list.
- Renamed shapings to more generic name variants.
- Added new quality checks: *Ndryshore të shumta të paemërtuara*, *I papërkthyer prej kohësh*, *Fjalë të njëpasnjëshme të përsëdytura*.
- Reintroduced support for wiping translation memory.
- Fixed option to ignore source checks.
- Added support for configuring different branch for pushing changes.
- API now reports rate limiting status in the HTTP headers.
- Added support for Google Translate V3 API (Advanced).
- Added ability to restrict access on component level.
- Added support for whitespace and other special chars in translation flags, see *Customizing behavior using flags*.
- Always show rendered text check if enabled.
- API now supports filtering of changes.
- Added support for sharing glossaries between projects.

## 4.47 Weblate 4.0.4

Released on May 7th 2020.

- Fixed testsuite execution on some Python 3.8 environments.
- Typo fixes in the documentation.
- Fixed creating components using API in some cases.
- Fixed JavaScript errors breaking mobile navigation.
- Fixed crash on displaying some checks.
- Fixed screenshots listing.
- Fixed monthly digest notifications.
- Fixed intermediate translation behavior with units non existing in translation.

## 4.48 Weblate 4.0.3

Released on May 2nd 2020.

- Fixed possible crash in reports.
- User mentions in comments are now case insensitive.
- Fixed PostgreSQL migration for non superusers.
- Fixed changing the repository URL while creating component.
- Fixed crash when upstream repository is gone.

## 4.49 Weblate 4.0.2

Released on April 27th 2020.

- Improved performance of translation stats.
- Improved performance of changing labels.
- Improved bulk edit performance.
- Improved translation memory performance.
- Fixed possible crash on component deletion.
- Fixed displaying of translation changes in some corner cases.
- Improved warning about too long celery queue.
- Fixed possible false positives in the consistency check.
- Fixed deadlock when changing linked component repository.
- Included edit distance in changes listing and CSV and reports.
- Avoid false positives of punctuation spacing check for Canadian French.
- Fixed XLIFF export with placeholders.
- Fixed false positive with zero width check.
- Improved reporting of configuration errors.
- Fixed bilingual source upload.

- Automatically detect supported languages for DeepL machine translation.
- Fixed progress bar display in some corner cases.
- Fixed some checks triggering on non translated strings.

## 4.50 Weblate 4.0.1

Released on April 16th 2020.

- Fixed package installation from PyPI.

## 4.51 Weblate 4.0

Released on April 16th 2020.

- Weblate now requires Python 3.6 or newer.
- Added management overview of component alerts.
- Added component alert for broken repository browser URLs.
- Improved sign in and registration pages.
- Project access control and workflow configuration integrated to project settings.
- Added check and highlighter for i18next interpolation and nesting.
- Added check and highlighter for percent placeholders.
- Display suggestions failing checks.
- Record source string changes in history.
- Upgraded Microsoft Translator to version 3 API.
- Reimplemented translation memory backend.
- Added support for several `is :` lookups in *Kërkim*.
- Allow to make *Përkthim i pandryshuar* avoid internal blacklist.
- Improved comments extraction from monolingual po files.
- Renamed whiteboard messages to announcements.
- Fixed occasional problems with registration mails.
- Improved LINGUAS update add-on to handle more syntax variants.
- Fixed editing monolingual XLIFF source file.
- Added support for exact matching in *Kërkim*.
- Extended API to cover screenshots, users, groups, componentlists and extended creating projects.
- Add support for source upload on bilingual translations.
- Added support for intermediate language from developers.
- Added support for source strings review.
- Extended download options for platform wide translation memory.

## 4.52 Weblate 3.x series

### 4.52.1 Weblate 3.11.3

Released on March 11th 2020.

- Fixed searching for fields with certain priority.
- Fixed predefined query for recently added strings.
- Fixed searching returning duplicate matches.
- Fixed notifications rendering in Gmail.
- Fixed reverting changes from the history.
- Added links to events in digest notifications.
- Fixed email for account removal confirmation.
- Added support for Slack authentication in Docker container.
- Avoid sending notifications for not subscribed languages.
- Include Celery queues in performance overview.
- Fixed documentation links for add-ons.
- Reduced false negatives for unchanged translation check.
- Raised bleach dependency to address CVE-2020-6802.
- Fixed listing project level changes in history.
- Fixed stats invalidation in some corner cases.
- Fixed searching for certain string states.
- Improved format string checks behavior on missing percent.
- Fixed authentication using some third party providers.

### 4.52.2 Weblate 3.11.2

Released on February 22nd 2020.

- Fixed rendering of suggestions.
- Fixed some strings wrongly reported as having no words.

### 4.52.3 Weblate 3.11.1

Released on February 20th 2020.

- Documented Celery setup changes.
- Improved filename validation on component creation.
- Fixed minimal versions of some dependencies.
- Fixed adding groups with certain Django versions.
- Fixed manual pushing to upstream repository.
- Improved glossary matching.

### 4.52.4 Weblate 3.11

Released on February 17th 2020.

- Allow using VCS push URL during component creation via API.
- Rendered width check now shows image with the render.
- Fixed links in notifications e-mails.
- Improved look of plaintext e-mails.
- Display ignored checks and allow to make them active again.
- Display nearby keys on monolingual translations.
- Added support for grouping string shapings.
- Recommend upgrade to new Weblate versions in the system checks.
- Provide more detailed analysis for duplicate language alert.
- Include more detailed license info on the project pages.
- Automatically unshallow local copies if needed.
- Fixed download of strings needing action.
- New alert to warn about using the same file mask twice.
- Improve XML placeables extraction.
- The *SINGLE\_PROJECT* can now enforce redirection to chosen project.
- Added option to resolve comments.
- Added bulk editing of flags.
- Added support for labels.
- Added bulk edit add-on.
- Added option for *Enforcing checks*.
- Increased default validity of confirmation links.
- Improved Matomo integration.
- Fixed *Është përkthyer* to correctly handle source string change.
- Extended automatic updates configuration by *AUTO\_UPDATE*.
- LINGUAS add-ons now do full sync of translations in Weblate.

### 4.52.5 Weblate 3.10.3

Released on January 18th 2020.

- Support for translate-toolkit 2.5.0.

### 4.52.6 Weblate 3.10.2

Released on January 18th 2020.

- Add lock indication to projects.
- Fixed CSS bug causing flickering in some web browsers.
- Fixed searching on systems with non-English locales.
- Improved repository matching for GitHub and Bitbucket hooks.
- Fixed data migration on some Python 2.7 installations.
- Allow configuration of Git shallow cloning.
- Improved background notification processing.
- Fixed broken form submission when navigating back in web browser.
- New add-on to configure YAML formatting.
- Fixed same plurals check to not fire on single plural form languages.
- Fixed regex search on some fields.

### 4.52.7 Weblate 3.10.1

Released on January 9th 2020.

- Extended API with translation creation.
- Fixed several corner cases in data migrations.
- Compatibility with Django 3.0.
- Improved data clean-up performance.
- Added support for customizable security.txt.
- Improved breadcrumbs in changelog.
- Improved translations listing on dashboard.
- Improved HTTP responses for webhooks.
- Added support for GitLab merge requests in Docker container.

### 4.52.8 Weblate 3.10

Released on December 20th 2019.

- Improved application user interface.
- Added doublespace check.
- Fixed creating new languages.
- Avoid sending auditlog notifications to deleted e-mails.
- Added support for read-only strings.
- Added support for Markdown in comments.
- Allow placing translation instruction text in project info.
- Add copy to clipboard for secondary languages.
- Improved support for Mercurial.
- Improved Git repository fetching performance.

- Add search lookup for age of string.
- Show source language for all translations.
- Show context for nearby strings.
- Added support for notifications on repository operations.
- Improved translation listings.
- Extended search capabilities.
- Added support for automatic translation strings marked for editing.
- Avoid sending duplicate notifications for linked component alerts.
- Improve default merge request message.
- Better indicate string state in Zen mode.
- Added support for more languages in Yandex Translate.
- Improved look of notification e-mails.
- Provide choice for translation license.

#### 4.52.9 Weblate 3.9.1

Released on October 28th 2019.

- Remove some unneeded files from backups.
- Fixed potential crash in reports.
- Fixed cross database migration failure.
- Added support for force pushing Git repositories.
- Reduced risk of registration token invalidation.
- Fixed account removal hitting rate limiter.
- Added search based on priority.
- Fixed possible crash on adding strings to JSON file.
- Safe HTML check and fixup now honor source string markup.
- Avoid sending notifications to invited and deleted users.
- Fix SSL connection to redis in Celery in Docker container.

#### 4.52.10 Weblate 3.9

Released on October 15th 2019.

- Include Weblate metadata in downloaded files.
- Improved UI for failing checks.
- Indicate missing strings in format checks.
- Separate check for French punctuation spacing.
- Add support for fixing some of quality checks errors.
- Add separate permission to create new projects.
- Extend stats for char counts.
- Improve support for Java style language codes.

- Added new generic check for placeholders.
- Added support for WebExtension JSON placeholders.
- Added support for flat XML format.
- Extended API with project, component and translation removal and creation.
- Added support for Gitea and Gitee webhooks.
- Added new custom regex based check.
- Allow to configure contributing to shared translation memory.
- Added ZIP download for more translation files.
- Make XLIFF standard compliant parsing of maxwidth and font.
- Added new check and fixer for safe HTML markup for translating web applications.
- Add component alert on unsupported configuration.
- Added automatic translation add-on to bootstrap translations.
- Extend automatic translation to add suggestions.
- Display add-on parameters on overview.
- Sentry is now supported through modern Sentry SDK instead of Raven.
- Changed example settings to be better fit for production environment.
- Added automated backups using BorgBackup.
- Split cleanup add-on for RESX to avoid unwanted file updates.
- Added advanced search capabilities.
- Allow users to download their own reports.
- Added localization guide to help configuring components.
- Added support for GitLab merge requests.
- Improved display of repository status.
- Perform automated translation in the background.

### 4.52.11 Weblate 3.8

Released on August 15th 2019.

- Added support for simplified creating of similar components.
- Added support for parsing translation flags from the XML based file formats.
- Log exceptions into Celery log.
- Improve performance of repository scoped add-ons.
- Improved look of notification e-mails.
- Fixed password reset behavior.
- Improved performance on most of translation pages.
- Fixed listing of languages not known to Weblate.
- Add support for cloning add-ons to discovered components.
- Add support for replacing file content with uploaded.
- Add support for translating non VCS based content.
- Added OpenGraph widget image to use on social networks.



- Added support for animated screenshots.
- Improved handling of monolingual XLIFF files.
- Avoid sending multiple notifications for single event.
- Add support for filtering changes.
- Extended predefined periods for reporting.
- Added webhook support for Azure Repos.
- New opt-in notifications on pending suggestions or untranslated strings.
- Add one click unsubscribe link to notification e-mails.
- Fixed false positives with Has been translated check.
- New management interface for admins.
- String priority can now be specified using flags.
- Added language management views.
- Add checks for Qt library and Ruby format strings.
- Added configuration to better fit single project installations.
- Notify about new string on source string change on monolingual translations.
- Added separate view for translation memory with search capability.

#### 4.52.12 Weblate 3.7.1

Released on June 28th 2019.

- Documentation updates.
- Fixed some requirements constraints.
- Updated language database.
- Localization updates.
- Various user interface tweaks.
- Improved handling of unsupported but discovered translation files.
- More verbosely report missing file format requirements.

#### 4.52.13 Weblate 3.7

Released on June 21st 2019.

- Added separate Celery queue for notifications.
- Use consistent look with application for API browsing.
- Include approved stats in the reports.
- Report progress when updating translation component.
- Allow to abort running background component update.
- Extend template language for filename manipulations.
- Use templates for editor link and repository browser URL.
- Indicate max length and current characters count when editing translation.
- Improved handling of abbreviations in unchanged translation check.

- Refreshed landing page for new contributors.
- Add support for configuring msgmerge add-on.
- Delay opening SMTP connection when sending notifications.
- Improved error logging.
- Allow custom location in MO generating add-on.
- Added add-ons to cleanup old suggestions or comments.
- Added option to enable horizontal mode in the Zen editor.
- Improved import performance with many linked components.
- Fixed examples installation in some cases.
- Improved rendering of alerts in changes.
- Added new horizontal stats widget.
- Improved format strings check on plurals.
- Added font management tool.
- New check for rendered text dimensions.
- Added support for subtitle formats.
- Include overall completion stats for languages.
- Added reporting at project and global scope.
- Improved user interface when showing translation status.
- New Weblate logo and color scheme.
- New look of bitmap badges.

### 4.52.14 Weblate 3.6.1

Released on April 26th 2019.

- Improved handling of monolingual XLIFF files.
- Fixed digest notifications in some corner cases.
- Fixed add-on script error alert.
- Fixed generating MO file for monolingual PO files.
- Fixed display of uninstalled checks.
- Indicate administered projects on project listing.
- Allow update to recover from missing VCS repository.

### 4.52.15 Weblate 3.6

Released on April 20th 2019.

- Add support for downloading user data.
- Add-ons are now automatically triggered upon installation.
- Improved instructions for resolving merge conflicts.
- Cleanup add-on is now compatible with app store metadata translations.
- Configurable language code syntax when adding new translations.

- Warn about using Python 2 with planned termination of support in April 2020.
- Extract special characters from the source string for visual keyboard.
- Extended contributor stats to reflect both source and target counts.
- Admins and consistency add-ons can now add translations even if disabled for users.
- Fixed description of toggle disabling Language–Team header manipulation.
- Notify users mentioned in comments.
- Removed file format autodetection from component setup.
- Fixed generating MO file for monolingual PO files.
- Added digest notifications.
- Added support for muting component notifications.
- Added notifications for new alerts, whiteboard messages or components.
- Notifications for administered projects can now be configured.
- Improved handling of three letter language codes.

#### 4.52.16 Weblate 3.5.1

Released on March 10th 2019.

- Fixed Celery systemd unit example.
- Fixed notifications from HTTP repositories with login.
- Fixed race condition in editing source string for monolingual translations.
- Include output of failed add-on execution in the logs.
- Improved validation of choices for adding new language.
- Allow to edit file format in component settings.
- Update installation instructions to prefer Python 3.
- Performance and consistency improvements for loading translations.
- Make Microsoft Terminology service compatible with current Zeep releases.
- Localization updates.

#### 4.52.17 Weblate 3.5

Released on March 3rd 2019.

- Improved performance of built-in translation memory.
- Added interface to manage global translation memory.
- Improved alerting on bad component state.
- Added user interface to manage whiteboard messages.
- Add-on commit message now can be configured.
- Reduce number of commits when updating upstream repository.
- Fixed possible metadata loss when moving component between projects.
- Improved navigation in the Zen mode.
- Added several new quality checks (Markdown related and URL).

- Added support for app store metadata files.
- Added support for toggling GitHub or Gerrit integration.
- Added check for Kashida letters.
- Added option to squash commits based on authors.
- Improved support for XLSX file format.
- Compatibility with Tesseract 4.0.
- Billing add-on now removes projects for unpaid billings after 45 days.

### 4.52.18 Weblate 3.4

Released on January 22nd 2019.

- Added support for XLIFF placeholders.
- Celery can now utilize multiple task queues.
- Added support for renaming and moving projects and components.
- Include characters counts in reports.
- Added guided adding of translation components with automatic detection of translation files.
- Customizable merge commit messages for Git.
- Added visual indication of component alerts in navigation.
- Improved performance of loading translation files.
- New add-on to squash commits prior to push.
- Improved displaying of translation changes.
- Changed default merge style to rebase and made that configurable.
- Better handle private use subtags in language code.
- Improved performance of fulltext index updates.
- Extended file upload API to support more parameters.

### 4.52.19 Weblate 3.3

Released on November 30th 2018.

- Added support for component and project removal.
- Improved performance for some monolingual translations.
- Added translation component alerts to highlight problems with a translation.
- Expose XLIFF string resname as context when available.
- Added support for XLIFF states.
- Added check for non writable files in DATA\_DIR.
- Improved CSV export for changes.

### 4.52.20 Weblate 3.2.2

Released on October 20th 2018.

- Remove no longer needed Babel dependency.
- Updated language definitions.
- Improve documentation for add-ons, LDAP and Celery.
- Fixed enabling new dos-eol and auto-java-messageformat flags.
- Fixed running setup.py test from PyPI package.
- Improved plurals handling.
- Fixed translation upload API failure in some corner cases.
- Fixed updating Git configuration in case it was changed manually.

### 4.52.21 Weblate 3.2.1

Released on October 10th 2018.

- Document dependency on backports.csv on Python 2.7.
- Fix running tests under root.
- Improved error handling in gitexport module.
- Fixed progress reporting for newly added languages.
- Correctly report Celery worker errors to Sentry.
- Fixed creating new translations with Qt Linguist.
- Fixed occasional fulltext index update failures.
- Improved validation when creating new components.
- Added support for cleanup of old suggestions.

### 4.52.22 Weblate 3.2

Released on October 6th 2018.

- Add install\_addon management command for automated add-on installation.
- Allow more fine grained ratelimit settings.
- Added support for export and import of Excel files.
- Improve component cleanup in case of multiple component discovery add-ons.
- Rewritten Microsoft Terminology machine translation backend.
- Weblate now uses Celery to offload some processing.
- Improved search capabilities and added regular expression search.
- Added support for Youdao Zhiyun API machine translation.
- Added support for Baidu API machine translation.
- Integrated maintenance and cleanup tasks using Celery.
- Improved performance of loading translations by almost 25%.
- Removed support for merging headers on upload.
- Removed support for custom commit messages.

- Configurable editing mode (zen/full).
- Added support for error reporting to Sentry.
- Added support for automated daily update of repositories.
- Added support for creating projects and components by users.
- Built-in translation memory now automatically stores translations done.
- Users and projects can import their existing translation memories.
- Better management of related strings for screenshots.
- Added support for checking Java MessageFormat.

See [3.2 milestone on GitHub](#) for detailed list of addressed issues.

### 4.52.23 Weblate 3.1.1

Released on July 27th 2018.

- Fix testsuite failure on some setups.

### 4.52.24 Weblate 3.1

Released on July 27th 2018.

- Upgrades from older version than 3.0.1 are not supported.
- Allow to override default commit messages from settings.
- Improve webhooks compatibility with self hosted environments.
- Added support for Amazon Translate.
- Compatibility with Django 2.1.
- Django system checks are now used to diagnose problems with installation.
- Removed support for soon shutdown libravator service.
- New add-on to mark unchanged translations as needing edit.
- Add support for jumping to specific location while translating.
- Downloaded translations can now be customized.
- Improved calculation of string similarity in translation memory matches.
- Added support by signing Git commits by GnuPG.

### 4.52.25 Weblate 3.0.1

Released on June 10th 2018.

- Fixed possible migration issue from 2.20.
- Localization updates.
- Removed obsolete hook examples.
- Improved caching documentation.
- Fixed displaying of admin documentation.
- Improved handling of long language names.

### 4.52.26 Weblate 3.0

Released on June 1st 2018.

- Rewritten access control.
- Several code cleanups that lead to moved and renamed modules.
- New add-on for automatic component discovery.
- The `import_project` management command has now slightly different parameters.
- Added basic support for Windows RC files.
- New add-on to store contributor names in PO file headers.
- The per component hook scripts are removed, use add-ons instead.
- Add support for collecting contributor agreements.
- Access control changes are now tracked in history.
- New add-on to ensure all components in a project have same translations.
- Support for more variables in commit message templates.
- Add support for providing additional textual context.

## 4.53 Weblate 2.x series

### 4.53.1 Weblate 2.20

Released on April 4th 2018.

- Improved speed of cloning subversion repositories.
- Changed repository locking to use third party library.
- Added support for downloading only strings needing action.
- Added support for searching in several languages at once.
- New add-on to configure gettext output wrapping.
- New add-on to configure JSON formatting.
- Added support for authentication in API using RFC 6750 compatible Bearer authentication.
- Added support for automatic translation using machine translation services.
- Added support for HTML markup in whiteboard messages.
- Added support for mass changing state of strings.
- Translate-toolkit at least 2.3.0 is now required, older versions are no longer supported.
- Added built-in translation memory.
- Added componentlists overview to dashboard and per component list overview pages.
- Added support for DeepL machine translation service.
- Machine translation results are now cached inside Weblate.
- Added support for reordering committed changes.

### 4.53.2 Weblate 2.19.1

Released on February 20th 2018.

- Fixed migration issue on upgrade from 2.18.
- Improved file upload API validation.

### 4.53.3 Weblate 2.19

Released on February 15th 2018.

- Fixed imports across some file formats.
- Display human friendly browser information in audit log.
- Added TMX exporter for files.
- Various performance improvements for loading translation files.
- Added option to disable access management in Weblate in favor of Django one.
- Improved glossary lookup speed for large strings.
- Compatibility with django\_auth\_ldap 1.3.0.
- Configuration errors are now stored and reported persistently.
- Honor ignore flags in whitespace autofixer.
- Improved compatibility with some Subversion setups.
- Improved built-in machine translation service.
- Added support for SAP Translation Hub service.
- Added support for Microsoft Terminology service.
- Removed support for advertisement in notification e-mails.
- Improved translation progress reporting at language level.
- Improved support for different plural formulas.
- Added support for Subversion repositories not using stdlayout.
- Added add-ons to customize translation workflows.

### 4.53.4 Weblate 2.18

Released on December 15th 2017.

- Extended contributor stats.
- Improved configuration of special characters virtual keyboard.
- Added support for DTD file format.
- Changed keyboard shortcuts to less likely collide with browser/system ones.
- Improved support for approved flag in XLIFF files.
- Added support for not wrapping long strings in gettext PO files.
- Added button to copy permalink for current translation.
- Dropped support for Django 1.10 and added support for Django 2.0.
- Removed locking of translations while translating.
- Added support for adding new strings to monolingual translations.



- Added support for translation workflows with dedicated reviewers.

#### 4.53.5 Weblate 2.17.1

Released on October 13th 2017.

- Fixed running testsuite in some specific situations.
- Locales updates.

#### 4.53.6 Weblate 2.17

Released on October 13th 2017.

- Weblate by default does shallow Git clones now.
- Improved performance when updating large translation files.
- Added support for blocking certain e-mails from registration.
- Users can now delete their own comments.
- Added preview step to search and replace feature.
- Client side persistence of settings in search and upload forms.
- Extended search capabilities.
- More fine grained per project ACL configuration.
- Default value of BASE\_DIR has been changed.
- Added two step account removal to prevent accidental removal.
- Project access control settings is now editable.
- Added optional spam protection for suggestions using Akismet.

#### 4.53.7 Weblate 2.16

Released on August 11th 2017.

- Various performance improvements.
- Added support for nested JSON format.
- Added support for WebExtension JSON format.
- Fixed git exporter authentication.
- Improved CSV import in certain situations.
- Improved look of Other translations widget.
- The max-length checks is now enforcing length of text in form.
- Make the commit\_pending age configurable per component.
- Various user interface cleanups.
- Fixed component/project/site wide search for translations.

### 4.53.8 Weblate 2.15

Released on June 30th 2017.

- Show more related translations in other translations.
- Add option to see translations of current string to other languages.
- Use 4 plural forms for Lithuanian by default.
- Fixed upload for monolingual files of different format.
- Improved error messages on failed authentication.
- Keep page state when removing word from glossary.
- Added direct link to edit secondary language translation.
- Added Perl format quality check.
- Added support for rejecting reused passwords.
- Extended toolbar for editing RTL languages.

### 4.53.9 Weblate 2.14.1

Released on May 24th 2017.

- Fixed possible error when paginating search results.
- Fixed migrations from older versions in some corner cases.
- Fixed possible CSRF on project watch and unwatch.
- The password reset no longer authenticates user.
- Fixed possible CAPTCHA bypass on forgotten password.

### 4.53.10 Weblate 2.14

Released on May 17th 2017.

- Add glossary entries using AJAX.
- The logout now uses POST to avoid CSRF.
- The API key token reset now uses POST to avoid CSRF.
- Weblate sets Content-Security-Policy by default.
- The local editor URL is validated to avoid self-XSS.
- The password is now validated against common flaws by default.
- Notify users about important activity with their account such as password change.
- The CSV exports now escape potential formulas.
- Various minor improvements in security.
- The authentication attempts are now rate limited.
- Suggestion content is stored in the history.
- Store important account activity in audit log.
- Ask for password confirmation when removing account or adding new associations.
- Show time when suggestion has been made.
- There is new quality check for trailing semicolon.

- Ensure that search links can be shared.
- Included source string information and screenshots in the API.
- Allow to overwrite translations through API upload.

#### 4.53.11 Weblate 2.13.1

Released on Apr 12th 2017.

- Fixed listing of managed projects in profile.
- Fixed migration issue where some permissions were missing.
- Fixed listing of current file format in translation download.
- Return HTTP 404 when trying to access project where user lacks privileges.

#### 4.53.12 Weblate 2.13

Released on Apr 12th 2017.

- Fixed quality checks on translation templates.
- Added quality check to trigger on losing translation.
- Add option to view pending suggestions from user.
- Add option to automatically build component lists.
- Default dashboard for unauthenticated users can be configured.
- Add option to browse 25 random strings for review.
- History now indicates string change.
- Better error reporting when adding new translation.
- Added per language search within project.
- Group ACLs can now be limited to certain permissions.
- The per project ACLs are now implemented using Group ACL.
- Added more fine grained privileges control.
- Various minor UI improvements.

#### 4.53.13 Weblate 2.12

Released on Mar 3rd 2017.

- Improved admin interface for groups.
- Added support for Yandex Translate API.
- Improved speed of site wide search.
- Added project and component wide search.
- Added project and component wide search and replace.
- Improved rendering of inconsistent translations.
- Added support for opening source files in local editor.
- Added support for configuring visual keyboard with special characters.
- Improved screenshot management with OCR support for matching source strings.

- Default commit message now includes translation information and URL.
- Added support for Joomla translation format.
- Improved reliability of import across file formats.

#### **4.53.14 Weblate 2.11**

Released on Jan 31st 2017.

- Include language detailed information on language page.
- Mercurial backend improvements.
- Added option to specify translation component priority.
- More consistent usage of Group ACL even with less used permissions.
- Added WL\_BRANCH variable to hook scripts.
- Improved developer documentation.
- Better compatibility with various Git versions in Git exporter add-on.
- Included per project and component stats.
- Added language code mapping for better support of Microsoft Translate API.
- Moved fulltext cleanup to background job to make translation removal faster.
- Fixed displaying of plural source for languages with single plural form.
- Improved error handling in import\_project.
- Various performance improvements.

#### **4.53.15 Weblate 2.10.1**

Released on Jan 20th 2017.

- Do not leak account existence on password reset form (CVE-2017-5537).

#### **4.53.16 Weblate 2.10**

Released on Dec 15th 2016.

- Added quality check to check whether plurals are translated differently.
- Fixed GitHub hooks for repositories with authentication.
- Added optional Git exporter module.
- Support for Microsoft Cognitive Services Translator API.
- Simplified project and component user interface.
- Added automatic fix to remove control characters.
- Added per language overview to project.
- Added support for CSV export.
- Added CSV download for stats.
- Added matrix view for quick overview of all translations.
- Added basic API for changes and strings.
- Added support for Apertium APy server for machine translations.

### 4.53.17 Weblate 2.9

Released on Nov 4th 2016.

- Extended parameters for createadmin management command.
- Extended import\_json to be able to handle with existing components.
- Added support for YAML files.
- Project owners can now configure translation component and project details.
- Use «Watched» instead of «Subscribed» projects.
- Projects can be watched directly from project page.
- Added multi language status widget.
- Highlight secondary language if not showing source.
- Record suggestion deletion in history.
- Improved UX of languages selection in profile.
- Fixed showing whiteboard messages for component.
- Keep preferences tab selected after saving.
- Show source string comment more prominently.
- Automatically install Gettext PO merge driver for Git repositories.
- Added search and replace feature.
- Added support for uploading visual context (screenshots) for translations.

### 4.53.18 Weblate 2.8

Hedhur në qarkullim më 31 gusht, 2016.

- Documentation improvements.
- Translations.
- Updated bundled JavaScript libraries.
- Added list\_translators management command.
- Django 1.8 is no longer supported.
- Fixed compatibility with Django 1.10.
- Added Subversion support.
- Separated XML validity check from XML mismatched tags.
- Fixed API to honor HIDE\_REPO\_CREDENTIALS settings.
- Show source change in Zen mode.
- Alt+PageUp/PageDown/Home/End now works in Zen mode as well.
- Add tooltip showing exact time of changes.
- Add option to select filters and search from translation page.
- Added UI for translation removal.
- Improved behavior when inserting placeables.
- Fixed auto locking issues in Zen mode.

### 4.53.19 Weblate 2.7

Released on Jul 10th 2016.

- Removed Google web translate machine translation.
- Improved commit message when adding translation.
- Fixed Google Translate API for Hebrew language.
- Compatibility with Mercurial 3.8.
- Added import\_json management command.
- Correct ordering of listed translations.
- Show full suggestion text, not only a diff.
- Extend API (detailed repository status, statistics, ...).
- Testsuite no longer requires network access to test repositories.

### 4.53.20 Weblate 2.6

Hedhur në qarkullim më 28 prill, 2016.

- Fixed validation of components with language filter.
- Improved support for XLIFF files.
- Fixed machine translation for non English sources.
- Added REST API.
- Django 1.10 compatibility.
- Added categories to whiteboard messages.

### 4.53.21 Weblate 2.5

Hedhur në qarkullim më 10 mars, 2016.

- Fixed automatic translation for project owners.
- Improved performance of commit and push operations.
- New management command to add suggestions from command-line.
- Added support for merging comments on file upload.
- Added support for some GNU extensions to C printf format.
- Documentation improvements.
- Added support for generating translator credits.
- Added support for generating contributor stats.
- Site wide search can search only in one language.
- Improve quality checks for Armenian.
- Support for starting translation components without existing translations.
- Support for adding new translations in Qt TS.
- Improved support for translating PHP files.
- Performance improvements for quality checks.
- Fixed site wide search for failing checks.

- Added option to specify source language.
- Improved support for XLIFF files.
- Extended list of options for import\_project.
- Improved targeting for whiteboard messages.
- Support for automatic translation across projects.
- Optimized fulltext search index.
- Added management command for auto translation.
- Added placeables highlighting.
- Added keyboard shortcuts for placeables, checks and machine translations.
- Improved translation locking.
- Added quality check for AngularJS interpolation.
- Added extensive group based ACLs.
- Clarified terminology on strings needing edit (formerly fuzzy).
- Clarified terminology on strings needing action and untranslated strings.
- Mbulim për Python 3.
- Dropped support for Django 1.7.
- Dropped dependency on msginit for creating new gettext PO files.
- Added configurable dashboard views.
- Improved notifications on parse errors.
- Added option to import components with duplicate name to import\_project.
- Improved support for translating PHP files.
- Added XLIFF export for dictionary.
- Added XLIFF and gettext PO export for all translations.
- Documentation improvements.
- Added support for configurable automatic group assignments.
- Improved adding of new translations.

#### 4.53.22 Weblate 2.4

Released on Sep 20th 2015.

- Improved support for PHP files.
- Ability to add ACL to anonymous user.
- Improved configurability of import\_project command.
- Added CSV dump of history.
- Avoid copy/paste errors with whitespace characters.
- Added support for Bitbucket webhooks.
- Tighter control on fuzzy strings on translation upload.
- Several URLs have changed, you might have to update your bookmarks.
- Hook scripts are executed with VCS root as current directory.
- Hook scripts are executed with environment variables describing current component.

- Add management command to optimize fulltext index.
- Added support for error reporting to Rollbar.
- Projects now can have multiple owners.
- Project owners can manage themselves.
- Added support for `javascript-format` used in gettext PO.
- Support for adding new translations in XLIFF.
- Improved file format autodetection.
- Extended keyboard shortcuts.
- Improved dictionary matching for several languages.
- Improved layout of most of pages.
- Support for adding words to dictionary while translating.
- Added support for filtering languages to be managed by Weblate.
- Added support for translating and importing CSV files.
- Rewritten handling of static files.
- Direct login/registration links to third-party service if that's the only one.
- Commit pending changes on account removal.
- Add management command to change site name.
- Add option to configure default committer.
- Add hook after adding new translation.
- Add option to specify multiple files to add to commit.

### 4.53.23 Weblate 2.3

Hedhur në qarkullim më 22 maj, 2015.

- Dropped support for Django 1.6 and South migrations.
- Support for adding new translations when using Java Property files.
- Allow to accept suggestion without editing.
- Improved support for Google OAuth 2.0.
- Added support for Microsoft .resx files.
- Tuned default robots.txt to disallow big crawling of translations.
- Simplified workflow for accepting suggestions.
- Added project owners who always receive important notifications.
- Allow to disable editing of monolingual template.
- More detailed repository status view.
- Direct link for editing template when changing translation.
- Allow to add more permissions to project owners.
- Allow to show secondary language in Zen mode.
- Support for hiding source string in favor of secondary language.



### 4.53.24 Weblate 2.2

Hedhur në qarkullim më 19 shkurt, 2015.

- Përmirësime funksionimi.
- Fulltext search on location and comments fields.
- New SVG/JavaScript-based activity charts.
- Mbulim për Django 1.8.
- Mbulim për fshirje komentesh.
- Added own SVG badge.
- U shtua mbulim për Google Analytics.
- U përmirësua trajtimi i emrave të kartelave të përkthimit.
- Added support for monolingual JSON translations.
- Record component locking in a history.
- Support for editing source (template) language for monolingual translations.
- U shtua mbulim i thjeshtë për Gerrit.

### 4.53.25 Weblate 2.1

Released on Dec 5th 2014.

- U shtua mbulim për depo Mercurial.
- U zëvendësuan shkronjat Glyphicon me ato Awesome.
- U shtuan ikona për shërbime mirëfilltësi përmes rrjetesh shoqërore.
- Better consistency of button colors and icons.
- Documentation improvements.
- Ndreqje të metash të ndryshme.
- Automatic hiding of columns in translation listing for small screens.
- U ndryshua formësimi për shtigje sistemi kartelash.
- Improved SSH keys handling and storage.
- U përmirësua kyçje deposh.
- Customizable quality checks per source string.
- Allow to hide completed translations from dashboard.

### 4.53.26 Weblate 2.0

Released on Nov 6th 2014.

- New responsive UI using Bootstrap.
- Rewritten VCS backend.
- Documentation improvements.
- Added whiteboard for site wide messages.
- Configurable strings priority.
- U shtua mbulim për format JSON kartelash.

- Fixed generating mo files in certain cases.
- U shtua mbulim për njoftime GitLab.
- U shtua mbulim për çaktivizim sugjerimesh përkthimi.
- Mbulim për Django 1.7.
- ACL projects now have user management.
- U zgjeruan mundësitë e kërkimit.
- Give more hints to translators about plurals.
- U ndreq kyçje depush Git.
- Përputhshmëri me versione të vjetër Git-i.
- U përmirësua mbulimi për ACL.
- Added buttons for per language quotes and other special characters.
- Mbulim për eksportim statistikash si JSONP.

## 4.54 Seritë Weblate 1.x

### 4.54.1 Weblate 1.9

Hedhur në qarkullim më 6 maj, 2014.

- Përputhshmëri me Django 1.6.
- No longer maintained compatibility with Django 1.4.
- Management commands for locking/unlocking translations.
- Improved support for Qt TS files.
- Përdoruesit tani mund të fshijnë llogarinë e tyre.
- Avatarët mund të çaktivizohen.
- Merged first and last name attributes.
- Avatars are now fetched and cached server side.
- U shtua mbulim për stemë shields.io.

### 4.54.2 Weblate 1.8

Hedhur në qarkullim më 7 nëntor, 2013.

- Ju lutemi, shihni doracakun për udhëzime përmirësimi.
- Nicer listing of project summary.
- Better visible options for sharing.
- More control over anonymous users privileges.
- Supports login using third party services, check manual for more details.
- Users can login by e-mail instead of username.
- Documentation improvements.
- U përmirësua shqyrtim vargësh burim.
- Kërkim nëpër krejt vargjet.

- Ndjekje më e mirë e vargjeve burim.
- Mbrojtje CAPTCHA për regjistrimet.

### 4.54.3 Weblate 1.7

Hedhur në qarkullim më 7 tetor, 2013.

- Ju lutemi, shihni doracakun për udhëzime përmirësimi.
- Mbulim për kontroll vargu formati kllapash Python.
- Per component customization of quality checks.
- Detailed per translation stats.
- Changed way of linking suggestions, checks and comments to strings.
- Users can now add text to commit message.
- Support for subscribing on new language requests.
- Mbulim për shtim përkthimesh të reja.
- Widgets and charts are now rendered using Pillow instead of Pango + Cairo.
- Add status badge widget.
- Dropped invalid text direction check.
- Changes in dictionary are now logged in history.
- Performance improvements for translation view.

### 4.54.4 Weblate 1.6

Hedhur në qarkullim më 25 korrik, 2013.

- Nicer error handling on registration.
- Shfletim ndryshimesh.
- U ndreq renditja e sugjerimeve të përkthimit nga makina.
- Improved support for MyMemory machine translation.
- U shtua mbulim për përkthimi Amagama nga makina.
- Various optimizations on frequently used pages.
- Highlights searched phrase in search results.
- Support for automatic fixups while saving the message.
- Tracking of translation history and option to revert it.
- U shtua mbulim për API Google Translate.
- Added support for managing SSH host keys.
- Përmirësime të ndryshme vlerësimi formularësh.
- Përmirësime të ndryshme kontrollesh cilësie.
- Përmirësime funksionimi për importimet.
- U shtua mbulim për votim sugjerimesh.
- Pastrim i ndërfaqes së përdoruesit.

#### 4.54.5 Weblate 1.5

Hedhur në qarkullim më 6 prill, 2013.

- Ju lutemi, shihni doracakun për udhëzime përmirësimi.
- U shtuan faqe publike përdoruesi.
- Emërtim më i mirë i formave të shumës.
- Added support for TBX export of glossary.
- U shtua mbulim për njoftime Bitbucket.
- Activity charts are now available for each translation, language or user.
- Extended options of import\_project admin command.
- I përputhshëm me Django 1.5.
- Avatars are now shown using libavatar.
- Added possibility to pretty print JSON export.
- Various performance improvements.
- Indicate failing checks or fuzzy strings in progress bars for projects or languages as well.
- Added support for custom pre-commit hooks and committing additional files.
- Rewritten search for better performance and user experience.
- Ndërfaqe e re për përkthime nga makina.
- Added support for monolingual po files.
- Extend amount of cached metadata to improve speed of various searches.
- Now shows word counts as well.

#### 4.54.6 Weblate 1.4

Hedhur në qarkullim më 23 janar, 2013.

- Fixed deleting of checks/comments on string deletion.
- Added option to disable automatic propagation of translations.
- Added option to subscribe for merge failures.
- Correctly import on projects which needs custom ttkit loader.
- Added sitemaps to allow easier access by crawlers.
- Provide direct links to string in notification e-mails or feeds.
- Përmirësime të ndryshme të ndërfaqes së përgjegjësit.
- Provide hints for production setup in admin interface.
- Added per language widgets and engage page.
- U përmirësua trajtimi i kyçjes së përkthimeve.
- Show code snippets for widgets in more variants.
- Indicate failing checks or fuzzy strings in progress bars.
- More options for formatting commit message.
- Fixed error handling with machine translation services.
- Improved automatic translation locking behaviour.

- Support for showing changes from previous source string.
- Added support for substring search.
- Përmirësime të ndryshme kontrollesh cilësie.
- Support for per project ACL.
- Basic code coverage by unit tests.

### 4.54.7 Weblate 1.3

Released on November 16th 2012.

- Compatibility with PostgreSQL database backend.
- Removes languages removed in upstream git repository.
- U përmirësua kryerja e kontrolleve të cilësisë.
- Added new checks (BBCode, XML markup and newlines).
- Support for optional rebasing instead of merge.
- Possibility to relocate Weblate (for example to run it under /weblate path).
- Support for manually choosing file type in case autodetection fails.
- Mbulim më i mirë për burime Android.
- Support for generating SSH key from web interface.
- More visible data exports.
- New buttons to enter some special characters.
- Mbulim për eksportim fjalori.
- Support for locking down whole Weblate installation.
- Checks for source strings and support for source strings review.
- Support for user comments for both translations and source strings.
- Better changes log tracking.
- Changes can now be monitored using RSS.
- U përmirësua mbulimi për gjuhë DNM.

### 4.54.8 Weblate 1.2

Released on August 14th 2012.

- Weblate now uses South for database migration, please check upgrade instructions if you are upgrading.
- Fixed minor issues with linked git repos.
- New introduction page for engaging people with translating using Weblate.
- Added widgets which can be used for promoting translation projects.
- Added option to reset repository to origin (for privileged users).
- Project or component can now be locked for translations.
- Mundësi për çaktivizim të disa përkthimeve.
- Mundësi të formësueshme për shtim përkthimesh të reja.
- Configuration of git commits per project.

- Mbrojtje e thjeshtë antispam.
- Better layout of main page.
- Support for automatically pushing changes on every commit.
- Support for e-mail notifications of translators.
- List only used languages in preferences.
- Improved handling of not known languages when importing project.
- Support for locking translation by translator.
- Optionally maintain `Language-Team` header in po file.
- Include some statistics in about page.
- Supports (and requires) django-registration 0.8.
- Caching counts of strings with failing checks.
- Checking of requirements during setup.
- Documentation improvements.

### 4.54.9 Weblate 1.1

Released on July 4th 2012.

- U përmirësuan disa përkthime.
- Better validation while creating component.
- Added support for shared git repositories across components.
- Do not necessary commit on every attempt to pull remote repo.
- Added support for offloading indexing.

### 4.54.10 Weblate 1.0

Hedhur në qarkullim më 10 maj, 2012.

- Improved validation while adding/saving component.
- Experimental support for Android component files (needs patched ttkit).
- Updates from hooks are run in background.
- U përmirësuan udhëzime instalimi.
- U përmirësua lëvizja në fjalor.

## 4.55 Weblate 0.x series

### 4.55.1 Weblate 0.9

Released on April 18th 2012.

- U ndreq importimi i gjuhëve të panjohura.
- Improved listing of nearby messages.
- U përmirësuan disa kontrolle.
- Documentation updates.

- Added definition for several more languages.
- Pastrime të ndryshme kodi.
- Documentation improvements.
- Changed file layout.
- Update helper scripts to Django 1.4.
- Improved navigation while translating.
- Better handling of po file renames.
- Better validation while creating component.
- Integrated full setup into syncdb.
- Added list of recent changes to all translation pages.
- Check for untranslated strings ignores format string only messages.

### 4.55.2 Weblate 0.8

Hedhur në qarkullim më 3 prill, 2012.

- Replaced own full text search with Whoosh.
- Ndreqje dhe përmirësime të ndryshme te kontrollet.
- New command updatechecks.
- Plot përditësime përkthimesh.
- Added dictionary for storing most frequently used terms.
- Added /admin/report/ for overview of repositories status.
- Machine translation services no longer block page loading.
- Management interface now contains also useful actions to update data.
- Records log of changes made by users.
- Ability to postpone commit to Git to generate less commits from single user.
- Possibility to browse failing checks.
- Automatic translation using already translated strings.
- New about page showing used versions.
- Përputhshmëri me Django 1.4.
- Ability to push changes to remote repo from web interface.
- Added review of translations done by others.

### 4.55.3 Weblate 0.7

Released on February 16th 2012.

- Mbulim i drejtpërdrejtë për njoftime GitHub-u.
- Added support for cleaning up orphaned checks and translations.
- Displays nearby strings while translating.
- Displays similar strings while translating.
- U përmirësua kërkimi për varg.

#### 4.55.4 Weblate 0.6

Released on February 14th 2012.

- U shtuan kontrole të ndryshme për mesazhe të përkthyer.
- Tunable access control.
- Improved handling of translations with new lines.
- Added client side sorting of tables.
- Please check upgrading instructions in case you are upgrading.

#### 4.55.5 Weblate 0.5

Released on February 12th 2012.

- **Support for machine translation using following online services:**
  - Apertium
  - Microsoft Translator
  - MyMemory
- Disa përkthime të reja.
- Improved merging of upstream changes.
- Better handle concurrent git pull and translation.
- Propagating works for fuzzy changes as well.
- Propagating works also for file upload.
- Fixed file downloads while using FastCGI (and possibly others).

#### 4.55.6 Weblate 0.4

Released on February 8th 2012.

- U shtua udhëzues përdorimi të dokumentimi.
- Fixed API hooks not to require CSRF protection.

#### 4.55.7 Weblate 0.3

Released on February 8th 2012.

- Better display of source for plural translations.
- Dokumentim i ri, në formatin Sphinx.
- Displays secondary languages while translating.
- Improved error page to give list of existing projects.
- New per language stats.



### 4.55.8 Weblate 0.2

Hedhur në qarkullim më 7 shkurt, 2012.

- U përmirësua vlerësimi për disa formularë.
- Sinjalizojë përdoruesve përmirësim profili.
- Remember URL for login.
- Naming of text areas while entering plural forms.
- Automatic expanding of translation area.

### 4.55.9 Weblate 0.1

Released on February 6th 2012.

- Hedhja fillestare në qarkullim.

## W

wlc, [159](#)

wlc.config, [160](#)

wlc.main, [160](#)

---

## HTTP Routing Table

---

/	GET /api/components/(string:project)/(string:component-slug)/, 134
ANY /, 106	GET /api/components/(string:project)/(string:component-slug)/, 130
/api	GET /api/components/(string:project)/(string:component-slug)/, 132
GET /api/, 108	GET /api/components/(string:project)/(string:component-slug)/, 132
/api/addons	GET /api/components/(string:project)/(string:component-slug)/, 131
GET /api/addons/, 146	GET /api/components/(string:project)/(string:component-slug)/, 130
GET /api/addons/(int:id)/, 146	GET /api/components/(string:project)/(string:component-slug)/, 134
PUT /api/addons/(int:id)/, 147	GET /api/components/(string:project)/(string:component-slug)/, 132
DELETE /api/addons/(int:id)/, 147	POST /api/components/(string:project)/(string:component-slug)/, 146
PATCH /api/addons/(int:id)/, 147	POST /api/components/(string:project)/(string:component-slug)/, 134
/api/changes	POST /api/components/(string:project)/(string:component-slug)/, 130
GET /api/changes/, 143	POST /api/components/(string:project)/(string:component-slug)/, 131
GET /api/changes/(int:id)/, 143	POST /api/components/(string:project)/(string:component-slug)/, 133
/api/component-lists	PUT /api/components/(string:project)/(string:component-slug)/, 129
GET /api/component-lists/, 147	DELETE /api/components/(string:project)/(string:component-slug)/, 129
GET /api/component-lists/(str:slug)/, 147	DELETE /api/components/(string:project)/(string:component-slug)/, 135
POST /api/component-lists/(str:slug)/components/, 148	PATCH /api/components/(string:project)/(string:component-slug)/, 127
PUT /api/component-lists/(str:slug)/, 148	/api/groups
DELETE /api/component-lists/(str:slug)/, 148	GET /api/groups/, 112
DELETE /api/component-lists/(str:slug)/components/(string:component-slug)/, 148	GET /api/groups/(int:id)/, 113
PATCH /api/component-lists/(str:slug)/, 148	POST /api/groups/, 112
/api/components	POST /api/groups/(int:id)/changes/, 115
GET /api/components/, 125	POST /api/groups/(int:id)/components/, 114
GET /api/components/(string:project)/(string:component-slug)/, 125	
GET /api/components/(string:project)/(string:component-slug)/, 129	
GET /api/components/(string:project)/(string:component-slug)/, 129	

POST /api/groups/(int:id)/languages/, 115 PUT /api/projects/(string:project)/, 120  
 POST /api/groups/(int:id)/projects/, 114 DELETE /api/projects/(string:project)/, 120  
 POST /api/groups/(int:id)/roles/, 114 PATCH /api/projects/(string:project)/, 120  
 PUT /api/groups/(int:id)/, 113  
 DELETE /api/groups/(int:id)/, 114  
 DELETE /api/groups/(int:id)/componentlist/, 115  
 DELETE /api/groups/(int:id)/components/(int:component\_id)/, 114  
 DELETE /api/groups/(int:id)/languages/(string:language\_code\_id)/, 115  
 DELETE /api/groups/(int:id)/projects/(string:project\_id)/, 115  
 PATCH /api/groups/(int:id)/, 114

## /api/languages

GET /api/languages/, 117  
 GET /api/languages/(string:language)/, 117  
 GET /api/languages/(string:language)/statistics/, 118  
 POST /api/languages/, 117  
 PUT /api/languages/(string:language)/, 118  
 DELETE /api/languages/(string:language)/, 118  
 PATCH /api/languages/(string:language)/, 118

## /api/memory

GET /api/memory/, 141  
 DELETE /api/memory/(int:memory\_object\_id)/, 141

## /api/metrics

GET /api/metrics/, 149

## /api/projects

GET /api/projects/, 119  
 GET /api/projects/(string:project)/, 119  
 GET /api/projects/(string:project)/changes/, 120  
 GET /api/projects/(string:project)/components/, 121  
 GET /api/projects/(string:project)/languages/, 124  
 GET /api/projects/(string:project)/repositories/, 120  
 GET /api/projects/(string:project)/statistics/, 125  
 POST /api/projects/, 119  
 POST /api/projects/(string:project)/components/, 122  
 POST /api/projects/(string:project)/repositories/, 121

## /api/roles

GET /api/roles/, 116  
 POST /api/roles/, 116  
 DELETE /api/roles/(int:id)/, 116  
 PATCH /api/roles/(int:id)/, 116

## /api/screenshots

GET /api/screenshots/, 144  
 GET /api/screenshots/(int:id)/, 144  
 GET /api/screenshots/(int:id)/file/, 144  
 POST /api/screenshots/, 145  
 POST /api/screenshots/(int:id)/file/, 144  
 POST /api/screenshots/(int:id)/units/, 145  
 PUT /api/screenshots/(int:id)/, 146  
 DELETE /api/screenshots/(int:id)/, 146  
 DELETE /api/screenshots/(int:id)/units/(int:unit\_id)/, 145  
 PATCH /api/screenshots/(int:id)/, 145

## /api/tasks

GET /api/tasks/, 149  
 GET /api/tasks/(str:uuid)/, 149

## /api/translations

GET /api/translations/, 135  
 GET /api/translations/(string:project)/(string:component)/, 135  
 GET /api/translations/(string:project)/(string:component)/, 137  
 GET /api/translations/(string:project)/(string:component)/, 139  
 GET /api/translations/(string:project)/(string:component)/, 140  
 GET /api/translations/(string:project)/(string:component)/, 140  
 GET /api/translations/(string:project)/(string:component)/, 138  
 POST /api/translations/(string:project)/(string:component)/, 138  
 POST /api/translations/(string:project)/(string:component)/, 139  
 POST /api/translations/(string:project)/(string:component)/, 140  
 POST /api/translations/(string:project)/(string:component)/, 138

DELETE /api/translations/(string:project)/(string:component)/(string:language)/, 137  
 POST /hooks/pagure/, 151

## /api/units

GET /api/units/, 141  
 GET /api/units/(int:id)/, 141  
 PUT /api/units/(int:id)/, 142  
 DELETE /api/units/(int:id)/, 143  
 PATCH /api/units/(int:id)/, 142

## /api/users

GET /api/users/, 109  
 GET /api/users/(str:username)/, 109  
 GET /api/users/(str:username)/notifications/, 111  
 GET /api/users/(str:username)/notifications/(int:subscription\_id)/, 111  
 GET /api/users/(str:username)/statistics/, 111  
 POST /api/users/, 109  
 POST /api/users/(str:username)/groups/, 111  
 POST /api/users/(str:username)/notifications/, 111  
 PUT /api/users/(str:username)/, 110  
 PUT /api/users/(str:username)/notifications/(int:subscription\_id)/, 112  
 DELETE /api/users/(str:username)/, 110  
 DELETE /api/users/(str:username)/groups/, 111  
 DELETE /api/users/(str:username)/notifications/(int:subscription\_id)/, 112  
 PATCH /api/users/(str:username)/, 110  
 PATCH /api/users/(str:username)/notifications/(int:subscription\_id)/, 112

## /exports

GET /exports/rss/, 153  
 GET /exports/rss/(string:project)/, 153  
 GET /exports/rss/(string:project)/(string:component)/, 153  
 GET /exports/rss/(string:project)/(string:component)/(string:language)/, 153  
 GET /exports/rss/language/(string:language)/, 153  
 GET /exports/stats/(string:project)/(string:component)/, 152

## /hooks

GET /hooks/update/(string:project)/, 150  
 GET /hooks/update/(string:project)/(string:component)/, 150  
 POST /hooks/azure/, 151  
 POST /hooks/bitbucket/, 150  
 POST /hooks/gitea/, 151  
 POST /hooks/gitee/, 151  
 POST /hooks/github/, 150

## Simbole

Simbole	
.XML resource file	--force-commit
file format, <a href="#">90</a>	Mundësi për rresht urdhrash pushgit, <a href="#">393</a>
--add	--format
Mundësi për rresht urdhrash auto_translate, <a href="#">384</a>	Mundësi për rresht urdhrash wlc, <a href="#">155</a>
--addon	--fuzzy
Mundësi për rresht urdhrash install_addon, <a href="#">391</a>	Mundësi për rresht urdhrash wlc, <a href="#">157</a>
--age	--ignore
Mundësi për rresht urdhrash commit_pending, <a href="#">385</a>	Mundësi për rresht urdhrash import_json, <a href="#">387</a>
--author	--inconsistent
Mundësi për rresht urdhrash add_suggestions, <a href="#">384</a>	Mundësi për rresht urdhrash auto_translate, <a href="#">384</a>
--author-email	--input
Mundësi për rresht urdhrash wlc, <a href="#">157</a>	Mundësi për rresht urdhrash wlc, <a href="#">156</a>
--author-name	--key
Mundësi për rresht urdhrash wlc, <a href="#">157</a>	Mundësi për rresht urdhrash wlc, <a href="#">155</a>
--base-file-template	--lang
Mundësi për rresht urdhrash import_project, <a href="#">389</a>	Mundësi për rresht urdhrash loadpo, <a href="#">392</a>
--check	--language-code
Mundësi për rresht urdhrash importusers, <a href="#">390</a>	Mundësi për rresht urdhrash list_translators, <a href="#">391</a>
--config	--language-map
Mundësi për rresht urdhrash wlc, <a href="#">155</a>	Mundësi për rresht urdhrash import_memory, <a href="#">388</a>
--config-section	--language-regex
Mundësi për rresht urdhrash wlc, <a href="#">155</a>	Mundësi për rresht urdhrash import_project, <a href="#">389</a>
--configuration	--license
Mundësi për rresht urdhrash install_addon, <a href="#">391</a>	Mundësi për rresht urdhrash import_project, <a href="#">389</a>
--convert	--license-url
Mundësi për rresht urdhrash wlc, <a href="#">156</a>	Mundësi për rresht urdhrash import_project, <a href="#">389</a>
--email	--main-component
Mundësi për rresht urdhrash createadmin, <a href="#">386</a>	Mundësi për rresht urdhrash import_json, <a href="#">387</a>
--file-format	Mundësi për rresht urdhrash import_project, <a href="#">389</a>
Mundësi për rresht urdhrash import_project, <a href="#">389</a>	--method
--force	Mundësi për rresht urdhrash wlc, <a href="#">157</a>
Mundësi për rresht urdhrash loadpo, <a href="#">392</a>	--mode
	Mundësi për rresht urdhrash

# A

CELERY\_MEMORY\_OPTIONS, 166, 184  
 CELERY\_NOTIFY\_OPTIONS, 166, 184  
 celery\_queues  
     weblate admin command, 385  
 CELERY\_TRANSLATE\_OPTIONS, 166, 184  
 changes  
     Mundësi për rresht urdhrash wlc, 156  
 CHECK\_LIST  
     setting, 345  
 checkgit  
     weblate admin command, 385  
 cleanup  
     Mundësi për rresht urdhrash wlc, 156  
 cleanup\_ssh\_keys  
     weblate admin command, 386  
 cleanuptrans  
     weblate admin command, 386  
 Comma separated values  
     file format, 91  
 Command (*klasë te wlc.main*), 160  
 COMMENT\_CLEANUP\_DAYS  
     setting, 346  
 commit  
     Mundësi për rresht urdhrash wlc, 155  
 commit\_pending  
     weblate admin command, 385  
 COMMIT\_PENDING\_HOURS  
     setting, 346  
 commitgit  
     weblate admin command, 385  
 configure() (metodë *weblate.addons.base.BaseAddon*), 429  
 CONTACT\_FORM  
     setting, 346  
 createadmin  
     weblate admin command, 386  
 CSP\_CONNECT\_SRC  
     setting, 345  
 CSP\_FONT\_SRC  
     setting, 345  
 CSP\_IMG\_SRC  
     setting, 345  
 CSP\_SCRIPT\_SRC  
     setting, 345  
 CSP\_STYLE\_SRC  
     setting, 345  
 CSV  
     file format, 91

## D

daily() (metodë *weblate.addons.base.BaseAddon*), 429  
 DATA\_DIR  
     setting, 346  
 DATABASE\_BACKUP  
     setting, 347  
 DATABASES  
     setting, 211

DEBUG  
     setting, 211  
 DEFAULT\_ACCESS\_CONTROL  
     setting, 347  
 DEFAULT\_ADD\_MESSAGE  
     setting, 348  
 DEFAULT\_ADDON\_MESSAGE  
     setting, 348  
 DEFAULT\_ADDONS  
     setting, 348  
 DEFAULT\_AUTO\_WATCH  
     setting, 348  
 DEFAULT\_COMMIT\_MESSAGE  
     setting, 348  
 DEFAULT\_COMMITER\_EMAIL  
     setting, 349  
 DEFAULT\_COMMITER\_NAME  
     setting, 349  
 DEFAULT\_DELETE\_MESSAGE  
     setting, 348  
 DEFAULT\_FROM\_EMAIL  
     setting, 211  
 DEFAULT\_LANGUAGE  
     setting, 349  
 DEFAULT\_MERGE\_MESSAGE  
     setting, 348  
 DEFAULT\_MERGE\_STYLE  
     setting, 349  
 DEFAULT\_PAGE\_LIMIT  
     setting, 357  
 DEFAULT\_PULL\_MESSAGE  
     setting, 350  
 DEFAULT\_RESTRICTED\_COMPONENT  
     setting, 348  
 DEFAULT\_SHARED\_TM  
     setting, 349  
 DEFAULT\_TRANSLATION\_PROPAGATION  
     setting, 349  
 download  
     Mundësi për rresht urdhrash wlc, 156  
 DTD  
     file format, 93  
 dump\_memory  
     weblate admin command, 387  
 dumpuserdata  
     weblate admin command, 387

## E

ENABLE\_AVATARS  
     setting, 350  
 ENABLE\_HOOKS  
     setting, 350  
 ENABLE\_HTTPS  
     setting, 350  
 ENABLE\_SHARING  
     setting, 350  
 EXTRA\_HTML\_HEAD  
     setting, 350



## F

file format

- .XML resource file, 90
- Android, 84
- Apple strings, 85
- ARB, 89
- Comma separated values, 91
- CSV, 91
- DTD, 93
- gettext, 78
- go-i18n, 88
- gotext, 88
- GWT properties, 82
- i18next, 87
- INI translations, 82, 83
- Java properties, 81
- Joomla translations, 83
- JSON, 86
- mi18n lang, 82
- PHP strings, 85
- PO, 78
- Qt, 83
- RC, 93
- ResourceDictionary, 90
- RESX, 90
- Ruby YAML, 92
- Ruby YAML Ain't Markup Language, 92
- string resources, 84
- TS, 83
- WPF, 90
- XLIFF, 79
- XML, 93
- YAML, 92
- YAML Ain't Markup Language, 92

## G

- get () (*metodë wlc.Weblate*), 159
- get\_add\_form () (*metodë klase weblate.addons.base.BaseAddon*), 429
- GET\_HELP\_URL
  - setting, 351
- get\_settings\_form () (*metodë weblate.addons.base.BaseAddon*), 429
- gettext
  - file format, 78
- GITEA\_CREDENTIALS
  - setting, 351
- GITHUB\_CREDENTIALS
  - setting, 351
- GITLAB\_CREDENTIALS
  - setting, 351
- go-i18n
  - file format, 88
- GOOGLE\_ANALYTICS\_ID
  - setting, 352
- gotext
  - file format, 88
- GWT properties

file format, 82

## H

- HIDE\_REPO\_CREDENTIALS
  - setting, 352
- HIDE\_VERSION
  - setting, 352

## I

- i18next
  - file format, 87
- import\_demo
  - weblate admin command, 387
- import\_json
  - weblate admin command, 387
- import\_memory
  - weblate admin command, 388
- import\_project
  - weblate admin command, 388
- importuserdata
  - weblate admin command, 390
- importusers
  - weblate admin command, 390
- INI translations
  - file format, 82, 83
- install\_addon
  - weblate admin command, 391
- INTERLEDGER\_PAYMENT\_POINTERS
  - setting, 353
- iOS
  - translation, 85
- IP\_BEHIND\_REVERSE\_PROXY
  - setting, 353
- IP\_PROXY\_HEADER
  - setting, 353
- IP\_PROXY\_OFFSET
  - setting, 353

## J

- Java properties
  - file format, 81
- Joomla translations
  - file format, 83
- JSON
  - file format, 86

## L

- LEGAL\_TOS\_DATE
  - setting, 354
- LEGAL\_URL
  - setting, 354
- LICENSE\_EXTRA
  - setting, 354
- LICENSE\_FILTER
  - setting, 355
- LICENSE\_REQUIRED
  - setting, 355
- LIMIT\_TRANSLATION\_LENGTH\_BY\_SOURCE\_LENGTH

setting, 355			
list_languages			
weblate admin command, 391			
list_translators			
weblate admin command, 391			
list_versions			
weblate admin command, 392			
list-components			
Mundësi për rresht urdhrash wlc, 155			
list-languages			
Mundësi për rresht urdhrash wlc, 155			
list-projects			
Mundësi për rresht urdhrash wlc, 155			
list-translations			
Mundësi për rresht urdhrash wlc, 155			
load() (metodë wlc.config.WeblateConfig), 160			
loadpo			
weblate admin command, 392			
LOCALIZE_CDN_PATH			
setting, 355			
LOCALIZE_CDN_URL			
setting, 355			
lock			
Mundësi për rresht urdhrash wlc, 156			
lock_translation			
weblate admin command, 392			
lock-status			
Mundësi për rresht urdhrash wlc, 156			
LOGIN_REQUIRED_URLS			
setting, 356			
LOGIN_REQUIRED_URLS_EXCEPTIONS			
setting, 356			
ls			
Mundësi për rresht urdhrash wlc, 155			
<b>M</b>			
main() (te moduli wlc.main), 160			
MATOMO_SITE_ID			
setting, 356			
MATOMO_URL			
setting, 357			
mi18n lang			
file format, 82			
modul			
wlc, 159			
wlc.config, 160			
wlc.main, 160			
monolingual			
translation, 76			
move_language			
weblate admin command, 392			
Mundësi për rresht urdhrash			
add_suggestions			
--author, 384			
Mundësi për rresht urdhrash			
auto_translate			
--add, 384			
--inconsistent, 384			
--mode, 385			
--mt, 384			
--overwrite, 384			
--source, 384			
--threshold, 385			
--user, 384			
Mundësi për rresht urdhrash			
commit_pending			
--age, 385			
Mundësi për rresht urdhrash			
createadmin			
--email, 386			
--name, 386			
--no-password, 386			
--password, 386			
--update, 386			
--username, 386			
Mundësi për rresht urdhrash			
import_json			
--ignore, 387			
--main-component, 387			
--project, 387			
--update, 387			
Mundësi për rresht urdhrash			
import_memory			
--language-map, 388			
Mundësi për rresht urdhrash			
import_project			
--base-file-template, 389			
--file-format, 389			
--language-regex, 389			
--license, 389			
--license-url, 389			
--main-component, 389			
--name-template, 389			
--new-base-template, 389			
--vcs, 389			
Mundësi për rresht urdhrash			
importusers			
--check, 390			
Mundësi për rresht urdhrash			
install_addon			
--addon, 391			
--configuration, 391			
--update, 391			
Mundësi për rresht urdhrash			
list_translators			
--language-code, 391			
Mundësi për rresht urdhrash loadpo			
--force, 392			
--lang, 392			
Mundësi për rresht urdhrash pushgit			
--force-commit, 393			
Mundësi për rresht urdhrash			
setupgroups			
--no-privs-update, 393			
--no-projects-update, 393			
Mundësi për rresht urdhrash setuplang			

--no-update, 394  
 Mundësi për rresht urdhrash wlc  
 --author-email, 157  
 --author-name, 157  
 --config, 155  
 --config-section, 155  
 --convert, 156  
 --format, 155  
 --fuzzy, 157  
 --input, 156  
 --key, 155  
 --method, 157  
 --output, 156  
 --overwrite, 156  
 --url, 155  
 changes, 156  
 cleanup, 156  
 commit, 155  
 download, 156  
 list-components, 155  
 list-languages, 155  
 list-projects, 155  
 list-translations, 155  
 lock, 156  
 lock-status, 156  
 ls, 155  
 pull, 156  
 push, 156  
 repo, 156  
 reset, 156  
 show, 155  
 stats, 156  
 unlock, 156  
 upload, 156  
 version, 155

## N

ndryshore mjedisi  
 CELERY\_BACKUP\_OPTIONS, 166, 184  
 CELERY\_BEAT\_OPTIONS, 166, 184  
 CELERY\_MAIN\_OPTIONS, 166, 184  
 CELERY\_MEMORY\_OPTIONS, 166, 184  
 CELERY\_NOTIFY\_OPTIONS, 166, 184  
 CELERY\_TRANSLATE\_OPTIONS, 166, 184  
 CLIENT\_MAX\_BODY\_SIZE, 173  
 POSTGRES\_ALTER\_ROLE, 179  
 POSTGRES\_CONN\_MAX\_AGE, 179  
 POSTGRES\_DATABASE, 179  
 POSTGRES\_DISABLE\_SERVER\_SIDE\_CURSORS, 179  
 POSTGRES\_HOST, 179  
 POSTGRES\_PASSWORD, 178  
 POSTGRES\_PASSWORD\_FILE, 178  
 POSTGRES\_PORT, 179  
 POSTGRES\_SSL\_MODE, 179  
 POSTGRES\_USER, 179  
 REDIS\_DB, 180  
 REDIS\_HOST, 180

REDIS\_PASSWORD, 180  
 REDIS\_PASSWORD\_FILE, 180  
 REDIS\_PORT, 180  
 REDIS\_TLS, 180  
 REDIS\_VERIFY\_SSL, 180  
 ROLLBAR\_ENVIRONMENT, 182  
 ROLLBAR\_KEY, 182  
 SENTRY\_DSN, 182  
 SENTRY\_ENVIRONMENT, 182  
 SOCIAL\_AUTH\_SLACK\_SECRET, 178  
 WEB\_WORKERS, 166, 184  
 WEBLATE\_ADD\_ADDONS, 183  
 WEBLATE\_ADD\_APPS, 183  
 WEBLATE\_ADD\_AUTOFIX, 183  
 WEBLATE\_ADD\_CHECK, 183  
 WEBLATE\_ADD\_LOGIN\_REQUIRED\_URLS\_EXCEPTIONS, 170  
 WEBLATE\_ADMIN\_EMAIL, 166--168  
 WEBLATE\_ADMIN\_NAME, 166--168  
 WEBLATE\_ADMIN\_PASSWORD, 162, 166--168  
 WEBLATE\_ADMIN\_PASSWORD\_FILE, 168  
 WEBLATE\_AKISMET\_API\_KEY, 171, 401  
 WEBLATE\_ALLOWED\_HOSTS, 168, 211, 215, 363  
 WEBLATE\_API\_RATELIMIT\_ANON, 108, 172  
 WEBLATE\_API\_RATELIMIT\_USER, 108, 172  
 WEBLATE\_AUTH\_LDAP\_BIND\_DN, 174  
 WEBLATE\_AUTH\_LDAP\_BIND\_PASSWORD, 174  
 WEBLATE\_AUTH\_LDAP\_BIND\_PASSWORD\_FILE, 174  
 WEBLATE\_AUTH\_LDAP\_CONNECTION\_OPTION\_REFERRALS, 174  
 WEBLATE\_AUTH\_LDAP\_SERVER\_URI, 174  
 WEBLATE\_AUTH\_LDAP\_USER\_ATTR\_MAP, 174  
 WEBLATE\_AUTH\_LDAP\_USER\_DN\_TEMPLATE, 174  
 WEBLATE\_AUTH\_LDAP\_USER\_SEARCH, 174  
 WEBLATE\_AUTH\_LDAP\_USER\_SEARCH\_FILTER, 174  
 WEBLATE\_AUTH\_LDAP\_USER\_SEARCH\_UNION, 174  
 WEBLATE\_AUTH\_LDAP\_USER\_SEARCH\_UNION\_DELIMITER, 174  
 WEBLATE\_AUTO\_UPDATE, 182  
 WEBLATE\_AVATAR\_URL\_PREFIX, 173  
 WEBLATE\_BASIC\_LANGUAGES, 172  
 WEBLATE\_BITBUCKETSERVER\_HOST, 171  
 WEBLATE\_BITBUCKETSERVER\_TOKEN, 171  
 WEBLATE\_BITBUCKETSERVER\_USERNAME, 171  
 WEBLATE\_BORG\_EXTRA\_ARGS, 173  
 WEBLATE\_CONTACT\_FORM, 168  
 WEBLATE\_CORS\_ALLOWED\_ORIGINS, 173  
 WEBLATE\_CSP\_CONNECT\_SRC, 172  
 WEBLATE\_CSP\_FONT\_SRC, 172  
 WEBLATE\_CSP\_IMG\_SRC, 172

WEBLATE\_CSP\_SCRIPT\_SRC, 172  
 WEBLATE\_CSP\_STYLE\_SRC, 172  
 WEBLATE\_DATABASE\_BACKUP, 180  
 WEBLATE\_DEBUG, 167, 235  
 WEBLATE\_DEFAULT\_ACCESS\_CONTROL, 171  
 WEBLATE\_DEFAULT\_AUTO\_WATCH, 172  
 WEBLATE\_DEFAULT\_COMMITER\_EMAIL, 171  
 WEBLATE\_DEFAULT\_COMMITER\_NAME, 171  
 WEBLATE\_DEFAULT\_FROM\_EMAIL, 168  
 WEBLATE\_DEFAULT\_PULL\_MESSAGE, 171  
 WEBLATE\_DEFAULT\_RESTRICTED\_COMPONENT, 171  
 WEBLATE\_DEFAULT\_SHARED\_TM, 171  
 WEBLATE\_DEFAULT\_TRANSLATION\_PROPAGATION, 171  
 WEBLATE\_EMAIL\_BACKEND, 181  
 WEBLATE\_EMAIL\_HOST, 181  
 WEBLATE\_EMAIL\_HOST\_PASSWORD, 181  
 WEBLATE\_EMAIL\_HOST\_PASSWORD\_FILE, 181  
 WEBLATE\_EMAIL\_HOST\_USER, 181  
 WEBLATE\_EMAIL\_PORT, 181  
 WEBLATE\_EMAIL\_USE\_SSL, 181  
 WEBLATE\_EMAIL\_USE\_TLS, 181  
 WEBLATE\_ENABLE\_AVATARS, 173  
 WEBLATE\_ENABLE\_HOOKS, 173  
 WEBLATE\_ENABLE\_HTTPS, 169, 245  
 WEBLATE\_ENABLE\_SHARING, 173  
 WEBLATE\_EXTRA\_HTML\_HEAD, 173  
 WEBLATE\_GET\_HELP\_URL, 182  
 WEBLATE\_GITEA\_HOST, 171  
 WEBLATE\_GITEA\_TOKEN, 170  
 WEBLATE\_GITEA\_USERNAME, 170  
 WEBLATE\_GITHUB\_HOST, 170, 234  
 WEBLATE\_GITHUB\_TOKEN, 170  
 WEBLATE\_GITHUB\_USERNAME, 170  
 WEBLATE\_GITLAB\_HOST, 170  
 WEBLATE\_GITLAB\_TOKEN, 170  
 WEBLATE\_GITLAB\_USERNAME, 170  
 WEBLATE\_GOOGLE\_ANALYTICS\_ID, 170  
 WEBLATE\_GPG\_IDENTITY, 171  
 WEBLATE\_HIDE\_VERSION, 172  
 WEBLATE\_INTERLEDGER\_PAYMENT\_POINTERS, 169  
 WEBLATE\_IP\_PROXY\_HEADER, 169  
 WEBLATE\_LEGAL\_URL, 182  
 WEBLATE\_LICENSE\_FILTER, 172  
 WEBLATE\_LICENSE\_REQUIRED, 172  
 WEBLATE\_LIMIT\_TRANSLATION\_LENGTH\_BY\_SOURCE, 173  
 WEBLATE\_LOCALIZE\_CDN\_PATH, 183  
 WEBLATE\_LOCALIZE\_CDN\_URL, 183  
 WEBLATE\_LOGIN\_REQUIRED\_URLS\_EXCEPTIONS, 170  
 WEBLATE\_LOGLEVEL, 167  
 WEBLATE\_LOGLEVEL\_DATABASE, 167  
 WEBLATE\_NO\_EMAIL\_AUTH, 178  
 WEBLATE\_PAGURE\_HOST, 171  
 WEBLATE\_PAGURE\_TOKEN, 171  
 WEBLATE\_PAGURE\_USERNAME, 171  
 WEBLATE\_PRIVACY\_URL, 182  
 WEBLATE\_PRIVATE\_COMMIT\_EMAIL\_OPT\_IN, 173  
 WEBLATE\_PRIVATE\_COMMIT\_EMAIL\_TEMPLATE, 173  
 WEBLATE\_RATELIMIT\_ATTEMPTS, 172, 403  
 WEBLATE\_RATELIMIT\_LOCKOUT, 172  
 WEBLATE\_RATELIMIT\_WINDOW, 172  
 WEBLATE\_REGISTRATION\_ALLOW\_BACKENDS, 168  
 WEBLATE\_REGISTRATION\_OPEN, 168  
 WEBLATE\_REGISTRATION\_REBIND, 168  
 WEBLATE\_REMOVE\_ADDONS, 183  
 WEBLATE\_REMOVE\_APPS, 183  
 WEBLATE\_REMOVE\_AUTOFIX, 183  
 WEBLATE\_REMOVE\_CHECK, 183  
 WEBLATE\_REMOVE\_LOGIN\_REQUIRED\_URLS\_EXCEPTIONS, 170  
 WEBLATE\_REQUIRE\_LOGIN, 170, 362  
 WEBLATE\_SAML\_IDP\_ENTITY\_ID, 178  
 WEBLATE\_SAML\_IDP\_IMAGE, 178  
 WEBLATE\_SAML\_IDP\_TITLE, 178  
 WEBLATE\_SAML\_IDP\_URL, 178  
 WEBLATE\_SAML\_IDP\_X509CERT, 178  
 WEBLATE\_SECURE\_PROXY\_SSL\_HEADER, 169, 170  
 WEBLATE\_SERVER\_EMAIL, 168  
 WEBLATE\_SERVICE, 166, 184  
 WEBLATE\_SILENCED\_SYSTEM\_CHECKS, 172, 242  
 WEBLATE\_SIMPLIFY\_LANGUAGES, 171  
 WEBLATE\_SITE\_DOMAIN, 167, 213, 231, 363  
 WEBLATE\_SITE\_TITLE, 167  
 WEBLATE\_SOCIAL\_AUTH\_AZUREAD\_OAUTH2\_KEY, 177  
 WEBLATE\_SOCIAL\_AUTH\_AZUREAD\_OAUTH2\_SECRET, 177  
 WEBLATE\_SOCIAL\_AUTH\_AZUREAD\_TENANT\_OAUTH2\_KEY, 177  
 WEBLATE\_SOCIAL\_AUTH\_AZUREAD\_TENANT\_OAUTH2\_SECRET, 177  
 WEBLATE\_SOCIAL\_AUTH\_AZUREAD\_TENANT\_OAUTH2\_TENANT\_ID, 177  
 WEBLATE\_SOCIAL\_AUTH\_BITBUCKET\_KEY, 176  
 WEBLATE\_SOCIAL\_AUTH\_BITBUCKET\_OAUTH2\_KEY, 176  
 WEBLATE\_SOCIAL\_AUTH\_BITBUCKET\_OAUTH2\_SECRET, 176  
 WEBLATE\_SOCIAL\_AUTH\_BITBUCKET\_SECRET, 176  
 WEBLATE\_SOCIAL\_AUTH\_FACEBOOK\_KEY, 176  
 WEBLATE\_SOCIAL\_AUTH\_FACEBOOK\_SECRET, 176  
 WEBLATE\_SOCIAL\_AUTH\_FEDORA, 177

WEBLATE_SOCIAL_AUTH_GITEA_API_URL,	WEBLATE_SOCIAL_AUTH_SLACK_KEY, 178
176	WEBLATE_SOCIAL_AUTH_UBUNTU, 177
WEBLATE_SOCIAL_AUTH_GITEA_KEY, 176	WEBLATE_SSH_EXTRA_ARGS, 173
WEBLATE_SOCIAL_AUTH_GITEA_SECRET,	WEBLATE_STATUS_URL, 182
176	WEBLATE_TIME_ZONE, 169
WEBLATE_SOCIAL_AUTH_GITHUB_KEY, 175	WEBLATE_URL_PREFIX, 172
WEBLATE_SOCIAL_AUTH_GITHUB_ORG_KEY,	WEBLATE_WEBSITE_REQUIRED, 172
175	WEBLATE_WORKERS, 166, 184
WEBLATE_SOCIAL_AUTH_GITHUB_ORG_NAME,	WL_BRANCH, 338
175	WL_COMPONENT_NAME, 338
WEBLATE_SOCIAL_AUTH_GITHUB_ORG_SECRET,	WL_COMPONENT_SLUG, 338
175	WL_COMPONENT_URL, 339
WEBLATE_SOCIAL_AUTH_GITHUB_SECRET,	WL_ENGAGE_URL, 339
175	WL_FILE_FORMAT, 338
WEBLATE_SOCIAL_AUTH_GITHUB_TEAM_ID,	WL_FILEMASK, 338
175	WL_LANGUAGE, 338
WEBLATE_SOCIAL_AUTH_GITHUB_TEAM_KEY,	WL_NEW_BASE, 338
175	WL_PATH, 338
WEBLATE_SOCIAL_AUTH_GITHUB_TEAM_SECRET,	WL_PREVIOUS_HEAD, 338
175	WL_PROJECT_NAME, 338
WEBLATE_SOCIAL_AUTH_GITLAB_API_URL,	WL_PROJECT_SLUG, 338
176	WL_REPO, 338
WEBLATE_SOCIAL_AUTH_GITLAB_KEY, 176	WL_TEMPLATE, 338
WEBLATE_SOCIAL_AUTH_GITLAB_SECRET,	WL_VCS, 338
176	NEARBY_MESSAGES
WEBLATE_SOCIAL_AUTH_GOOGLE_OAUTH2_KEY,	setting, 357
176	
WEBLATE_SOCIAL_AUTH_GOOGLE_OAUTH2_SECRET,	<b>P</b>
176	PAGURE_CREDENTIALS
WEBLATE_SOCIAL_AUTH_GOOGLE_OAUTH2_WHITE_LISTED_DOMAINS,	setting, 357
176	PHP strings
WEBLATE_SOCIAL_AUTH_GOOGLE_OAUTH2_WHITE_LISTED_EMAILS,	FILE_FORMAT, 85
176	PIWIK_SITE_ID
WEBLATE_SOCIAL_AUTH_KEYCLOAK_ACCESS_TOKEN_URL,	setting, 356
177	PIWIK_URL
WEBLATE_SOCIAL_AUTH_KEYCLOAK_ALGORITHM,	setting, 357
177	PO
WEBLATE_SOCIAL_AUTH_KEYCLOAK_AUTHORIZATION_URL,	FILE_FORMAT, 78
177	post () (metodë wlc. Weblate), 159
WEBLATE_SOCIAL_AUTH_KEYCLOAK_IMAGE,	post_add () (metodë
177	weblate.addons.base.BaseAddon), 429
WEBLATE_SOCIAL_AUTH_KEYCLOAK_KEY,	post_commit () (metodë
177	weblate.addons.base.BaseAddon), 429
WEBLATE_SOCIAL_AUTH_KEYCLOAK_PUBLIC_KEY,	post_push () (metodë
177	weblate.addons.base.BaseAddon), 429
WEBLATE_SOCIAL_AUTH_KEYCLOAK_SECRET,	post_update () (metodë
177	weblate.addons.base.BaseAddon), 429
WEBLATE_SOCIAL_AUTH_KEYCLOAK_TITLE,	pre_commit () (metodë
177	weblate.addons.base.BaseAddon), 430
WEBLATE_SOCIAL_AUTH_OIDC_KEY, 178	pre_push () (metodë
WEBLATE_SOCIAL_AUTH_OIDC_OIDC_ENDPOINT,	weblate.addons.base.BaseAddon), 430
178	pre_update () (metodë
WEBLATE_SOCIAL_AUTH_OIDC_SECRET,	weblate.addons.base.BaseAddon), 430
178	PRIVACY_URL
WEBLATE_SOCIAL_AUTH_OIDC_USERNAME_KEY,	setting, 358
178	PRIVATE_COMMIT_EMAIL_OPT_IN
WEBLATE_SOCIAL_AUTH_OPENINFRA, 177	setting, 358
WEBLATE_SOCIAL_AUTH_OPENSUSE, 177	PRIVATE_COMMIT_EMAIL_TEMPLATE

setting, 358  
PROJECT\_BACKUP\_KEEP\_COUNT  
  setting, 358  
PROJECT\_BACKUP\_KEEP\_DAYS  
  setting, 358  
PROJECT\_NAME\_RESTRICT\_RE  
  setting, 359  
PROJECT\_WEB\_RESTRICT\_HOST  
  setting, 359  
PROJECT\_WEB\_RESTRICT\_NUMERIC  
  setting, 359  
PROJECT\_WEB\_RESTRICT\_RE  
  setting, 359  
pull  
  Mundësi për rresht urdhrash wlc, 156  
push  
  Mundësi për rresht urdhrash wlc, 156  
pushgit  
  weblate admin command, 393  
Python, 158  
Python Enhancement Proposals  
  PEP 484, 425, 440

## Q

Qt  
  file format, 83

## R

RATELIMIT\_ATTEMPTS  
  setting, 359  
RATELIMIT\_LOCKOUT  
  setting, 360  
RATELIMIT\_WINDOW  
  setting, 360  
RC  
  file format, 93  
REDIS\_PASSWORD, 180  
register\_command() (*te moduli wlc.main*), 160  
REGISTRATION\_ALLOW\_BACKENDS  
  setting, 360  
REGISTRATION\_CAPTCHA  
  setting, 360  
REGISTRATION\_EMAIL\_MATCH  
  setting, 361  
REGISTRATION\_OPEN  
  setting, 361  
REGISTRATION\_REBIND  
  setting, 361  
repo  
  Mundësi për rresht urdhrash wlc, 156  
REPOSITORY\_ALERT\_THRESHOLD  
  setting, 361  
REQUIRE\_LOGIN  
  setting, 362  
reset  
  Mundësi për rresht urdhrash wlc, 156  
ResourceDictionary  
  file format, 90

REST, 105  
RESX  
  file format, 90  
RFC  
  RFC 5646, 75  
Ruby YAML  
  file format, 92  
Ruby YAML Ain't Markup Language  
  file format, 92

## S

save\_state() *(metodë weblate.addons.base.BaseAddon)*, 430  
SECRET\_KEY  
  setting, 211  
SENTRY\_DSN  
  setting, 362  
SERVER\_EMAIL  
  setting, 211  
SESSION\_COOKIE\_AGE\_AUTHENTICATED  
  setting, 362  
SESSION\_ENGINE  
  setting, 211  
setting  
  ADMINS, 210  
  AKISMET\_API\_KEY, 341  
  ALLOWED\_HOSTS, 210  
  ANONYMOUS\_USER\_NAME, 341  
  AUDITLOG\_EXPIRY, 342  
  AUTH\_LOCK\_ATTEMPTS, 342  
  AUTH\_TOKEN\_VALID, 343  
  AUTO\_UPDATE, 342  
  AUTOFIX\_LIST, 343  
  AVATAR\_URL\_PREFIX, 342  
  BACKGROUND\_TASKS, 344  
  BASIC\_LANGUAGES, 344  
  BITBUCKETSERVER\_CREDENTIALS, 352  
  BORG\_EXTRA\_ARGS, 344  
  CACHE\_DIR, 345  
  CHECK\_LIST, 345  
  COMMENT\_CLEANUP\_DAYS, 346  
  COMMIT\_PENDING\_HOURS, 346  
  CONTACT\_FORM, 346  
  CSP\_CONNECT\_SRC, 345  
  CSP\_FONT\_SRC, 345  
  CSP\_IMG\_SRC, 345  
  CSP\_SCRIPT\_SRC, 345  
  CSP\_STYLE\_SRC, 345  
  DATA\_DIR, 346  
  DATABASE\_BACKUP, 347  
  DATABASES, 211  
  DEBUG, 211  
  DEFAULT\_ACCESS\_CONTROL, 347  
  DEFAULT\_ADD\_MESSAGE, 348  
  DEFAULT\_ADDON\_MESSAGE, 348  
  DEFAULT\_ADDONS, 348  
  DEFAULT\_AUTO\_WATCH, 348  
  DEFAULT\_COMMIT\_MESSAGE, 348

- DEFAULT\_COMMITER\_EMAIL, 349
- DEFAULT\_COMMITER\_NAME, 349
- DEFAULT\_DELETE\_MESSAGE, 348
- DEFAULT\_FROM\_EMAIL, 211
- DEFAULT\_LANGUAGE, 349
- DEFAULT\_MERGE\_MESSAGE, 348
- DEFAULT\_MERGE\_STYLE, 349
- DEFAULT\_PAGE\_LIMIT, 357
- DEFAULT\_PULL\_MESSAGE, 350
- DEFAULT\_RESTRICTED\_COMPONENT, 348
- DEFAULT\_SHARED\_TM, 349
- DEFAULT\_TRANSLATION\_PROPAGATION, 349
- ENABLE\_AVATARS, 350
- ENABLE\_HOOKS, 350
- ENABLE\_HTTPS, 350
- ENABLE\_SHARING, 350
- EXTRA\_HTML\_HEAD, 350
- GET\_HELP\_URL, 351
- GITEA\_CREDENTIALS, 351
- GITHUB\_CREDENTIALS, 351
- GITLAB\_CREDENTIALS, 351
- GOOGLE\_ANALYTICS\_ID, 352
- HIDE\_REPO\_CREDENTIALS, 352
- HIDE\_VERSION, 352
- INTERLEDGER\_PAYMENT\_POINTERS, 353
- IP\_BEHIND\_REVERSE\_PROXY, 353
- IP\_PROXY\_HEADER, 353
- IP\_PROXY\_OFFSET, 353
- LEGAL\_TOS\_DATE, 354
- LEGAL\_URL, 354
- LICENSE\_EXTRA, 354
- LICENSE\_FILTER, 355
- LICENSE\_REQUIRED, 355
- LIMIT\_TRANSLATION\_LENGTH\_BY\_SOURCE\_LANGUAGE, 355
- LOCALIZE\_CDN\_PATH, 355
- LOCALIZE\_CDN\_URL, 355
- LOGIN\_REQUIRED\_URLS, 356
- LOGIN\_REQUIRED\_URLS\_EXCEPTIONS, 356
- MATOMO\_SITE\_ID, 356
- MATOMO\_URL, 357
- NEARBY\_MESSAGES, 357
- PAGURE\_CREDENTIALS, 357
- PIWIK\_SITE\_ID, 356
- PIWIK\_URL, 357
- PRIVACY\_URL, 358
- PRIVATE\_COMMIT\_EMAIL\_OPT\_IN, 358
- PRIVATE\_COMMIT\_EMAIL\_TEMPLATE, 358
- PROJECT\_BACKUP\_KEEP\_COUNT, 358
- PROJECT\_BACKUP\_KEEP\_DAYS, 358
- PROJECT\_NAME\_RESTRICT\_RE, 359
- PROJECT\_WEB\_RESTRICT\_HOST, 359
- PROJECT\_WEB\_RESTRICT\_NUMERIC, 359
- PROJECT\_WEB\_RESTRICT\_RE, 359
- RATELIMIT\_ATTEMPTS, 359
- RATELIMIT\_LOCKOUT, 360
- RATELIMIT\_WINDOW, 360
- REGISTRATION\_ALLOW\_BACKENDS, 360
- REGISTRATION\_CAPTCHA, 360
- REGISTRATION\_EMAIL\_MATCH, 361
- REGISTRATION\_OPEN, 361
- REGISTRATION\_REBIND, 361
- REPOSITORY\_ALERT\_THRESHOLD, 361
- REQUIRE\_LOGIN, 362
- SECRET\_KEY, 211
- SENTRY\_DSN, 362
- SERVER\_EMAIL, 211
- SESSION\_COOKIE\_AGE\_AUTHENTICATED, 362
- SESSION\_ENGINE, 211
- SIMPLIFY\_LANGUAGES, 362
- SINGLE\_PROJECT, 363
- SITE\_DOMAIN, 362
- SITE\_TITLE, 363
- SPECIAL\_CHARS, 363
- SSH\_EXTRA\_ARGS, 363
- STATUS\_URL, 364
- SUGGESTION\_CLEANUP\_DAYS, 364
- UPDATE\_LANGUAGES, 364
- URL\_PREFIX, 364
- VCS\_API\_DELAY, 365
- VCS\_BACKENDS, 365
- VCS\_CLONE\_DEPTH, 365
- WEBLATE\_ADDONS, 365
- WEBLATE\_EXPORTERS, 366
- WEBLATE\_FORMATS, 366
- WEBLATE\_GPG\_IDENTITY, 367
- WEBLATE\_MACHINERY, 367
- WEBSITE\_REQUIRED, 367
- setupgroups
  - weblate admin command, 393
- setuplang
  - weblate admin command, 394
- show
  - Mundësi për rresht urdhrash wlc, 155
- SIMPLIFY\_LANGUAGES
  - setting, 362
- SINGLE\_PROJECT
  - setting, 363
- SITE\_DOMAIN
  - setting, 362
- SITE\_TITLE
  - setting, 363
- SPECIAL\_CHARS
  - setting, 363
- SSH\_EXTRA\_ARGS
  - setting, 363
- stats
  - Mundësi për rresht urdhrash wlc, 156
- STATUS\_URL
  - setting, 364
- store\_post\_load() (metodë)
  - weblate.addons.base.BaseAddon), 430
- string resources
  - file format, 84



SUGGESTION\_CLEANUP\_DAYS  
setting, 364

## T

translation  
bilingual, 76  
iOS, 85  
monolingual, 76

TS  
file format, 83

## U

unit\_pre\_create() (metodë  
weblate.addons.base.BaseAddon), 430

unlock  
Mundësi për rresht urdhrash wlc, 156

unlock\_translation  
weblate admin command, 393

UPDATE\_LANGUAGES  
setting, 364

updatechecks  
weblate admin command, 394

updategit  
weblate admin command, 394

upload  
Mundësi për rresht urdhrash wlc, 156

URL\_PREFIX  
setting, 364

## V

VCS\_API\_DELAY  
setting, 365

VCS\_BACKENDS  
setting, 365

VCS\_CLONE\_DEPTH  
setting, 365

version  
Mundësi për rresht urdhrash wlc, 155

## W

WEB\_WORKERS, 166, 184

Weblate (klasë te wlc), 159

weblate admin command  
add\_suggestions, 384  
auto\_translate, 384  
celery\_queues, 385  
checkgit, 385  
cleanup\_ssh\_keys, 386  
cleanuptrans, 386  
commit\_pending, 385  
commitgit, 385  
createadmin, 386  
dump\_memory, 387  
dumpuserdata, 387  
import\_demo, 387  
import\_json, 387  
import\_memory, 388  
import\_project, 388

importuserdata, 390

importusers, 390

install\_addon, 391

list\_languages, 391

list\_translators, 391

list\_versions, 392

loadpo, 392

lock\_translation, 392

move\_language, 392

pushgit, 393

setupgroups, 393

setuplang, 394

unlock\_translation, 393

updatechecks, 394

updategit, 394

WEBLATE\_ADDONS

setting, 365

WEBLATE\_ADMIN\_EMAIL, 166--168

WEBLATE\_ADMIN\_NAME, 166--168

WEBLATE\_ADMIN\_PASSWORD, 162, 166--168

WEBLATE\_ADMIN\_PASSWORD\_FILE, 168

WEBLATE\_AKISMET\_API\_KEY, 401

WEBLATE\_ALLOWED\_HOSTS, 211, 215, 363

WEBLATE\_API\_RATELIMIT\_ANON, 108

WEBLATE\_API\_RATELIMIT\_USER, 108

WEBLATE\_AUTH\_LDAP\_BIND\_PASSWORD, 174

WEBLATE\_DEBUG, 235

WEBLATE\_EMAIL\_HOST\_PASSWORD, 181

WEBLATE\_EMAIL\_PORT, 181

WEBLATE\_EMAIL\_USE\_SSL, 181

WEBLATE\_EMAIL\_USE\_TLS, 181

WEBLATE\_ENABLE\_HTTPS, 245

WEBLATE\_EXPORTERS

setting, 366

WEBLATE\_FORMATS

setting, 366

WEBLATE\_GITHUB\_HOST, 234

WEBLATE\_GPG\_IDENTITY

setting, 367

WEBLATE\_LOCALIZE\_CDN\_PATH, 183

WEBLATE\_MACHINERY

setting, 367

WEBLATE\_RATELIMIT\_ATTEMPTS, 403

WEBLATE\_REQUIRE\_LOGIN, 362

WEBLATE\_SECURE\_PROXY\_SSL\_HEADER, 169

WEBLATE\_SERVICE, 166

WEBLATE\_SILENCED\_SYSTEM\_CHECKS, 242

WEBLATE\_SITE\_DOMAIN, 213, 231, 363

WEBLATE\_WORKERS, 166, 184

WeblateConfig (klasë te wlc.config), 160

WeblateException, 159

WEBSITE\_REQUIRED

setting, 367

wlc, 153

modul, 159

wlc.config

modul, 160

wlc.main



modul, [160](#)

WPF

file format, [90](#)

## X

XLIFF

file format, [79](#)

XML

file format, [93](#)

## Y

YAML

file format, [92](#)

YAML Ain't Markup Language

file format, [92](#)